

Taxing Wages - Canada

Tax on labour income

The tax wedge is a measure of the tax on labour income, which includes the tax paid by both the employee and the employer.

 TAX WEDGE ON LABOUR INCOME

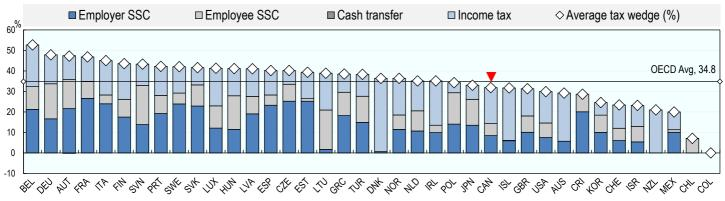
 ((Personal income tax + employee and employer social security contributions (SSCs)) – Family Benefits)

 (Total labour costs (gross wages + employer SSCs))

Single worker

The tax wedge for the average single worker in Canada remained unchanged at 31.9% in 2022 and 2023. The OECD average tax wedge in 2023 was 34.8% (2022, 34.7%). In 2023, Canada had the 26th lowest tax wedge among the 38 OECD member countries, compared with 27th in 2022.

» In Canada, income tax and employer social security contributions combine to account for 82% of the total tax wedge, compared with 77% of the total OECD average tax wedge.

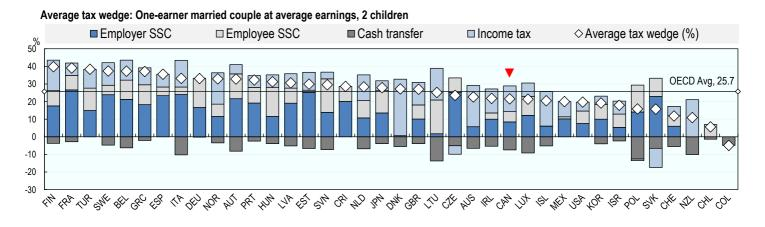


One-earner married couple with two children

Average tax wedge: average single worker, no children

The tax wedge for a worker with children may be lower than for a worker on the same income without children, since most OECD countries provide benefits to families with children through cash transfers and preferential tax provisions.

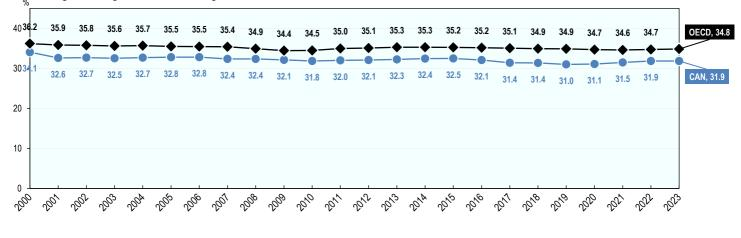
- » Canada had the 26th lowest tax wedge in the OECD for an average married worker with two children at 21.5% in 2023, which compares with the OECD average of 25.7%. The country occupied the same position in 2022.
- » Child related benefits and tax provisions tend to reduce the tax wedge for workers with children compared with the average single worker. In Canada in 2023, this reduction (10.4 percentage points) was greater than the OECD average (9.1 percentage points).





Tax wedge trends between 2000 and 2023

- In Canada, the tax wedge for the average single worker decreased by 2.2 percentage points from 34.1% to 31.9% between 2000 » and 2023. During the same period, the average tax wedge across the OECD decreased by 1.4 percentage points from 36.2% to 34.8%.
- Between 2009 and 2023, the tax wedge for the average single worker decreased by 0.2 percentage points in Canada. During this same period, the tax wedge for the average single worker across the OECD increased slowly to 35.3% in 2013 and 2014 before decreasing back to 34.8% in 2023.



Average tax wedge over time for a single worker

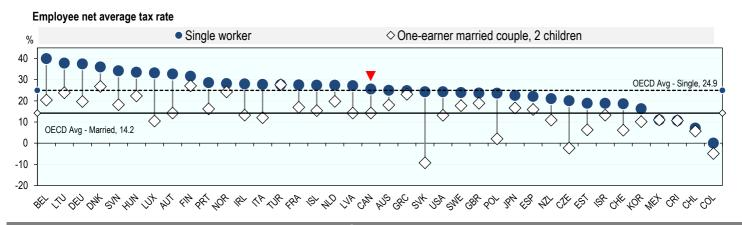
Employee tax on labour income

The employee net average tax rate is a measure of the net tax on labour income paid directly by the employee.



In Canada, the average single worker faced a net average tax rate of 25.6% in 2023, compared with the OECD average of 24.9%. In other words, in Canada the take-home pay of an average single worker, after tax and benefits, was 74.4% of their gross wage, compared with the OECD average of 75.1%.

Taking into account child related benefits and tax provisions, the employee net average tax rate for an average married worker with two children in Canada was 14.3% in 2023, which is the 20th highest in the OECD, and compares with 14.2% for the OECD average. This means that an average married worker with two children in Canada had a take-home pay, after tax and family benefits, of 85.7% of their gross wage, compared to 85.8% for the OECD average.



Kurt Van Dender

Centre for Tax Policy and Administration Acting Head, Tax Policy and Statistics Divisi Kurt.VanDender@oecd.org

Contacts

Alexander Pick Centre for Tax Policy and Administration Acting Head, Tax Data & Statistical Analysis Unit Alexander.Pick@oecd.org Edoardo Magalini Centre for Tax Policy and Administration Statistician/Junior Analyst Edoardo.Magalini@oecd.org