
United Arab Emirates



Cases started before 1 January 2018	2021 Start inventory	Cases started	Cases closed	2021 End inventory
Transfer pricing cases	0	0	0	0
Other cases	0	0	0	0

Cases started as from 1 January 2018	2021 Start inventory	Cases started	Cases closed	2021 End inventory
Transfer pricing cases	1	0	1	0
Other cases	0	0	0	0

Average time needed to close MAP cases

Cases started before 1 January 2018	Average time
Transfer pricing cases	n.a.
Other cases	n.a.

Note: the average time taken to close MAP cases that started before 1 January 2016 was computed by applying the following rules: (i) start date: the date when the MAP request was received; and

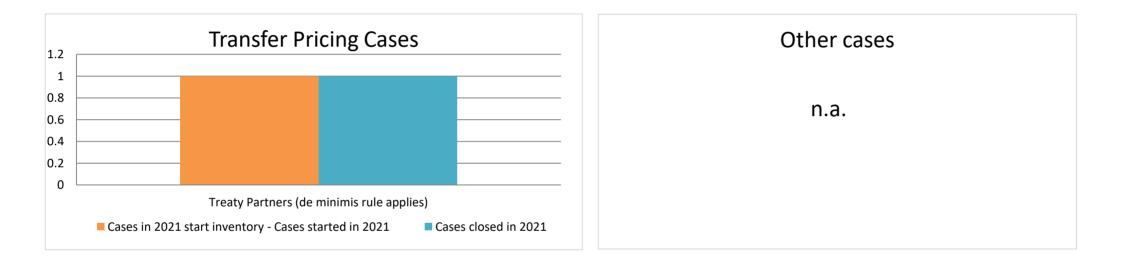
(ii) end date: either the date of the closing letter sent to the taxpayer or the date of final closure of the case if no agreement was reached.

Cases started as from 1 January 2018	Start to End	Receipt to Start	Start to Milestone 1	Milestone 1 to End	
Transfer pricing cases	25.38	1.15	n.a.	n.a.	
Other cases	n.a.	n.a.	n.a.	n.a.	

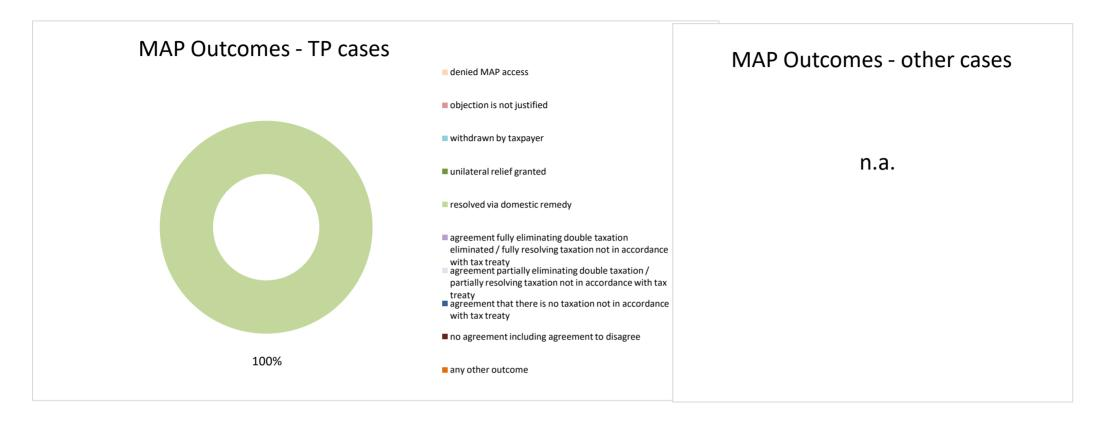
Note: the average times to close MAP cases that started as from 1 January 2018 were computed according to the MAP statistics reporting framework available at http://www.oecd.org/tax/dispute/mutual-agreement-procedure-statistics-reporting-framework.pdf

Overview of MAP partners (only for cases started as from 1 January 2018)

Note: the MAP cases started before 1 January 2018 and closed in 2021 are not shown in these graphs



The label "Treaty Partners (de minimis rule applies)" applies to treaty partners with which the number of cases in start inventory plus the number of cases started is less than 5. The relevant MAP statistics are aggregated under this category.



Cases closed by outcome	denied MAP access	objection is not justified	withdrawn by taxpayer	unilateral relief granted	resolved via domestic remedy	agreement fully eliminating double taxation eliminated / fully resolving taxation not in accordance with tax treaty	double taxation / partially resolving	agreement that there is no taxation not in accordance with tax treaty	no agreement including agreement to	any other outcome	Total
Transfer pricing cases (all)	0	0	0	0	1	0	0	0	0	0	1
Cases started before 1 January 2018	0	0	0	0	0	0	0	0	0	0	0
Cases started as from 1 January 2018	0	0	0	0	1	0	0	0	0	0	1
Other cases (all)	0	0	0	0	0	0	0	0	0	0	0
Cases started before 1 January 2018	0	0	0	0	0	0	0	0	0	0	0
Cases started as from 1 January 2018	0	0	0	0	0	0	0	0	0	0	0
All cases	0	0	0	0	1	0	0	0	0	0	1

				-	-	number o	of pre-2018 ca	ses closed during th	he reporting period by οι	itcome:				
	category of cases	no. of pre-2018 cases in MAP inventory on 1 January 2021	denied MAP access	objection is not justified	withdrawn by taxpayer	relief	resolved via	resolving taxation	agreement partially eliminating double taxation / partially resolving taxation not in accordance with tax treaty	agreement that there is no taxation not in accordance with tax treaty	no agreement including agreement to disagree	any other outcome	no. of pre- 2018 cases remaining in on MAP inventory on 31 December 2021	average time taken (in months) for closing pre- 2018 cases during the reporting period
	Column 1	Column 2	Column 3	Column 4	Column 5	Column 6	Column 7	Column 8	Column 9	Column 10	Column 11	Column 12	Column 13	Column 14
1	Attribution/ Allocation	0	0	0	0	0	0	0	0	0	0	0	0	n.a.
2	Others	0	0	0	0	0	0	0	0	0	0	0	0	n.a.
3	Total	0	0	0	0	0	0	0	0	0	0	0	0	n.a.

Annex B MAP Statistics Reporting for the 2021 Reporting Period (1 January 2021 to 31 December 2021) for Attribution/Allocation Cases

					Table 1	: Attribution /	Allocation M	MAP Cases						
					number of post-2017 cases closed during the reporting period by outcome:									
	Treaty Partner	no. of post- 2017 cases in MAP inventory on 1 January 2021	no. of post- 2017 cases started during the reporting period	denied MAP access	objection is not justified	withdrawn by taxpayer	unilateral relief granted	resolved via domestic remedy	fully resolving	agreement partially eliminating double taxation / partially resolving taxation not in accordance with tax treaty	ladreement that	including agreement to	any other	no. of post- 2017 cases remaining in MAP inventory on 31 December 2021
	Column 1	Column 2	Column 3	Column 4	Column 5	Column 6	Column 7	Column 8	Column 9	Column 10	Column 11	Column 12	Column 13	Column 14
low 1	Treaty Partners (de minimis rule applies)	1	0	0	0	0	0	1	0	0	0	0	0	0
	Total	1	0	0	0	0	0	1	0	0	0	0	0	0
	Notes:													

Annex B MAP Statistics Reporting for the 2021 Reporting Period (1 January 2021 to 31 December 2021) for other Cases

						Table 2: Of	her MAP Ca	ses						
							number of po	st-2017 case	es closed during the	e reporting period by a	outcome			
		no. of post- 2017 cases in MAP inventory on 1 January 2021	no. of post- 2017 cases started during the reporting period	denied MAP access	objection is not justified	withdrawn by taxpayer	unilateral relief granted	resolved via domestic remedy	fully resolving	agreement partially eliminating double taxation / partially resolving taxation not in accordance with tax treaty	ladreement that	no agreement including agreement to disagree	any other outcome	no. of post-2017 cases remaining in MAP inventory on 31 December 2021
	Column 1	Column 2	Column 3	Column 4	Column 5	Column 6	Column 7	Column 8	Column 9	Column 10	Column 11	Column 12	Column 13	Column 14
Row 1	Total	0	0	0	0	0	0	0	0	0	0	0	0	0
	Notes:													

	Table 1: Attribution / Allocation MAP Cases												
		average time taken (in months) for post-2017 cases from:											
	Treaty Partner	"Start" to "End"	Receipt of taxpayer's MAP request to "Start"	"Start" to Milestone 1	Milestone 1 to "End"								
	Column 1	Column 2	Column 3	Column 4	Column 5								
Row 1	Treaty Partners (de minimis rule applies)	25.38	1.15	n.a.	n.a.								
	Total	25.38	1.15	n.a.	n.a.								
	Notes:												

	Table 2: Other MAP Cases										
			average time taken (in mont	hs) for post-2017 cases from:							
	Treaty Partner	"Start" to "End"	Receipt of taxpayer's MAP request to "Start"	"Start" to Milestone 1	Milestone 1 to "End"						
	Column 1	Column 2	Column 3	Column 4	Column 5						
Row 1	Total	n.a.	n.a.	n.a.	n.a.						
	Notes:										

Annex B MAP Statistics Reporting for the 2021 Reporting Period (1 January 2021 to 31 December 2021) for all Cases

		Table 3: All MAP Cases											
			average time taken (in months) for post-2017 cases from:										
		"Start" to "End"	Receipt of taxpayer's MAP request to "Start"	"Start" to Milestone 1	Milestone 1 to "End"								
		Column 1	Column 2	Column 3	Column 4								
Row 1	Total Average Time	25.38	1.15	n.a.	n.a.								
	<u>Notes:</u>												