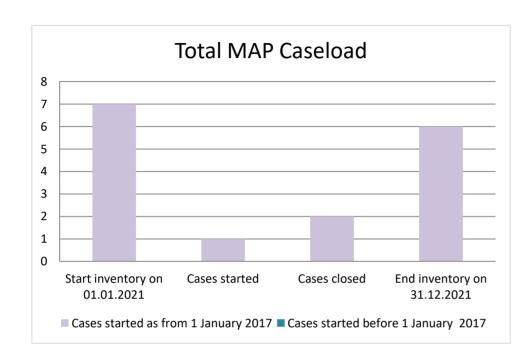
Qatar



Cases started before 1 January 2017	2021 Start inventory	Cases started	Cases closed	2021 End inventory
Transfer pricing cases	0	0	0	0
Other cases	0	0	0	0

Cases started as from 1 January 2017	2021 Start inventory	Cases started	Cases closed	2021 End inventory	
Transfer pricing cases	0	0	0	0	
Other cases	7	1	2	6	

Average time needed to close MAP cases

Cases started before 1 January 2017	Average time
Transfer pricing cases	n.a.
Other cases	n.a.

Note: the average time taken to close MAP cases that started before 1 January 2016 was computed by applying the following rules:

- (i) start date: the date when the MAP request was received; and $% \left(\mathbf{n}\right) =\left(\mathbf{n}\right)$
- (ii) end date: either the date of the closing letter sent to the taxpayer or the date of final closure of the case if no agreement was reached.

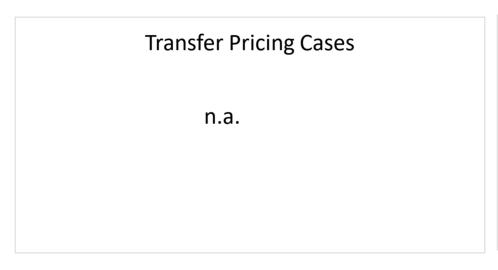
Cases started as from 1 January 2017	Start to End	Receipt to Start	Start to Milestone 1	Milestone 1 to End
Transfer pricing cases	n.a.	n.a.	n.a.	n.a.
Other cases	25.97	0.23	n.a.	n.a.

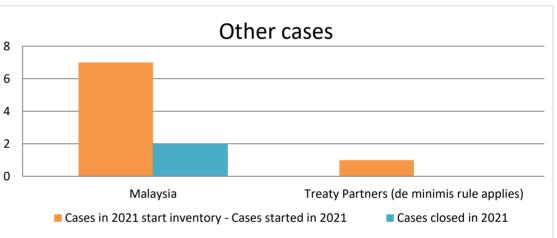
Note: the average times to close MAP cases that started as from 1 January 2017 were computed according to the MAP statistics reporting framework available at http://www.oecd.org/tax/dispute/mutual-agreement-procedure-statistics-reporting-framework.pdf

2021 MAP Statistics - Qatar.xlsx Page 1/9

Overview of MAP partners (only for cases started as from 1 January 2017)

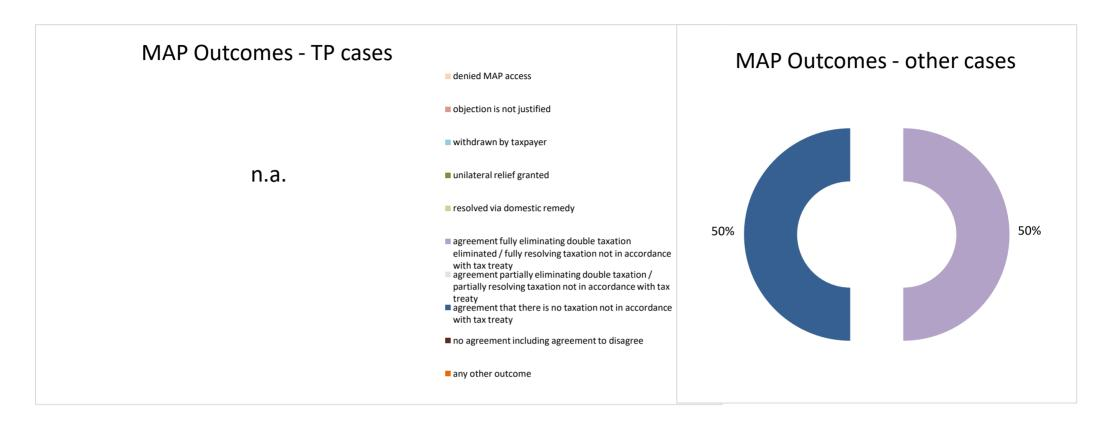
Note: the MAP cases started before 1 January 2017 and closed in 2021 are not shown in these graphs





The label "Treaty Partners (de minimis rule applies)" applies to treaty partners with which the number of cases in start inventory plus the number of cases started is less than 5. The relevant MAP statistics are aggregated under this category.

2021 MAP Statistics - Qatar.xlsx Page 2/9



Cases closed by outcome	denied MAP access	objection is not justified	withdrawn by taxpayer	unilateral relief granted	resolved via domestic remedy	agreement fully eliminating double taxation eliminated / fully resolving taxation not in accordance with tax treaty	eliminating double taxation / partially resolving	taxation not in accordance with tax treaty	no agreement including agreement to disagree	any other outcome	Total
Transfer pricing cases (all)	0	0	0	0	0	0	0	0	0	0	0
Cases started before 1 January 2017	0	0	0	0	0	0	0	0	0	0	0
Cases started as from 1 January 2017	0	0	0	0	0	0	0	0	0	0	0
Other cases (all)	0	0	0	0	0	1	0	1	0	0	2
Cases started before 1 January 2017	0	0	0	0	0	0	0	0	0	0	0
Cases started as from 1 January 2017	0	0	0	0	0	1	0	1	0	0	2
All cases	0	0	0	0	0	1	0	1	0	0	2

2021 MAP Statistics - Qatar.xlsx Page 3/9

					number of	pre-2017 case	es closed during the re	porting period by ou	tcome:				
category of cases	no. of pre-2017 cases in MAP inventory on 1 January 2021	denied MAP access	objection is not justified		roliof	resolved via domestic remedy	agreement fully eliminating double taxation / fully resolving taxation not in accordance with tax treaty	agreement partially eliminating double taxation / partially resolving taxation not in accordance with tax treaty	agreement that there is no taxation not in accordance with tax treaty	no agreement including agreement to disagree	any other outcome	no. of pre- 2017 cases remaining in on MAP inventory on 31 December 2021	average time taken (in months) for closing pre- 2017 cases during the reporting period
Column 1	Column 2	Column 3	Column 4	Column 5	Column 6	Column 7	Column 8	Column 9	Column 10	Column 11	Column 12	Column 13	Column 14
Attribution/ Allocation	0	0	0	0	0	0	0	0	0	0	0	0	n.a.
Others	0	0	0	0	0	0	0	0	0	0	0	0	n.a.
Total	0	0	0	0	0	0	0	0	0	0	0	0	n.a.
Notes:													
	Definition of a MAP case and counting of MAP cases The definitions used by the State of Qatar are the same as those already reported and available in the 2018 MAP statistics.												
Category of cas	ses	The definition	ons used by the	e State of Qata	ar are the sa	me as those re	eported in the 2018 MAF	statistics.					
Notes on the coaverage time	omputation of	The State of	of Qatar is usin	g the same de	finitions as tl	hose reported	in the 2018 MAP statisti	CS.					

Page 4/9

					Table 1: A	Attribution / A	llocation MA	AP Cases						
						r	number of pos	st-2016 case	s closed during the	reporting period by o	utcome:			
	Treaty Partner	no. of post- 2016 cases in MAP inventory on 1 January 2021	no. of post- 2016 cases started during the reporting period	denied MAP access	objection is not justified	withdrawn by taxpayer	unilateral relief granted	resolved via domestic remedy	agreement fully eliminating double taxation eliminated / fully resolving taxation not in accordance with tax treaty	agreement partially eliminating double taxation / partially resolving taxation not in accordance	there is no	no agreement	any other	no. of post- 2016 cases remaining in MAP inventory on 31 December 2021
	Column 1	Column 2	Column 3	Column 4	Column 5	Column 6	Column 7	Column 8	Column 9	Column 10	Column 11	Column 12	Column 13	Column 14
Row 1	Total	0	0	0	0	0	0	0	0	0	0	0	0	0

Notes:

						Table 2: Of	ther MAP Ca	ses						
							number of po	st-2016 case	es closed during the	reporting period by o	outcome			
	Treaty Partner	no. of post- 2016 cases in MAP inventory on 1 January 2021	no. of post- 2016 cases started during the reporting period	denied MAP access	objection is not justified	withdrawn by taxpayer	unilateral relief granted	resolved via domestic remedy	fully resolving	agreement partially eliminating double taxation / partially resolving taxation not in accordance with tax treaty	lagreement that	including agreement to	any other	no. of post-2016 cases remaining in MAP inventory on 31 December 2021
	Column 1	Column 2	Column 3	Column 4	Column 5	Column 6	Column 7	Column 8	Column 9	Column 10	Column 11	Column 12	Column 13	Column 14
Row 1	Malaysia	7	0	0	0	0	0	0	1	0	1	0	0	5
Row 2	Treaty Partners (de minimis rule applies)	0	1	0	0	0	0	0	0	0	0	0	0	1
	Total	7	1	0	0	0	0	0	1	0	1	0	0	6
	Notes:													

		Table 1: Attribution	/ Allocation MAP Cases								
		average time taken (in months) for post-2016 cases from:									
	Treaty Partner	"Start" to "End"	Receipt of taxpayer's MAP request to "Start"	"Start" to Milestone 1	Milestone 1 to "End"						
	Column 1	Column 2	Column 3	Column 4	Column 5						
Row 1	Total	n.a.	n.a.	n.a.	n.a.						
	Notes:										

	Table 2: Other MAP Cases									
	average time taken (in months) for post-2016 cases from:									
Treaty Partner	"Start" to "End"	Receipt of taxpayer's MAP request to "Start"	"Start" to Milestone 1	Milestone 1 to "End"						
Column 1	Column 2	Column 3	Column 4	Column 5						
Malaysia	25.97	0.23	n.a.	n.a.						
Total	25.97	0.23	n.a.	n.a.						

Row 1

Notes:

		Table 3: All MAP Cases										
			average time taken (in months) for post-2016 cases from:									
		"Start" to "End"	Receipt of taxpayer's MAP request to "Start"	"Start" to Milestone 1	Milestone 1 to "End"							
		Column 1	Column 2	Column 3	Column 4							
/ 1	Total Average Time	25.97	0.23	n.a.	n.a.							
	Notes:											

2021 MAP Statistics - Qatar.xlsx Page 9/9