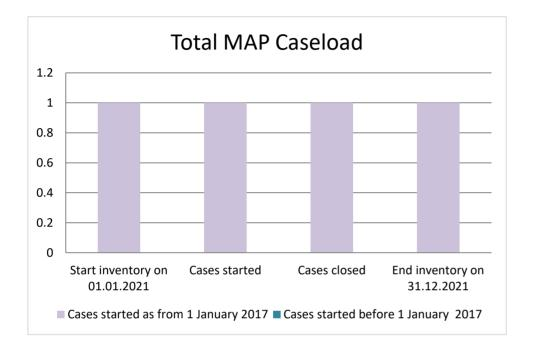
Peru



Cases started before 1 January 2017	2021 Start inventory	Cases started	Cases closed	2021 End inventory
Transfer pricing cases	0	0	0	0
Other cases	0	0	0	0

Cases started as from 1 January 2017	2021 Start inventory	Cases started	Cases closed	2021 End inventory
Transfer pricing cases	0	1	1	0
Other cases	1	0	0	1

Average time needed to close MAP cases

Cases started before 1 January 2017	Average time
Transfer pricing cases	n.a.
Other cases	n.a.

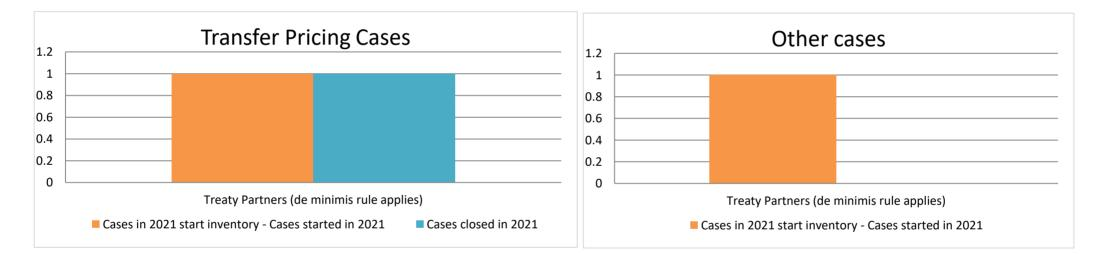
Note: the average time taken to close MAP cases that started before 1 January 2016 was computed by applying the following rules: (i) start date: the date when the MAP request was received; and

(ii) end date: either the date of the closing letter sent to the taxpayer or the date of final closure of the case if no agreement was reached.

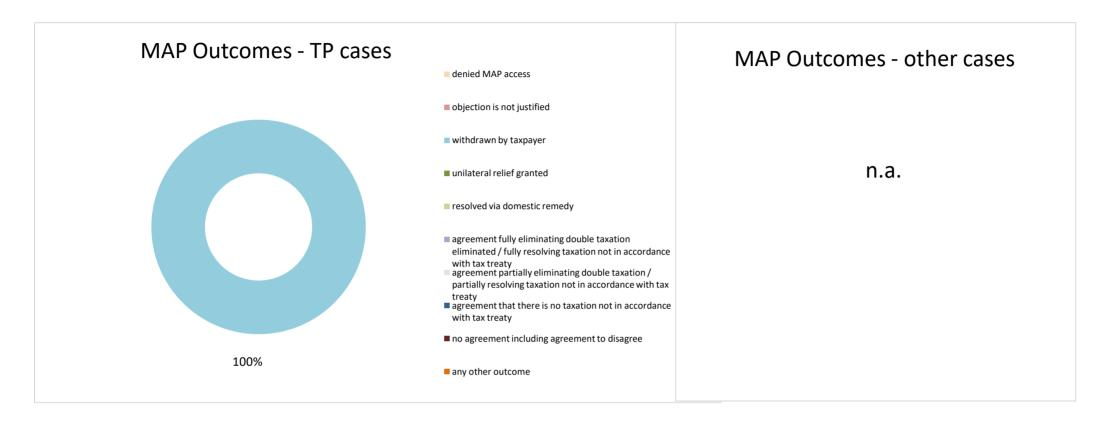
Cases started as from 1 January 2017	Start to End	Receipt to Start	Start to Milestone 1	Milestone 1 to End	
Transfer pricing cases	0	0	n.a.	n.a.	
Other cases	n.a.	n.a.	n.a.	n.a.	

Overview of MAP partners (only for cases started as from 1 January 2017)

Note: the MAP cases started before 1 January 2017 and closed in 2021 are not shown in these graphs



The label "Treaty Partners (de minimis rule applies)" applies to treaty partners with which the number of cases in start inventory plus the number of cases started is less than 5. The relevant MAP statistics are aggregated under this category.



Cases closed by outcome	denied MAP access	objection is not justified	withdrawn by taxpayer	unilateral relief granted	resolved via domestic remedy	agreement fully eliminating double taxation eliminated / fully resolving taxation not in accordance with tax treaty	eliminating double taxation /	agreement that there is no taxation not in accordance with tax treaty	no agreement including agreement to	any other outcome	Total
Transfer pricing cases (all)	0	0	1	0	0	0	0	0	0	0	1
Cases started before 1 January 2017	0	0	0	0	0	0	0	0	0	0	0
Cases started as from 1 January 2017	0	0	1	0	0	0	0	0	0	0	1
Other cases (all)	0	0	0	0	0	0	0	0	0	0	0
Cases started before 1 January 2017	0	0	0	0	0	0	0	0	0	0	0
Cases started as from 1 January 2017	0	0	0	0	0	0	0	0	0	0	0
All cases	0	0	1	0	0	0	0	0	0	0	1

						number o	of pre-2017 ca	ses closed during the rep	orting period by outcor	ne:				
	category of cases	no. of pre-2017 cases in MAP inventory on 1 January 2021	denied MAP access	objection is not justified	withdrawn by taxpayer	unilateral relief granted	resolved via domestic remedy	agreement fully eliminating double taxation / fully resolving taxation not in accordance with tax treaty	agreement partially eliminating double taxation / partially resolving taxation not in accordance with tax treaty	agreement that there is no taxation not in accordance with tax treaty	no agreement including agreement to disagree	any other outcome	no. of pre- 2017 cases remaining in on MAP inventory on 31 December 2021	average time taken (in months) for closing pre- 2017 cases during the reporting period
	Column 1	Column 2	Column 3	Column 4	Column 5	Column 6	Column 7	Column 8	Column 9	Column 10	Column 11	Column 12	Column 13	Column 14
Row 1	Attribution/ Allocation	0	0	0	0	0	0	0	0	0	0	0	0	n.a.
Row 2	Others	0	0	0	0	0	0	0	0	0	0	0	0	n.a.
Row 3	Total	0	0	0	0	0	0	0	0	0	0	0	0	n.a.
	<u>Notes:</u> Definition of a N and counting of Category of cas	^r MAP cases ses	Based on c to a perma	ommon defir nent establis	nitions of MAP	Statistics Re	eporting Frame tion of profits b	s are based on common def ework, an attribution/allocatio between associated enterpris	on MAP case is a MAP ca			? request relat	es to (i) the att	ribution of profits
	Notes on the or					and data of		nd (iii) avaraga tima takan fa		are beend on a			Otatiatian Dama	utin a

The definitions of (i) start date and (ii) end date of a MAP case and (iii) average time taken for closing pre-2017 cases are based on common definitions of MAP Statistics Reporting Notes on the computation of average time Framework.

Annex B MAP Statistics Reporting for the 2021 Reporting Period (1 January 2021 to 31 December 2021) for Attribution/Allocation Cases

					Tabl	e 1: Attributio	n / Allocatio	on MAP Cas	es					
				number of post-2016 cases closed during the reporting period by outcome:										
	Treaty Partner	no. of post- 2016 cases in MAP inventory on 1 January 2021	no. of post- 2016 cases started during the reporting period	denied MAP access	objection is not justified	withdrawn by taxpayer	unilateral relief granted	resolved via domestic remedy	agreement fully eliminating double taxation eliminated / fully resolving taxation not in accordance with tax treaty		agreement that there is no taxation not in accordance with tax treaty	no agreement including agreement to disagree	any other outcome	no. of post-2016 cases remaining in MAP inventory on 31 December 2021
	Column 1	Column 2	Column 3	Column 4	Column 5	Column 6	Column 7	Column 8	Column 9	Column 10	Column 11	Column 12	Column 13	Column 14
Row 1	Treaty Partners (de minimis rule applies)	0	1	0	0	1	0	0	0	0	0	0	0	0
	Total	0	1	0	0	1	0	0	0	0	0	0	0	0
	Notes:							-						

Annex B MAP Statistics Reporting for the 2021 Reporting Period (1 January 2021 to 31 December 2021) for other Cases

						Table 2: O	ther MAP Ca	ises						
					number of post-2016 cases closed during the reporting period by outcome									
	Treaty Partner	no. of post- 2016 cases in MAP inventory on 1 January 2021	no. of post- 2016 cases started during the reporting period	denied MAP access	objection is not justified	withdrawn by taxpayer	unilateral relief granted	resolved via domestic remedy	double taxation /	agreement partially eliminating double taxation / partially resolving taxation not in accordance with tax treaty	agreement that there is no taxation not in accordance with tax treaty	including agreement to	any other outcome	no. of post-2016 cases remaining ir MAP inventory on 31 December 2021
	Column 1	Column 2	Column 3	Column 4	Column 5	Column 6	Column 7	Column 8	Column 9	Column 10	Column 11	Column 12	Column 13	Column 14
Row 1	Treaty Partners (de minimis rule applies)	1	0	0	0	0	0	0	0	0	0	0	0	1
	Total	1	0	0	0	0	0	0	0	0	0	0	0	1
	<u>Notes:</u>												-	

		Table 1: Attribution	n / Allocation MAP Cases								
		average time taken (in months) for post-2016 cases from:									
	Treaty Partner	"Start" to "End"	Receipt of taxpayer's MAP request to "Start"	"Start" to Milestone 1	Milestone 1 to "End"						
	Column 1	Column 2	Column 3	Column 4	Column 5						
ow 1	Treaty Partners (de minimis rule applies)	0.00	0.00	n.a.	n.a.						
	Total	0.00	0.00	n.a.	n.a.						
	Notes:										

	Table 2: Other MAP Cases										
			average time taken (in months) for post-2016 cases from:								
	Treaty Partner	"Start" to "End"	Receipt of taxpayer's MAP request to "Start"	"Start" to Milestone 1	Milestone 1 to "End"						
	Column 1	Column 2	Column 3	Column 4	Column 5						
Row 1	Total	n.a.	n.a.	n.a.	n.a.						
	Notes:										

Annex B MAP Statistics Reporting for the 2021 Reporting Period (1 January 2021 to 31 December 2021) for all Cases

		Table 3: All MAP Cases										
			average time taken (in months) for post-2016 cases from:									
		"Start" to "End"	Receipt of taxpayer's MAP request to "Start"	"Start" to Milestone 1	Milestone 1 to "End"							
		Column 1	Column 2	Column 3	Column 4							
Row 1	Total Average Time	0.00	0.00	n.a.	n.a.							
	Notes:											