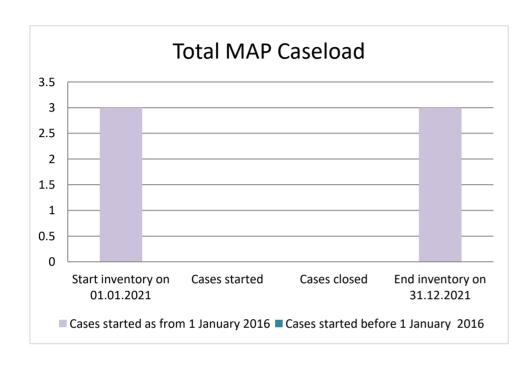
Pakistan



| Cases started before 1 January 2016 | 2021 Start inventory | Cases started | Cases closed | 2021 End inventory |
|--|----------------------|------------------|-----------------|--------------------|
| Transfer pricing cases | 0 | 0 | 0 | 0 |
| Other cases | 0 | 0 | 0 | 0 |

| Cases started as from 1 January 2016 | 2021 Start inventory | Cases started | Cases closed | 2021 End inventory |
|---|----------------------|------------------|-----------------|--------------------|
| Transfer pricing cases | 1 | 0 | 0 | 1 |
| Other cases | 2 | 0 | 0 | 2 |

Average time needed to close MAP cases

| Cases started before 1 January 2016 | Average time |
|-------------------------------------|--------------|
| Transfer pricing cases | n.a. |
| Other cases | n.a. |

Note: the average time taken to close MAP cases that started before 1 January 2016 was computed by applying the following rules:

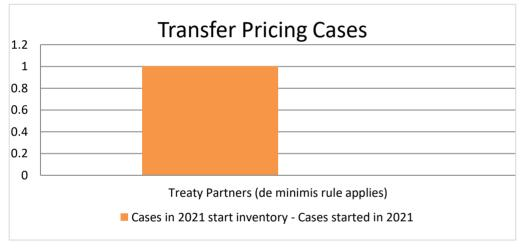
- (i) start date: the date when the MAP request was received; and
- (ii) end date: either the date of the closing letter sent to the taxpayer or the date of final closure of the case if no agreement was reached.

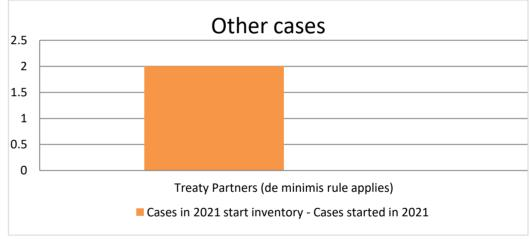
| Cases started as from 1 January 2016 | Start to End | Receipt to Start | Start to Milestone 1 | Milestone 1 to End |
|--------------------------------------|--------------|---------------------|-------------------------|-----------------------|
| Transfer pricing cases | n.a. | n.a. | n.a. | n.a. |
| Other cases | n.a. | n.a. | n.a. | n.a. |

2021 MAP Statistics - Pakistan.xlsx Page 1/9

Overview of MAP partners (only for cases started as from 1 January 2016)

Note: the MAP cases started before 1 January 2016 and closed in 2021 are not shown in these graphs





The label "Treaty Partners (de minimis rule applies)" applies to treaty partners with which the number of cases in start inventory plus the number of cases started is less than 5. The relevant MAP statistics are aggregated under this category.

2021 MAP Statistics - Pakistan.xlsx Page 2/9

MAP Outcomes - TP cases

n.a.

MAP Outcomes - other cases

n.a.

| Cases closed by outcome | denied MAP access | objection is not justified | withdrawn by taxpayer | unilateral relief granted | MOMASTIC | resolving taxation not in | eliminating double taxation / partially resolving | agreement that there is no taxation not in accordance with tax treaty | no agreement including agreement to disagree | any other outcome | Total |
|--------------------------------------|-------------------------|-------------------------------|--------------------------|------------------------------|----------|------------------------------|---|---|---|-------------------|-------|
| Transfer pricing cases (all) | 0 | 0 | 0 | 0 | 0 | 0 | 0 | 0 | 0 | 0 | 0 |
| Cases started before 1 January 2016 | 0 | 0 | 0 | 0 | 0 | 0 | 0 | 0 | 0 | 0 | 0 |
| Cases started as from 1 January 2016 | 0 | 0 | 0 | 0 | 0 | 0 | 0 | 0 | 0 | 0 | 0 |
| Other cases (all) | 0 | 0 | 0 | 0 | 0 | 0 | 0 | 0 | 0 | 0 | 0 |
| Cases started before 1 January 2016 | 0 | 0 | 0 | 0 | 0 | 0 | 0 | 0 | 0 | 0 | 0 |
| Cases started as from 1 January 2016 | 0 | 0 | 0 | 0 | 0 | 0 | 0 | 0 | 0 | 0 | 0 |
| All cases | 0 | 0 | 0 | 0 | 0 | 0 | 0 | 0 | 0 | 0 | 0 |

2021 MAP Statistics - Pakistan.xlsx Page 3/9

| | | | | numb | er of pre-20 | 16 cases clos | ed during the re | porting period b | y outcome: | | | | |
|----------------------------|---|----------|----------------------------------|--------------------------|---------------------------------|------------------------------------|--|--|------------|--|-----------|---|--|
| category of cases | no. of pre-2016 cases in MAP inventory on 1 January 2021 | denied | objection is not justified | withdrawn by taxpayer | unilateral relief granted | resolved via domestic remedy | agreement fully eliminating double taxation / fully resolving taxation not in accordance with tax treaty | partially resolving taxation not in accordance | | no agreement including agreement to disagree | outcome | no. of pre- 2016 cases remaining in on MAP inventory on 31 December 2021 | average time taken (in months) for closing pre- 2016 cases during the reporting period |
| Column 1 | Column 2 | Column 3 | Column 4 | Column 5 | Column 6 | Column 7 | Column 8 | Column 9 | Column 10 | Column 11 | Column 12 | Column 13 | Column 14 |
| Attribution/ Allocation | 0 | 0 | 0 | 0 | 0 | 0 | 0 | 0 | 0 | 0 | 0 | 0 | n.a. |
| Others | 0 | 0 | 0 | 0 | 0 | 0 | 0 | 0 | 0 | 0 | 0 | 0 | n.a. |
| Total | 0 | 0 | 0 | 0 | 0 | 0 | 0 | 0 | 0 | 0 | 0 | 0 | n.a. |
| Notes: | | | | | | | | | | <u> </u> | | | |

Row 1 Row 2

| | | | | Table 1: | Attribution / A | llocation MA | AP Cases | | | | | | |
|---|--|--|-------------------------|----------------------------------|--------------------------|---------------------------------|---------------------------------------|----------------------|---|-------------|------------------------|-----------|---|
| | | | | | r | number of po | st-2015 case | es closed during the | reporting period by o | utcome: | | | |
| Treaty Partner | no. of post- 2015 cases in MAP inventory on 1 January 2021 | no. of post- 2015 cases started during the reporting period | denied MAP access | objection is not justified | withdrawn by taxpayer | unilateral relief granted | resolved via domestic remedy | eliminated / fully | agreement partially eliminating double taxation / partially resolving taxation not in accordance with tax treaty | there is no | including agreement to | any other | no. of post- 2015 cases remaining in MAP inventor on 31 December 2021 |
| Column 1 | Column 2 | Column 3 | Column 4 | Column 5 | Column 6 | Column 7 | Column 8 | Column 9 | Column 10 | Column 11 | Column 12 | Column 13 | Column 14 |
| Treaty Partners (de minimis rule applies) | 1 | 0 | 0 | 0 | 0 | 0 | 0 | 0 | 0 | 0 | 0 | 0 | 1 |
| Total | 1 | 0 | 0 | 0 | 0 | 0 | 0 | 0 | 0 | 0 | 0 | 0 | 1 |

Row 1

Notes:

| | | | | | Table 2: Of | her MAP Ca | ses | | | | | | |
|---|--|--|-------------------------|----------------------------------|--------------------------|---------------------------------|---------------------------------------|--|---|-------------|--------------|----------------------|--|
| | | | | | l | number of pos | st-2015 case | es closed during the | e reporting period by o | outcome | | | |
| Treaty Partner | no. of post- 2015 cases in MAP inventory on 1 January 2021 | no. of post- 2015 cases started during the reporting period | denied MAP access | objection is not justified | withdrawn by taxpayer | unilateral relief granted | resolved via domestic remedy | agreement fully eliminating double taxation / fully resolving taxation not in accordance with tax treaty | agreement partially eliminating double taxation / partially resolving taxation not in accordance with tax treaty | there is no | no agreement | any other outcome | no. of post-2015 cases remaining in MAP inventory on 31 December 2021 |
| Column 1 | Column 2 | Column 3 | Column 4 | Column 5 | Column 6 | Column 7 | Column 8 | Column 9 | Column 10 | Column 11 | Column 12 | Column 13 | Column 14 |
| Treaty Partners (de minimis rule applies) | 2 | 0 | 0 | 0 | 0 | 0 | 0 | 0 | 0 | 0 | 0 | 0 | 2 |
| Total | 2 | 0 | 0 | 0 | 0 | 0 | 0 | 0 | 0 | 0 | 0 | 0 | 2 |

Row 1

Notes: N.A

| | | Table 1: Attribution | / Allocation MAP Cases | | | | | | | |
|-------|----------------|--|--|------------------------|----------------------|--|--|--|--|--|
| | | average time taken (in months) for post-2015 cases from: | | | | | | | | |
| | Treaty Partner | "Start" to "End" | Receipt of taxpayer's MAP request to "Start" | "Start" to Milestone 1 | Milestone 1 to "End" | | | | | |
| | Column 1 | Column 2 | Column 3 | Column 4 | Column 5 | | | | | |
| Row 1 | Total | n.a. | n.a. | n.a. | n.a. | | | | | |
| | Notes: | | | | | | | | | |
| | | | | | | | | | | |
| | | | | | | | | | | |
| | | | | | | | | | | |

| | | Table 2: | Other MAP Cases | | | | | | | |
|-----|----------------|--|--|------------------------|----------------------|--|--|--|--|--|
| | | average time taken (in months) for post-2015 cases from: | | | | | | | | |
| | Treaty Partner | "Start" to "End" | Receipt of taxpayer's MAP request to "Start" | "Start" to Milestone 1 | Milestone 1 to "End" | | | | | |
| | Column 1 | Column 2 | Column 3 | Column 4 | Column 5 | | | | | |
| w 1 | Total | n.a. | n.a. | n.a. | n.a. | | | | | |
| | Notes: | | | | | | | | | |

| | Table 3: All MAP Cases | | | | | | | | | | |
|--------------------|------------------------|--|------------------------|----------------------|--|--|--|--|--|--|--|
| | | average time taken (in months) for post-2015 cases from: | | | | | | | | | |
| | "Start" to "End" | Receipt of taxpayer's MAP request to "Start" | "Start" to Milestone 1 | Milestone 1 to "End" | | | | | | | |
| | Column 1 | Column 2 | Column 3 | Column 4 | | | | | | | |
| Total Average Time | n.a. | n.a. | n.a. | n.a. | | | | | | | |
| Notes: | • | | | | | | | | | | |
| | | | | | | | | | | | |

2021 MAP Statistics - Pakistan.xlsx Page 9/9