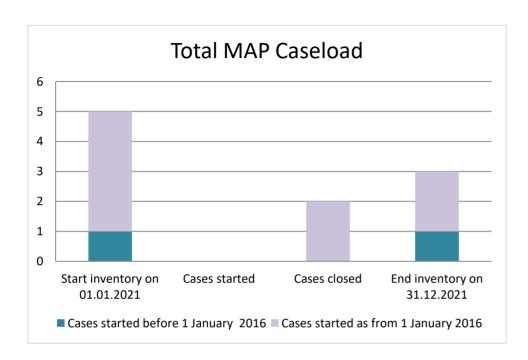
Mauritius



Cases started before 1 January 2016	2021 Start inventory	Cases started	Cases closed	2021 End inventory
Transfer pricing cases	0	0	0	0
Other cases	1	0	0	1

Cases started as from 1 January 2016	2021 Start inventory	Cases started	Cases closed	2021 End inventory
Transfer pricing cases	1	0	1	0
Other cases	3	0	1	2

Average time needed to close MAP cases

Cases started before 1 January 2016	Average time
Transfer pricing cases	n.a.
Other cases	n.a.

Note: the average time taken to close MAP cases that started before 1 January 2016 was computed by applying the following rules:

- (i) start date: the date when the MAP request was received; and
- (ii) end date: either the date of the closing letter sent to the taxpayer or the date of final closure of the case if no agreement was reached.

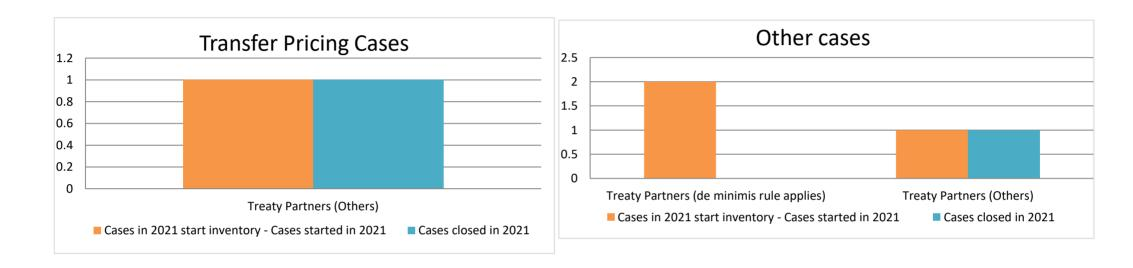
Cases started as from 1 January 2016	Start to End	Receipt to Start	Start to Milestone 1	Milestone 1 to End
Transfer pricing cases	49.00	1.00	n.a.	n.a.
Other cases	64.00	1.00	n.a.	n.a.

Note: the average times to close MAP cases that started as from 1 January 2016 were computed according to the MAP statistics reporting framework available at http://www.oecd.org/tax/dispute/mutual-agreement-procedure-statistics-reporting-framework.pdf

2021 MAP Statistics - Mauritius.xlsx Page 1/9

Overview of MAP partners (only for cases started as from 1 January 2016)

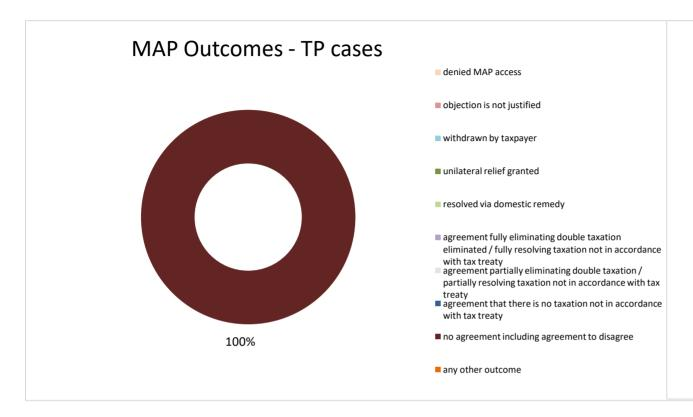
Note: the MAP cases started before 1 January 2016 and closed in 2021 are not shown in these graphs

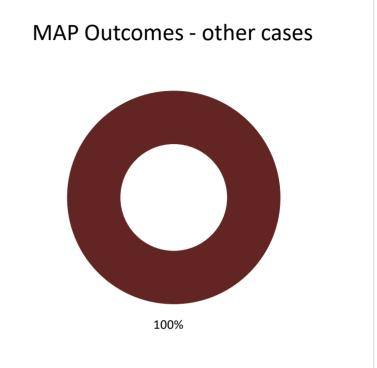


The label "Treaty Partners (de minimis rule applies)" applies to treaty partners with which the number of cases in start inventory plus the number of cases started is less than 5. The relevant MAP statistics are aggregated under this category.

The label "Treaty Partners (Others)" applies to treaty partners that are not reporting MAP statistics for the reporting period. The relevant MAP statistics are aggregated under this category.

2021 MAP Statistics - Mauritius.xlsx Page 2/9





Cases closed by outcome	denied MAP access	objection is not justified	withdrawn by taxpayer	unilateral relief granted	resolved via domestic remedy	agreement fully eliminating double taxation eliminated / fully resolving taxation not in accordance with tax treaty	resolving	taxation not in accordance with tax treaty	no agreement including agreement to disagree	any other outcome	Total
Transfer pricing cases (all)	0	0	0	0	0	0	0	0	1	0	1
Cases started before 1 January 2016	0	0	0	0	0	0	0	0	0	0	0
Cases started as from 1 January 2016	0	0	0	0	0	0	0	0	1	0	1
Other cases (all)	0	0	0	0	0	0	0	0	1	0	1
Cases started before 1 January 2016	0	0	0	0	0	0	0	0	0	0	0
Cases started as from 1 January 2016	0	0	0	0	0	0	0	0	1	0	1
All cases	0	0	0	0	0	0	0	0	2	0	2

2021 MAP Statistics - Mauritius.xlsx Page 3/9

					number of	pre-2016 case	s closed during the re	porting period by ou	tcome:				
category of cases	no. of pre-2016 cases in MAP inventory on 1 January 2021	denied MAP access	objection is not justified	withdrawn by taxpayer	relief	resolved via domestic remedy	agreement fully eliminating double taxation / fully resolving taxation not in accordance with tax treaty	agreement partially eliminating double taxation / partially resolving taxation not in accordance with tax treaty	there is no taxation not in accordance with	agreement including	any other outcome	no. of pre- 2016 cases remaining in on MAP inventory on 31 December 2021	average time taken (in months) for closing pre- 2016 cases during the reporting period
Column 1	Column 2	Column 3	Column 4	Column 5	Column 6	Column 7	Column 8	Column 9	Column 10	Column 11	Column 12	Column 13	Column 14
Attribution/ Allocation	0	0	0	0	0	0	0	0	0	0	0	0	n.a.
Others	1	0	0	0	0	0	0	0	0	0	0	1	n.a.
Total	1	0	0	0	0	0	0	0	0	0	0	1	n.a.

Row 1 Row 2

Notes:

Notes on the computation of average time

The average time taken to close pre-2016 cases was computed by applying the following rules: (i) start date: the date of receipt of the MAP request from the taxpayer, and; (ii) end date: the date when the taxpayer is informed of the outcome of the MAP.

					Table 1: Attrib	oution / Allo	cation MAP	Cases					
						num	ber of post-	2015 cases closed during t	he reporting period by outcon	ne:			
	no. of post- 2015 cases in MAP inventory on 1 January 2021	no. of post- 2015 cases started during the reporting period	denied MAP access	objection is not justified	withdrawn by taxpayer	unilateral relief granted	resolved via domestic remedy	agreement fully eliminating double taxation eliminated / fully resolving taxation not in accordance with tax treaty	agreement partially eliminating double taxation / partially resolving taxation not in accordance with tax treaty	agreement that there is no taxation not in accordance with tax treaty		any other outcome	no. of post- 2015 cases remaining in MAP inventory on 31 December 2021
Column 1	Column 2	Column 3	Column 4	Column 5	Column 6	Column 7	Column 8	Column 9	Column 10	Column 11	Column 12	Column 13	Column 14
Treaty Partners (Others)	1	0	0	0	0	0	0	0	0	0	1	0	0
Total	1	0	0	0	0	0	0	0	0	0	1	0	0

Row 1

Notes:

2021 MAP Statistics - Mauritius.xlsx Page 5/9

						Table 2: Of	ther MAP Ca	ses						
					number of post-2015 cases closed during the reporting period by outcome									
	Treaty Partner	no. of post- 2015 cases in MAP inventory on 1 January 2021	no. of post- 2015 cases started during the reporting period	denied MAP access	objection is not justified	withdrawn by taxpayer	unilateral relief granted	resolved via domestic remedy	agreement fully eliminating double taxation / fully resolving taxation not in accordance with tax treaty	agreement partially eliminating double taxation / partially resolving taxation not in accordance with tax treaty	agreement that there is no taxation not in accordance with tax treaty	including agreement to	any other outcome	no. of post-2015 cases remaining in MAP inventory on 31 December 2021
	Column 1	Column 2	Column 3	Column 4	Column 5	Column 6	Column 7	Column 8	Column 9	Column 10	Column 11	Column 12	Column 13	Column 14
Row 1	Treaty Partners (de minimis rule applies)	2	0	0	0	0	0	0	0	0	0	0	0	2
Row 3	Treaty Partners (Others)	1	0	0	0	0	0	0	0	0	0	1	0	0
	Total	3	0	0	0	0	0	0	0	0	0	1	0	2
	Notes													

2021 MAP Statistics - Mauritius.xlsx Page 6/9

	Table 1: Attribution / Allocation MAP Cases									
			average time taken (in months) for post-2015 cases from:							
	Treaty Partner	"Start" to "End"	Receipt of taxpayer's MAP request to "Start"	"Start" to Milestone 1	Milestone 1 to "End"					
	Column 1	Column 2	Column 3	Column 4	Column 5					
	Treaty Partners (Others)	49.00	1.00	n.a.	n.a.					
	Total	49.00	1.00	n.a.	n.a.					
Notes:	Total	49.00	1.00	n.a.	r					

2021 MAP Statistics - Mauritius.xlsx

	Table 2: C	Other MAP Cases						
	average time taken (in months) for post-2015 cases from:							
Treaty Partner	"Start" to "End"	Receipt of taxpayer's MAP request to "Start"	"Start" to Milestone 1	Milestone 1 to "End"				
Column 1	Column 2	Column 3	Column 4	Column 5				
Treaty Partners (Others)	64.00	1.00	n.a.	n.a.				
Total	64.00	1.00	n.a.	n.a.				

Row 1

Notes:

2021 MAP Statistics - Mauritius.xlsx

	Table 3: All MAP Cases									
		average time taken (in months) for post-2015 cases from:								
	"Start" to "End"	Receipt of taxpayer's MAP request to "Start"	"Start" to Milestone 1	Milestone 1 to "End"						
	Column 1	Column 2	Column 3	Column 4						
Total Average Time	56.50	1.00	n.a.	n.a.						
Notes:	•									
Notes.										

2021 MAP Statistics - Mauritius.xlsx Page 9/9