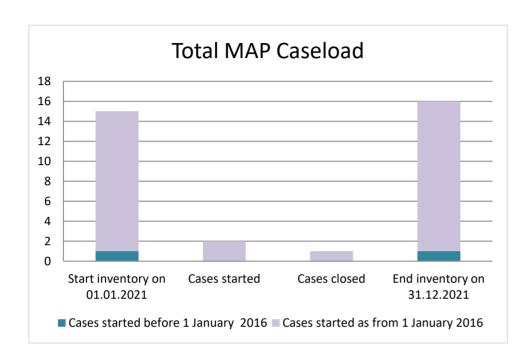
Malta



Cases started before 1 January 2016	2021 Start inventory	Cases started	Cases closed	2021 End inventory
Transfer pricing cases	0	0	0	0
Other cases	1	0	0	1

Cases started as from 1 January 2016	2021 Start inventory	Cases started	Cases closed	2021 End inventory
Transfer pricing cases	13	2	1	14
Other cases	1	0	0	1

Average time needed to close MAP cases

Cases started before 1 January 2016	Average time
Transfer pricing cases	n.a.
Other cases	n.a.

Note: the average time taken to close MAP cases that started before 1 January 2016 was computed by applying the following rules:

- (i) start date: the date when the MAP request was received; and
- (ii) end date: either the date of the closing letter sent to the taxpayer or the date of final closure of the case if no agreement was reached.

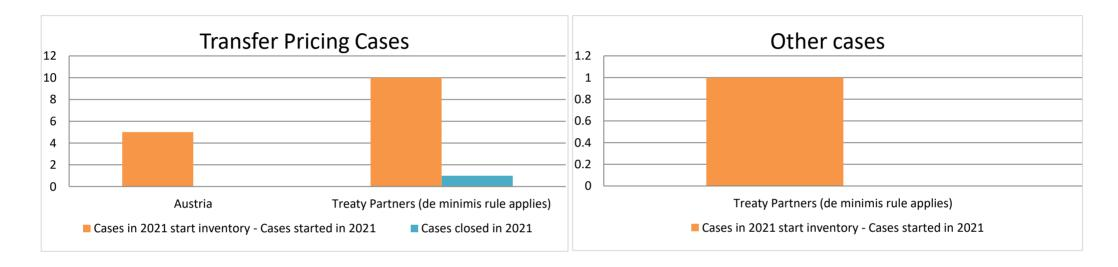
Cases started as from 1 January 2016	Start to End	Receipt to Start	Start to Milestone 1	Milestone 1 to End
Transfer pricing cases	21.99	0.03	2.63	19.36
Other cases	n.a.	n.a.	n.a.	n.a.

Note: the average times to close MAP cases that started as from 1 January 2016 were computed according to the MAP statistics reporting framework available at http://www.oecd.org/tax/dispute/mutual-agreement-procedure-statistics-reporting-framework.pdf

2021 MAP Statistics - Malta.xlsx Page 1/9

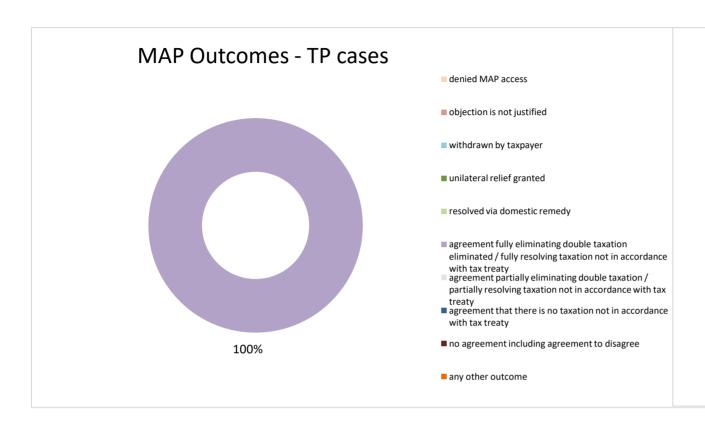
Overview of MAP partners (only for cases started as from 1 January 2016)

Note: the MAP cases started before 1 January 2016 and closed in 2021 are not shown in these graphs



The label "Treaty Partners (de minimis rule applies)" applies to treaty partners with which the number of cases in start inventory plus the number of cases started is less than 5. The relevant MAP statistics are aggregated under this category.

2021 MAP Statistics - Malta.xlsx Page 2/9



MAP Outcomes - other cases

n.a.

Cases closed by outcome	denied MAP access	objection is not justified	withdrawn by taxpayer	unilateral relief granted	resolved via domestic remedy	agreement fully eliminating double taxation eliminated / fully resolving taxation not in accordance with tax treaty	eliminating double taxation / partially resolving	taxation not in accordance with tax treaty	no agreement including agreement to disagree	any other outcome	Total
Transfer pricing cases (all)	0	0	0	0	0	1	0	0	0	0	1
Cases started before 1 January 2016	0	0	0	0	0	0	0	0	0	0	0
Cases started as from 1 January 2016	0	0	0	0	0	1	0	0	0	0	1
Other cases (all)	0	0	0	0	0	0	0	0	0	0	0
Cases started before 1 January 2016	0	0	0	0	0	0	0	0	0	0	0
Cases started as from 1 January 2016	0	0	0	0	0	0	0	0	0	0	0
All cases	0	0	0	0	0	1	0	0	0	0	1

2021 MAP Statistics - Malta.xlsx Page 3/9

				numb	er of pre-20	16 cases close	ed during the re	porting period b	y outcome:				
category of cases	no. of pre-2016 cases in MAP inventory on 1 January 2021	denied MAP access	objection is not justified	withdrawn by taxpayer	relief	resolved via domestic remedy	agreement fully eliminating double taxation / fully resolving taxation not in accordance with tax treaty	agreement partially eliminating double taxation / partially resolving taxation not in accordance with tax treaty	agreement that there is no taxation not in accordance with tax treaty	no agreement including agreement to disagree	any other outcome	no. of pre- 2016 cases remaining in on MAP inventory on 31 December 2021	average time taken (in months) for closing pre- 2016 cases during the reporting period
Column 1	Column 2	Column 3	Column 4	Column 5	Column 6	Column 7	Column 8	Column 9	Column 10	Column 11	Column 12	Column 13	Column 14
Attribution/ Allocation	0	0	0	0	0	0	0	0	0	0	0	0	n.a.
Others	1	0	0	0	0	0	0	0	0	0	0	1	n.a.
Total	1	0	0	0	0	0	0	0	0	0	0	1	n.a.
Notes:	•											or will result in t	

Row 1 Row 2 Row 3

Category of cases

Attribution/Allocation cases refer to transfer pricing cases while other cases include all other cases not classified as attribution/allocation.

Potential mismatches between 2021 start inventory and 2020 end inventory

There are no deviations
There are no deviations

Notes on the computation of average time

The start date for the pending pre-2016 MAP case was in accordance with the OECD MAP statistics reporting framework.

2021 MAP Statistics - Malta.xlsx

					Table 1: A	Attribution / A	llocation MA	AP Cases						
						r	number of pos	st-2015 case	s closed during the	reporting period by o	utcome:			
	Treaty Partner	no. of post- 2015 cases in MAP inventory on 1 January 2021	no. of post- 2015 cases started during the reporting period	denied MAP access	objection is not justified	withdrawn by taxpayer	unilateral relief granted	resolved via domestic remedy	agreement fully eliminating double taxation eliminated / fully resolving taxation not in accordance with tax treaty	not in accordance	agreement that there is no taxation not in accordance with tax treaty	including agreement to	any other	no. of post- 2015 cases remaining in MAP inventory on 31 December 2021
	Column 1	Column 2	Column 3	Column 4	Column 5	Column 6	Column 7	Column 8	Column 9	Column 10	Column 11	Column 12	Column 13	Column 14
Row 1	Austria	5	0	0	0	0	0	0	0	0	0	0	0	5
Row 2	Treaty Partners (de minimis rule applies)	8	2	0	0	0	0	0	1	0	0	0	0	9
	Total	13	2	0	0	0	0	0	1	0	0	0	0	14

Notes:

2021 MAP Statistics - Malta.xlsx

					Table 2: Of	her MAP Ca	ses						
					ı	number of pos	st-2015 case	es closed during the	e reporting period by o	outcome			
Treaty Partner	no. of post- 2015 cases in MAP inventory on 1 January 2021	no. of post- 2015 cases started during the reporting period	denied MAP access	objection is not justified	withdrawn by taxpayer	unilateral relief granted	resolved via domestic remedy	agreement fully eliminating double taxation / fully resolving taxation not in accordance with tax treaty	agreement partially eliminating double taxation / partially resolving taxation not in accordance with tax treaty	there is no	no agreement	any other outcome	no. of post-2015 cases remaining in MAP inventory on 31 December 2021
Column 1	Column 2	Column 3	Column 4	Column 5	Column 6	Column 7	Column 8	Column 9	Column 10	Column 11	Column 12	Column 13	Column 14
Treaty Partners (de minimis rule applies)	1	0	0	0	0	0	0	0	0	0	0	0	1
Total	1	0	0	0	0	0	0	0	0	0	0	0	1

Row 1

Notes:

	Table 1: Attribution / Allocation MAP Cases									
	average time taken (in months) for post-2015 cases from:									
Treaty Partner	"Start" to "End"	Receipt of taxpayer's MAP request to "Start"	"Start" to Milestone 1	Milestone 1 to "End"						
Column 1	Column 2	Column 3	Column 4	Column 5						
Treaty Partners (de minimis rule applies)	21.99	0.03	2.63	19.36						
Total	21.99	0.03	2.63	19.36						

Page 7/9 2021 MAP Statistics - Malta.xlsx

			average time taken (in months) for post-2015 cases from:							
	Treaty Partner	"Start" to "End"	Receipt of taxpayer's MAP request to "Start"	"Start" to Milestone 1	Milestone 1 to "End"					
	Column 1	Column 2	Column 3	Column 4	Column 5					
/ 1	Total	n.a.	n.a.	n.a.	n.a.					
Notes:										

2021 MAP Statistics - Malta.xlsx

			Table 3: All MAP Cases			
			average time taken (in months) for	post-2015 cases from:		
		"Start" to "End"	Receipt of taxpayer's MAP request to "Start"	"Start" to Milestone 1	Milestone 1 to "End'	
		Column 1	Column 2	Column 3	Column 4	
1 T	Total Average Time	21.99	0.03	2.63	19.36	
1	Notes:					

2021 MAP Statistics - Malta.xlsx Page 9/9