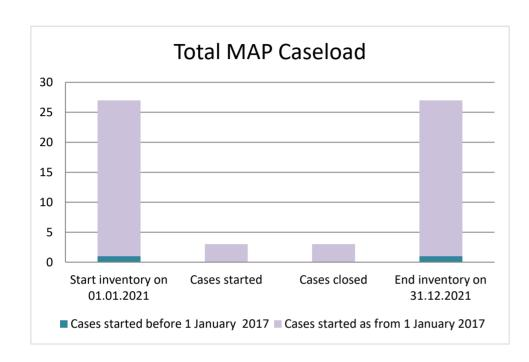
Malaysia



Cases started before 1 January 2017	2021 Start inventory	Cases started	Cases closed	2021 End inventory
Transfer pricing cases	0	0	0	0
Other cases	1	0	0	1

Cases started as from 1 January 2017	2021 Start inventory	Cases started	Cases closed	2021 End inventory
Transfer pricing cases	11	1	1	11
Other cases	15	2	2	15

Average time needed to close MAP cases

Cases started before 1 January 2017	Average time
Transfer pricing cases	n.a.
Other cases	n.a.

Note: the average time taken to close MAP cases that started before 1 January 2016 was computed by applying the following rules:

- (i) start date: the date when the MAP request was received; and
- (ii) end date: either the date of the closing letter sent to the taxpayer or the date of final closure of the case if no agreement was reached.

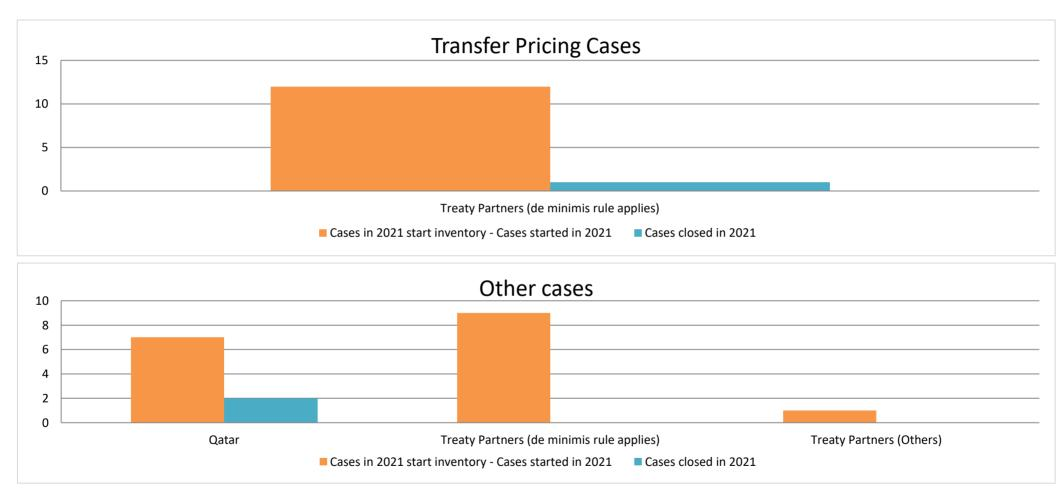
Cases started as from 1 January 2017	Start to End	Receipt to Start	Start to Milestone 1	Milestone 1 to End
Transfer pricing cases	5.92	1.15	n.a.	n.a.
Other cases	25.97	0.23	n.a.	n.a.

Note: the average times to close MAP cases that started as from 1 January 2017 were computed according to the MAP statistics reporting framework available at http://www.oecd.org/tax/dispute/mutual-agreement-procedure-statistics-reporting-framework.pdf

2021 MAP Statistics - Malaysia.xlsx Page 1/9

Overview of MAP partners (only for cases started as from 1 January 2017)

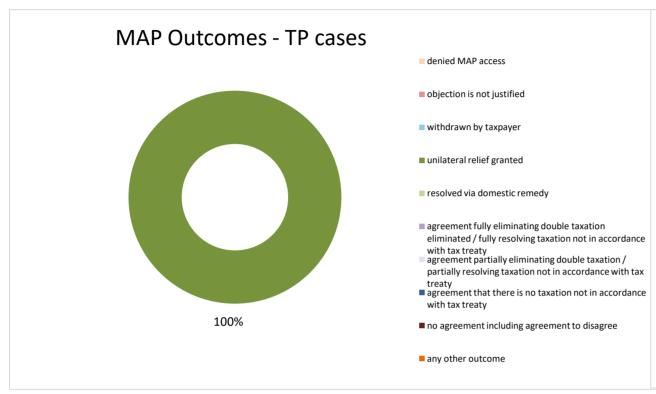
Note: the MAP cases started before 1 January 2017 and closed in 2021 are not shown in these graphs

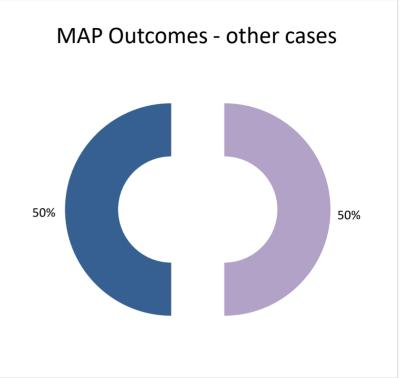


The label "Treaty Partners (de minimis rule applies)" applies to treaty partners with which the number of cases in start inventory plus the number of cases started is less than 5. The relevant MAP statistics are aggregated under this category.

The label "Treaty Partners (Others)" applies to treaty partners that are not reporting MAP statistics for the reporting period. The relevant MAP statistics are aggregated under this category.

2021 MAP Statistics - Malaysia.xlsx Page 2/9





Cases closed by outcome	denied MAP access	objection is not justified	withdrawn by taxpayer	unilateral relief granted	MOMASTIC	resolving taxation not in	eliminating double taxation / partially resolving	agreement that there is no taxation not in accordance with tax treaty	no agreement including agreement to disagree	any other outcome	Total
Transfer pricing cases (all)	0	0	0	1	0	0	0	0	0	0	1
Cases started before 1 January 2017	0	0	0	0	0	0	0	0	0	0	0
Cases started as from 1 January 2017	0	0	0	1	0	0	0	0	0	0	1
Other cases (all)	0	0	0	0	0	1	0	1	0	0	2
Cases started before 1 January 2017	0	0	0	0	0	0	0	0	0	0	0
Cases started as from 1 January 2017	0	0	0	0	0	1	0	1	0	0	2
All cases	0	0	0	1	0	1	0	1	0	0	3

2021 MAP Statistics - Malaysia.xlsx Page 3/9

				numb	er of pre-20	17 cases clos	ed during the re	porting period b	y outcome:				
category of cases	no. of pre-2017 cases in MAP inventory on 1 January 2021	denied MAP access	objection is not justified	withdrawn by taxpayer	relief		agreement fully eliminating double taxation / fully resolving taxation not in accordance with tax treaty	accordance	with tax treaty	no agreement including agreement to disagree	any other outcome	no. of pre- 2017 cases remaining in on MAP inventory on 31 December 2021	average time taken (in months) for closing pre- 2017 cases during the reporting period
Column 1	Column 2	Column 3	Column 4	Column 5	Column 6	Column 7	Column 8	Column 9	Column 10	Column 11	Column 12	Column 13	Column 14
Attribution/ Allocation	0	0	0	0	0	0	0	0	0	0	0	0	n.a.
Others	1	0	0	0	0	0	0	0	0	0	0	1	n.a.
Total	1	0	0	0	0	0	0	0	0	0	0	1	n.a.
Notes:													

Row 1 Row 2 Row 3

				Table 1:	Attribution / A	llocation MA	AP Cases							
				number of post-2016 cases closed during the reporting period by outcome:										
Treaty Partner	no. of post- 2016 cases in MAP inventory on 1 January 2021	no. of post- 2016 cases started during the reporting period	denied MAP access	objection is not justified	withdrawn by taxpayer	unilateral relief granted	resolved via domestic remedy	agreement fully eliminating double taxation eliminated / fully resolving taxation not in accordance with tax treaty	taxation / partially	Tagreement that	including agreement to	any other	no. of post- 2016 cases remaining in MAP inventory on 31 December 2021	
Column 1	Column 2	Column 3	Column 4	Column 5	Column 6	Column 7	Column 8	Column 9	Column 10	Column 11	Column 12	Column 13	Column 14	
Treaty Partners (de minimis rule applies)	11	1	0	0	0	1	0	0	0	0	0	0	11	
Total	11	1	0	0	0	1	0	0	0	0	0	0	11	

Daw 1

Notes:

					Table 2: O	ther MAP Ca	ses							
						number of po	st-2016 case	es closed during the	the reporting period by outcome					
Treaty Partner	no. of post- 2016 cases in MAP inventory on 1 January 2021	no. of post- 2016 cases started during the reporting period	denied MAP access	objection is not justified	withdrawn by taxpayer	unilateral relief granted	resolved via domestic remedy	agreement fully eliminating double taxation / fully resolving taxation not in accordance with tax treaty	agreement partially eliminating double taxation / partially resolving taxation not in accordance with tax treaty	Taureement that	including agreement to	any other outcome	no. of post-201 cases remaining MAP inventory of 31 December 20	
Column 1	Column 2	Column 3	Column 4	Column 5	Column 6	Column 7	Column 8	Column 9	Column 10	Column 11	Column 12	Column 13	Column 14	
Qatar	7	0	0	0	0	0	0	1	0	1	0	0	5	
Treaty Partners (de minimis rule applies)	7	2	0	0	0	0	0	0	0	0	0	0	9	
Treaty Partners (Others)	1	0	0	0	0	0	0	0	0	0	0	0	1	
Total	15	2	0	0	0	0	0	4	0	4	0	^	15	

Notes:

2021 MAP Statistics - Malaysia.xlsx Page 6/9

Table 1: Attribution / Allocation MAP Cases										
		average time taken (in months) for post-2016 cases from:								
Treaty Partner	"Start" to "End"	Receipt of taxpayer's MAP request to "Start"	"Start" to Milestone 1	Milestone 1 to "End"						
Column 1	Column 2	Column 3	Column 4	Column 5						
Treaty Partners (de minimis rule applies)	5.92	1.15	n.a.	n.a.						
Total	5.92	1.15	n.a.	n.a.						
	Column 1 Treaty Partners (de minimis rule applies)	Treaty Partner "Start" to "End" Column 1 Column 2 Treaty Partners (de minimis rule applies) 5.92	Treaty Partner "Start" to "End" Column 1 Column 2 Treaty Partners (de minimis rule applies) Treaty Partners (de minimis rule applies) Average time taken (in montle Receipt of taxpayer's MAP request to "Start" Column 2 Column 3 1.15	Treaty Partner "Start" to "End" Receipt of taxpayer's MAP request to "Start" Column 1 Column 2 Column 3 Treaty Partners (de minimis rule applies) Start" to "End" Column 2 Column 3 Treaty Partners (de minimis rule applies) Treaty Partners (de minimis rule applies)						

Table 2: Other MAP Cases									
		average time taken (in mon	ths) for post-2016 cases from:						
Treaty Partner	"Start" to "End"	Receipt of taxpayer's MAP request to "Start"	"Start" to Milestone 1	Milestone 1 to "End"					
Column 1	Column 2	Column 3	Column 4	Column 5					
Qatar	25.97	0.23	n.a.	n.a.					
Total	25.97	0.23	n.a.	n.a.					

Row 1

Notes:

		Table 3: All MAP Cases			
		average time taken (in months) fo	r post-2016 cases from:		
	"Start" to "End"	Receipt of taxpayer's MAP request to "Start"	"Start" to Milestone 1	Milestone 1 to "End	
	Column 1	Column 2	Column 3	Column 4	
7 1 Total Average Time	19.29	0.54	n.a.	n.a.	
Notes:	·				

2021 MAP Statistics - Malaysia.xlsx Page 9/9