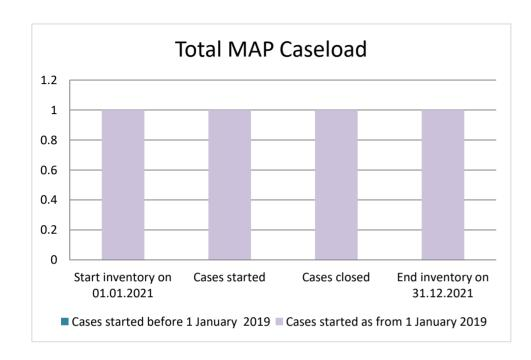
## Greenland



Cases started before 1 January 2019	2021 Start inventory	Cases started	Cases closed	2021 End inventory
Transfer pricing cases	0	0	0	0
Other cases	0	0	0	0

Cases started as from 1 January 2019	2021 Start inventory	Cases started	Cases closed	2021 End inventory
Transfer pricing cases	0	1	0	1
Other cases	1	0	1	0

## Average time needed to close MAP cases

Cases started before 1 January 2019	Average time
Transfer pricing cases	n.a.
Other cases	n.a.

Note: the average time taken to close MAP cases that started before 1 January 2016 was computed by applying the following rules:

- (i) start date: the date when the MAP request was received; and
- (ii) end date: either the date of the closing letter sent to the taxpayer or the date of final closure of the case if no agreement was reached.

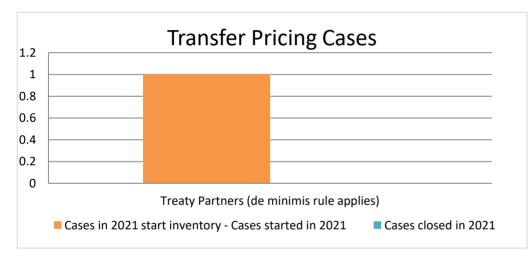
Cases started as from 1 January 2019	Start to End	Receipt to Start	Start to Milestone 1	Milestone 1 to End
Transfer pricing cases	n.a.	n.a.	n.a.	n.a.
Other cases	23.84	0.07	8.19	15.65

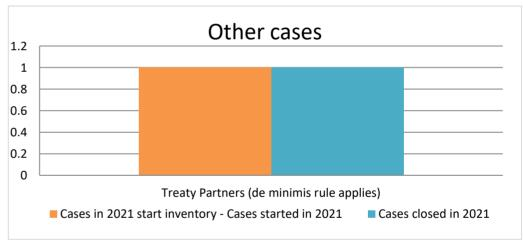
Note: the average times to close MAP cases that started as from 1 January 2019 were computed according to the MAP statistics reporting framework available at http://www.oecd.org/tax/dispute/mutual-agreement-procedure-statistics-reporting-framework.pdf

2021 MAP Statistics - Greenland.xlsx Page 1/9

## Overview of MAP partners (only for cases started as from 1 January 2019)

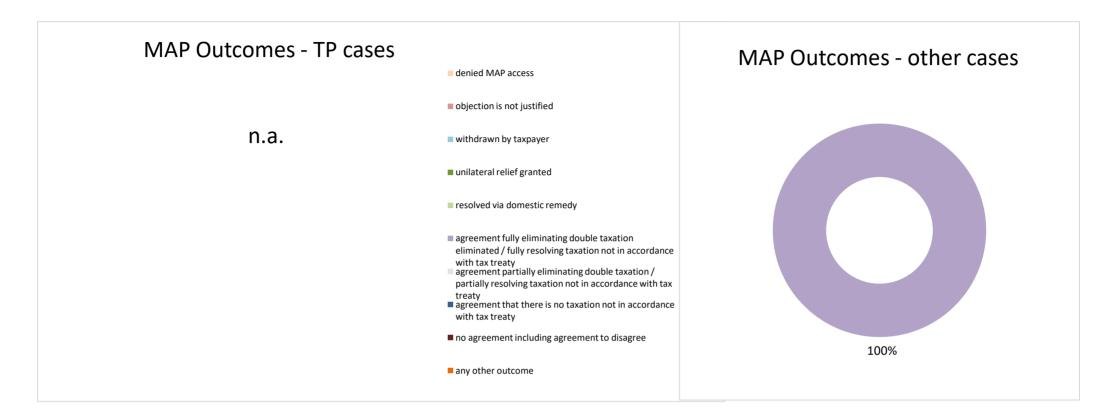
Note: the MAP cases started before 1 January 2019 and closed in 2021 are not shown in these graphs





The label "Treaty Partners (de minimis rule applies)" applies to treaty partners with which the number of cases in start inventory plus the number of cases started is less than 5. The relevant MAP statistics are aggregated under this category.

2021 MAP Statistics - Greenland.xlsx Page 2/9



Cases closed by outcome	denied MAP access	objection is not justified	withdrawn by taxpayer	unilateral relief granted	resolved via domestic remedy	agreement fully eliminating double taxation eliminated / fully resolving taxation not in accordance with tax treaty	eliminating double taxation / partially resolving	taxation not in accordance with tax treaty	no agreement including agreement to disagree	any other outcome	Total
Transfer pricing cases (all)	0	0	0	0	0	0	0	0	0	0	0
Cases started before 1 January 2019	0	0	0	0	0	0	0	0	0	0	0
Cases started as from 1 January 2019	0	0	0	0	0	0	0	0	0	0	0
Other cases (all)	0	0	0	0	0	1	0	0	0	0	1
Cases started before 1 January 2019	0	0	0	0	0	0	0	0	0	0	0
Cases started as from 1 January 2019	0	0	0	0	0	1	0	0	0	0	1
All cases	0	0	0	0	0	1	0	0	0	0	1

2021 MAP Statistics - Greenland.xlsx Page 3/9

				numbe	er of pre-201	9 cases close	ed during the re	porting period b	y outcome:				
category of cases	no. of pre-2019 cases in MAP inventory on 1 January 2021	denied MAP access	objection is not justified	withdrawn by taxpayer	unilateral relief granted		taxation / fully resolving taxation not in accordance	accordance	•	no agreement including agreement to disagree	any other	no. of pre- 2019 cases remaining in on MAP inventory on 31 December 2021	average time taken (in months) for closing pre- 2019 cases during the reporting period
Column 1	Column 2	Column 3	Column 4	Column 5	Column 6	Column 7	Column 8	Column 9	Column 10	Column 11	Column 12	Column 13	Column 14
Attribution/ Allocation	0	0	0	0	0	0	0	0	0	0	0	0	n.a.
Others	0	0	0	0	0	0	0	0	0	0	0	0	n.a.
Total	0	0	0	0	0	0	0	0	0	0	0	0	n.a.

Row 1 Row 2 Row 3

Notes:

				Table 1: A	Attribution / Al	llocation MA	P Cases						
					n	umber of pos	t-2018 case	s closed during the	reporting period by o	utcome:			
	no. of post- 2018 cases in MAP inventory on 1 January 2021	no. of post- 2018 cases started during the reporting period	denied MAP access	objection is not justified	withdrawn by taxpayer	unilateral relief granted	resolved via domestic remedy	agreement fully eliminating double taxation eliminated / fully resolving taxation not in accordance with tax treaty	taxation / nartially	i agreement	agreement to	any other outcome	no. of post- 2018 cases remaining in MAP inventory on 31 December 2021
Column 1	Column 2	Column 3	Column 4	Column 5	Column 6	Column 7	Column 8	Column 9	Column 10	Column 11	Column 12	Column 13	Column 14
Treaty Partners (de minimis rule applies)	0	1	0	0	0	0	0	0	0	0	0	0	1
Total	0	1	0	0	0	0	0	0	0	0	0	0	1

Row 1

Notes:

					Table 2: Ot	her MAP Ca	ses						
			number of post-2018 cases closed during the reporting period by outcome										
Treaty Partner	no. of post- 2018 cases in MAP inventory on 1 January 2021	i diiring the	denied MAP access	objection is not justified	withdrawn by taxpayer	unilateral relief granted	resolved via domestic remedy	agreement fully eliminating double taxation / fully resolving taxation not in accordance with tax treaty	resolving taxation	agreement that there is no taxation not in accordance with tax treaty	agreement to	any other outcome	no. of post-2018 cases remaining i MAP inventory or 31 December 202
Column 1	Column 2	Column 3	Column 4	Column 5	Column 6	Column 7	Column 8	Column 9	Column 10	Column 11	Column 12	Column 13	Column 14
Treaty Partners (de minimis rule applies)	1	0	0	0	0	0	0	1	0	0	0	0	0
Total	1	0	0	0	0		0	1	0	0	0	0	0

		Table 1: Attribution	n / Allocation MAP Cases		
			average time taken (in mont	hs) for post-2018 cases from:	
	Treaty Partner	"Start" to "End"	Receipt of taxpayer's MAP request to "Start"	"Start" to Milestone 1	Milestone 1 to "End"
	Column 1	Column 2	Column 3	Column 4	Column 5
ow 1	Total	n.a.	n.a.	n.a.	n.a.
	Notes:				

	Table 2: Other MAP Cases										
			average time taken (in months) for post-2018 cases from:								
	Treaty Partner	"Start" to "End"	Receipt of taxpayer's MAP request to "Start"	"Start" to Milestone 1	Milestone 1 to "End"						
	Column 1	Column 2	Column 3	Column 4	Column 5						
Row 1	Treaty Partners (de minimis rule applies)	23.84	0.07	8.19	15.65						
	Total	23.84	0.07	8.19	15.65						

Notes:

	Table 3: All MAP Cases			
	average time taken (in months) for	post-2018 cases from:		
"Start" to "End"	Receipt of taxpayer's MAP request to "Start"	"Start" to Milestone 1	Milestone 1 to "End"	
Column 1	Column 2	Column 3	Column 4	
23.84	0.07	8.19	15.65	
	Column 1	average time taken (in months) for Receipt of taxpayer's MAP request to "Start"  Column 1 Column 2	average time taken (in months) for post-2018 cases from:  "Start" to "End"  Receipt of taxpayer's MAP request to "Start"  Column 1  Column 2  Column 3	

2021 MAP Statistics - Greenland.xlsx Page 9/9