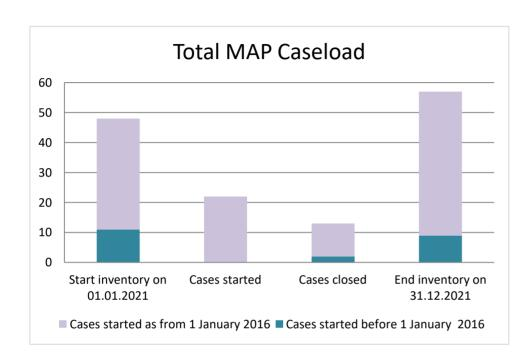
## **Czech Republic**



Cases started before 1 January 2016	2021 Start inventory	Cases started	Cases closed	2021 End inventory
Transfer pricing cases	6	0	2	4
Other cases	5	0	0	5

Cases started as from 1 January 2016	2021 Start inventory	Cases started	Cases closed	2021 End inventory	
Transfer pricing cases	18	12	5	25	
Other cases	19	10	6	23	

## Average time needed to close MAP cases

Cases started before 1 January 2016	Average time
Transfer pricing cases	116.17
Other cases	n.a.

Note: the average time taken to close MAP cases that started before 1 January 2016 was computed by applying the following rules:

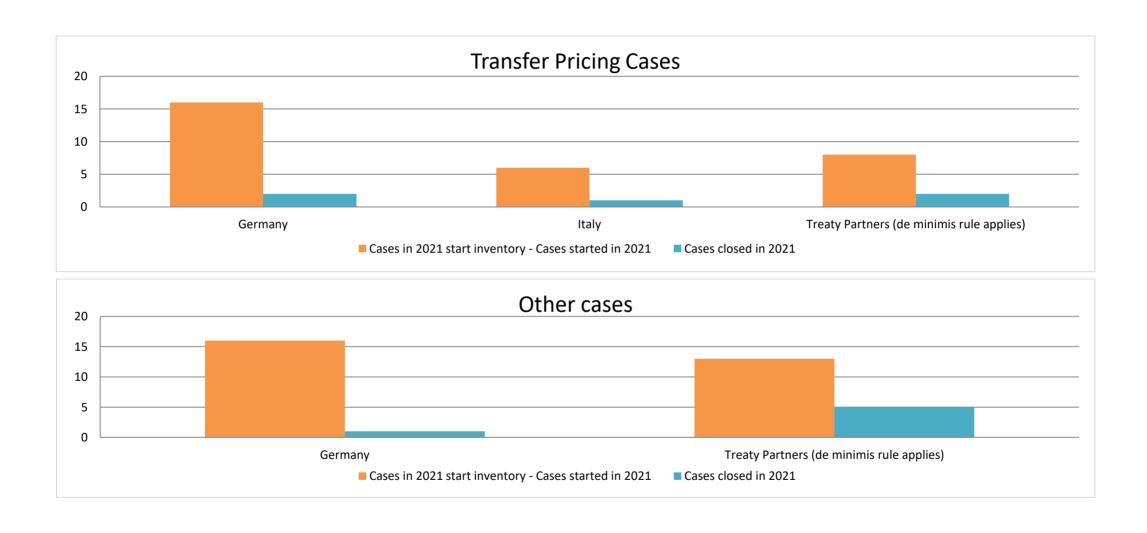
- (i) start date: the date when the MAP request was received; and
- (ii) end date: either the date of the closing letter sent to the taxpayer or the date of final closure of the case if no agreement was reached.

Cases started as from 1 January 2016	Start to End	Receipt to Start	Start to Milestone 1	Milestone 1 to End
Transfer pricing cases	5.58	9.87	2.53	16.60
Other cases	17.21	2.11	4.00	15.25

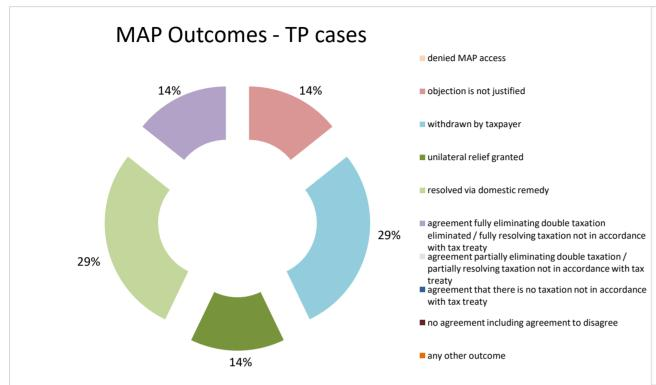
Note: the average times to close MAP cases that started as from 1 January 2016 were computed according to the MAP statistics reporting framework available at http://www.oecd.org/tax/dispute/mutual-agreement-procedure-statistics-reporting-framework.pdf

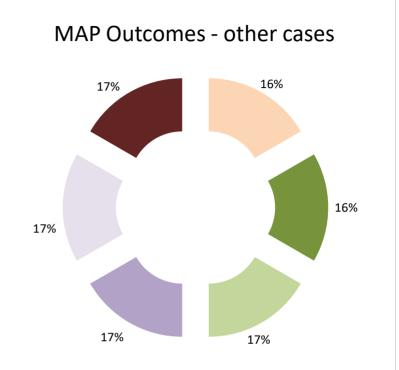
## Overview of MAP partners (only for cases started as from 1 January 2016)

Note: the MAP cases started before 1 January 2016 and closed in 2021 are not shown in these graphs



The label "Treaty Partners (de minimis rule applies)" applies to treaty partners with which the number of cases in start inventory plus the number of cases started is less than 5. The relevant MAP statistics are aggregated under this category.





Cases closed by outcome	denied MAP access	objection is not justified	withdrawn by taxpayer	unilateral relief granted	resolved via domestic remedy	agreement fully eliminating double taxation eliminated / fully resolving taxation not in accordance with tax treaty	eliminating double taxation / partially resolving	taxation not in accordance with tax treaty	no agreement including agreement to disagree	any other outcome	Total
Transfer pricing cases (all)	0	1	2	1	2	1	0	0	0	0	7
Cases started before 1 January 2016	0	0	0	0	2	0	0	0	0	0	2
Cases started as from 1 January 2016	0	1	2	1	0	1	0	0	0	0	5
Other cases (all)	1	0	0	1	1	1	1	0	1	0	6
Cases started before 1 January 2016	0	0	0	0	0	0	0	0	0	0	0
Cases started as from 1 January 2016	1	0	0	1	1	1	1	0	1	0	6
All cases	1	1	2	2	3	2	1	0	1	0	13

				numbe	er of pre-201	6 cases close	ed during the re	porting period b	y outcome:				
category of cases	no. of pre-2016 cases in MAP inventory on 1 January 2021	denied MAP access	objection is not justified	withdrawn by taxpayer	unilateral relief granted	remedy	agreement fully eliminating double taxation / fully resolving taxation not in accordance with tax treaty	agreement partially eliminating double taxation / partially resolving taxation not in accordance with tax treaty	not taxation not in accordance with tax treaty	no agreement including agreement to disagree	any other outcome	no. of pre- 2016 cases remaining in on MAP inventory on 31 December 2021	average time taken (in months) for closing pre- 2016 cases during the reporting period
Column 1	Column 2	Column 3	Column 4	Column 5	Column 6	Column 7	Column 8	Column 9	Column 10	Column 11	Column 12	Column 13	Column 14
Attribution/ Allocation	6	0	0	0	0	2	0	0	0	0	0	4	116.17
Others	5	0	0	0	0	0	0	0	0	0	0	5	n.a.
Total	11	0	0	0	0	2	0	0	0	0	0	9	116.17

Row 1 Row 2

Notes:

Notes on the computation of average time

The average time taken to close pre-2016 cases was computed by applying the following rules:

- (i) start date: the date of the taxpayer's request or the letter from the other competent authority (including minimum required information); and (ii) end date: the date of the agreement with the other competent authority on closing the case or the receipt of request for withdrawal by the taxpayer.

					Table 1: A	Attribution / A	llocation MA	AP Cases						
						n	umber of pos	st-2015 case	s closed during the	reporting period by o	outcome:			
	Treaty Partner	no. of post- 2015 cases in MAP inventory on 1 January 2021	no. of post- 2015 cases started during the reporting period		objection is not justified	withdrawn by taxpayer	unilateral relief granted	resolved via domestic remedy	agreement fully eliminating double taxation eliminated / fully resolving taxation not in accordance with tax treaty	agreement partially eliminating double taxation / partially resolving taxation not in accordance	i agreement	agreement to	any other	no. of post- 2015 cases remaining in MAP inventory on 31 December 2021
	Column 1	Column 2	Column 3	Column 4	Column 5	Column 6	Column 7	Column 8	Column 9	Column 10	Column 11	Column 12	Column 13	Column 14
ow 1	Germany	7	9	0	0	2	0	0	0	0	0	0	0	14
	Italy	5	1	0	0	0	1	0	0	0	0	0	0	5
Row 2	Treaty Partners (de minimis rule applies)	6	2	0	1	0	0	0	1	0	0	0	0	6
	Total	18	12	0	1	2	1	Λ	1	0	Λ	0	Ο	25

2021 MAP Statistics - Czech Republic.xlsx

						Table 2: Ot	her MAP Ca	ises						
				number of post-2015 cases closed during the reporting period by outcome										
	Treaty Partner	no. of post- 2015 cases in MAP inventory on 1 January 2021	I STATEM	denied MAP access	objection is not justified	withdrawn by taxpayer	unilateral relief granted	resolved via domestic remedy	fully resolving	resolving taxation	that there is no	agreement to	any other outcome	no. of post-2015 cases remaining in MAP inventory on 31 December 2021
	Column 1	Column 2	Column 3	Column 4	Column 5	Column 6	Column 7	Column 8	Column 9	Column 10	Column 11	Column 12	Column 13	Column 14
Row 1	Germany	9	7	0	0	0	0	0	0	0	0	1	0	15
Row 2	Treaty Partners (de minimis rule applies)	10	3	1	0	0	1	1	1	1	0	0	0	8
	Total	19	10	1	0	0	1	1	1	1	0	1	0	23

2021 MAP Statistics - Czech Republic.xlsx

Table 1: Attribution / Allocation MAP Cases								
		average time taken (in mont	hs) for post-2015 cases from:					
Treaty Partner	"Start" to "End"	Receipt of taxpayer's MAP request to "Start"	"Start" to Milestone 1	Milestone 1 to "End"				
Column 1	Column 2	Column 3	Column 4	Column 5				
Germany	3.47	6.81	n.a.	n.a.				
Italy	1.81	1.15	n.a.	n.a.				
Treaty Partners (de minimis rule applies)	9.57	17.29	2.53	16.60				
Total	5.58	9.87	2.53	16.60				
Notes:								

2021 MAP Statistics - Czech Republic.xlsx

		Table 2: Other MAP Cases									
			average time taken (in months) for post-2015 cases from:								
	Treaty Partner	"Start" to "End"	Receipt of taxpayer's MAP request to "Start"	"Start" to Milestone 1	Milestone 1 to "End"						
	Column 1	Column 2	Column 3	Column 4	Column 5						
Row 1	Germany	32.42	0.69	6.18	26.24						
Row 2	Treaty Partners (de minimis rule applies)	14.17	2.39	3.27	11.58						
	Total	17.21	2.11	4.00	15.25						

Notes:

	Table 3: All MAP Cases										
		average time taken (in months) for post-2015 cases from:									
	"Start" to "End"	Receipt of taxpayer's MAP request to "Start"	"Start" to Milestone 1	Milestone 1 to "End'							
	Column 1	Column 2	Column 3	Column 4							
Total Average Time	11.92	5.64	3.70	15.52							
Notes:	•	<u> </u>									