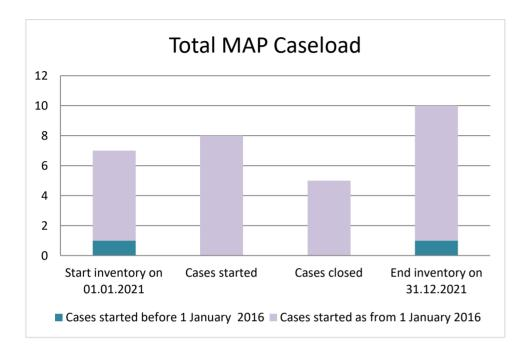
Bulgaria



Cases started before 1 January 2016	2021 Start inventory	Cases started	Cases closed	2021 End inventory	
Transfer pricing cases	0	0	0	0	
Other cases	1	0	0	1	

Cases started as from 1 January 2016	2021 Start inventory	Cases started	Cases closed	2021 End inventory
Transfer pricing cases	1	5	3	3
Other cases	5	3	2	6

Average time needed to close MAP cases

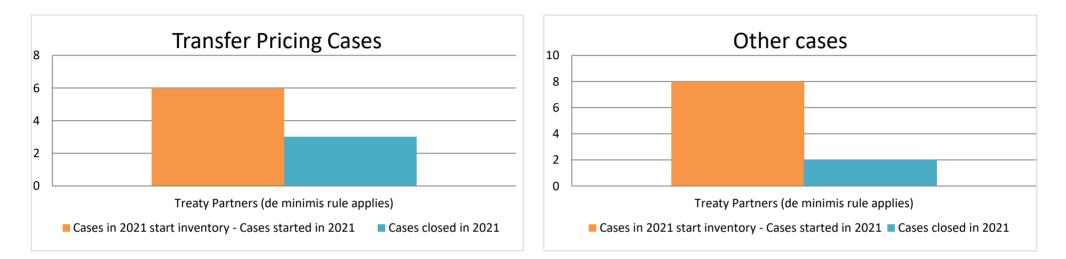
Cases started before 1 January 2016	Average time
Transfer pricing cases	n.a.
Other cases	n.a.

Cases started as from 1 January 2016	Start to End	Receipt to Start	Start to Milestone 1	Milestone 1 to End	
Transfer pricing cases	1.32	2.53	n.a.	n.a.	
Other cases	10.83	1.15	4.46	6.38	

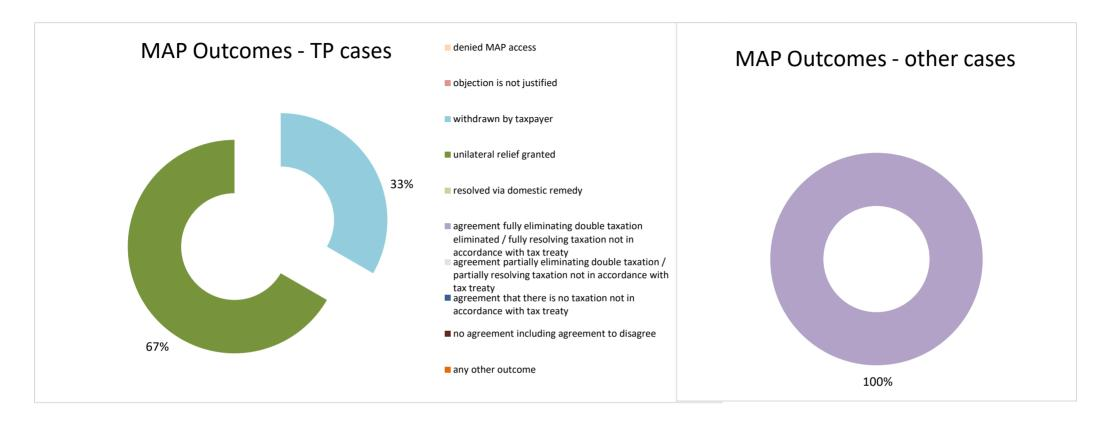
Note: the average times to close MAP cases that started as from 1 January 2016 were computed according to the MAP statistics reporting framework available at http://www.oecd.org/tax/dispute/mutual-agreement-procedure-statistics-reporting-framework.pdf

Overview of MAP partners (only for cases started as from 1 January 2016)

Note: the MAP cases started before 1 January 2016 and closed in 2021 are not shown in these graphs



The label "Treaty Partners (de minimis rule applies)" applies to treaty partners with which the number of cases in start inventory plus the number of cases started is less than 5. The relevant MAP statistics are aggregated under this category.



Cases closed by outcome	denied MAP access	objection is not justified	withdrawn by taxpayer	unilateral relief granted	resolved via domestic remedy	resolving taxation not in accordance with	eliminating double taxation / partially resolving	agreement that there is no taxation not in accordance with tax treaty	no agreement including agreement to disagree	any other outcome	Total
Transfer pricing cases (all)	0	0	1	2	0	0	0	0	0	0	3
Cases started before 1 January 2016	0	0	0	0	0	0	0	0	0	0	0
Cases started as from 1 January 2016	0	0	1	2	0	0	0	0	0	0	3
Other cases (all)	0	0	0	0	0	2	0	0	0	0	2
Cases started before 1 January 2016	0	0	0	0	0	0	0	0	0	0	0
Cases started as from 1 January 2016	0	0	0	0	0	2	0	0	0	0	2
All cases	0	0	1	2	0	2	0	0	0	0	5

				numbe	er of pre-201	16 cases clos	ed during the re	porting period b	y outcome:											
category of cases	no. of pre-2016 cases in MAP inventory on 1 January 2021	denied MAP access	objection is not justified	withdrawn by taxpayer	relief	resolved via domestic remedy	taxation / fully resolving	partially resolving taxation not in	agreement that there is no taxation not in accordance with tax treaty	no agreement including agreement to disagree	outcome	no. of pre- 2016 cases remaining in on MAP inventory on 31 December 2021	average time taken (in months) for closing pre- 2016 cases during the reporting period							
Column 1	Column 2	Column 3	Column 4	Column 5	Column 6	Column 7	Column 8	Column 9	Column 10	Column 11	Column 12	Column 13	Column 14							
Attribution/ Allocation	0	0	0	0	0	0	0	0	0	0	0	0	n.a.							
Others	1	0	0	0	0	0	0	0	0	0	0	1	n.a.							
Total	1	0	0	0	0	0	0	0	0	0	0	1	n.a.							
and counting o	f MAP cases	A MAP case Authorities i made under	e is consider involved the r the EU Arbi	ed a case aris request has b itration Conve	ing from a re een made. A ntion. The av	equest made b MAP case for verage time tal	y a person pursu r this purpose is r	ant to the MAP p not considered to by aggregating th	rovisions of a tax include a reques ne number of mo											

Row 1 Row 2 Row 3

Annex B MAP Statistics Reporting for the 2021 Reporting Period (1 January 2021 to 31 December 2021) for Attribution/Allocation Cases

					Table 1: A	Attribution / A	location MA	P Cases						
				number of post-2015 cases closed during the reporting period by outcome:										
	Treaty Partner	no. of post- 2015 cases in MAP inventory on 1 January 2021	no. of post- 2015 cases started during the reporting period	denied MAP access	objection is not justified	withdrawn by taxpayer	unilateral relief granted	domestic remedy	agreement fully eliminating double taxation eliminated / fully resolving taxation not in accordance with tax treaty	agreement partially eliminating double taxation / partially resolving taxation not in accordance with tax treaty	that there is no taxation not in	agreement to	any other outcome	no. of post- 2015 cases remaining ir MAP inventor on 31 December 2021
	Column 1	Column 2	Column 3	Column 4	Column 5	Column 6	Column 7	Column 8	Column 9	Column 10	Column 11	Column 12	Column 13	Column 14
1	Treaty Partners (de minimis rule applies)	1	5	0	0	1	2	0	0	0	0	0	0	3
	Total	1	5	0	0	1	2	0	0	0	0	0	0	3
Ν	Notes:													

Annex B MAP Statistics Reporting for the 2021 Reporting Period (1 January 2021 to 31 December 2021) for other Cases

						Table 2: Ot	her MAP Ca	ses						
						1	number of po	st-2015 case	es closed during the	e reporting period by o	outcome			
	Treaty Partner	no. of post- 2015 cases in MAP inventory on 1 January 2021	no. of post- 2015 cases started during the reporting period	denied MAP access	objection is not justified	withdrawn by taxpayer	unilateral relief granted	resolved via domestic remedy	fully resolving	resolving taxation	agreement that there is no taxation not in accordance with tax treaty	agreement to	any other outcome	no. of post-2015 cases remaining in MAP inventory on 31 December 2021
	Column 1	Column 2	Column 3	Column 4	Column 5	Column 6	Column 7	Column 8	Column 9	Column 10	Column 11	Column 12	Column 13	Column 14
Row 1	Treaty Partners (de minimis rule applies)	5	3	0	0	0	0	0	2	0	0	0	0	6
	Total	5	3	0	0	0	0	0	2	0	0	0	0	6
	Notes:													

		Table 1: Attribution / Allocation MAP Cases												
			average time taken (in months) for post-2015 cases from:											
	Treaty Partner	"Start" to "End"	Receipt of taxpayer's MAP request to "Start"	"Start" to Milestone 1	Milestone 1 to "End"									
	Column 1	Column 2	Column 3	Column 4	Column 5									
Row 1	Treaty Partners (de minimis rule applies)	1.32	2.53	n.a.	n.a.									
	Total	1.32	2.53	n.a.	n.a.									
	Notes:													

		Table 2: Other MAP Cases										
		average time taken (in months) for post-2015 cases from:										
	Treaty Partner	"Start" to "End"	Receipt of taxpayer's MAP request to "Start"	"Start" to Milestone 1	Milestone 1 to "End"							
	Column 1	Column 2	Column 3	Column 4	Column 5							
w 1	Treaty Partners (de minimis rule applies)	10.83	1.15	4.46	6.38							
	Total	10.83	1.15	4.46	6.38							
	Notes:	·										

Annex B MAP Statistics Reporting for the 2021 Reporting Period (1 January 2021 to 31 December 2021) for all Cases

			Table 3: All MAP Cases										
			average time taken (in months) for post-2015 cases from:										
		"Start" to "End"	Receipt of taxpayer's MAP request to "Start"	"Start" to Milestone 1	Milestone 1 to "End"								
		Column 1	Column 2	Column 3	Column 4								
Row 1	Total Average Time	5.12	1.98	4.46	6.38								
	<u>Notes:</u>												