

PROGRAMME FOR INTERNATIONAL STUDENT ASSESSMENT (PISA) RESULTS FROM PISA 2015 FINANCIAL LITERACY

SPAIN

The PISA 2015 assessment of financial literacy was the second of its kind. The results show the extent to which 15-year-old students have the financial knowledge and skills needed to make a successful transition from compulsory schooling into higher education, employment or entrepreneurship. For many 15-year-olds, finance is part of everyday life, as they are already consumers of financial services, such as bank accounts, and earn money from formal or informal small jobs. As they near the end of compulsory education, students will face complex and challenging financial choices, including whether to continue with formal education and, if so, how to finance such study.

Students in Spain score below the average of the 10 OECD countries and economies that were assessed in financial literacy in 2015 [Figure IV.3.2].

Some 25% of students in Spain do not reach the baseline level of proficiency (Level 2) in financial literacy (compared to 22% on average across participating OECD countries and economies) [Table IV.3.2]. At best, these students can identify common financial products and terms, recognise the difference between needs and wants, and make simple decisions on everyday spending in contexts that they are likely to have experienced personally. For instance, students performing below Level 2 in financial literacy can, at best, answer a question like INVOICE – Question 1 (available at <u>http://www.oecd.org/pisa/test</u>), which asks them to recognise the purpose of an everyday financial document, such as an invoice.

Some 6% of students in Spain are top performers in financial literacy [Table IV.3.2], meaning that they are proficient at Level 5 (compared to 12% on average across participating OECD countries and economies). These students can analyse complex financial products, solve non-routine financial problems and show an understanding of the wider financial landscape. For instance, students performing at Level 5 are able to answer a question like BANK ERROR – Question 1 (available at <u>http://www.oecd.org/pisa/test</u>), which asks them to identify and respond appropriately to a financial scam e-mail message.

Some 52% of 15-year-old students in Spain have a bank account. These students score 28 points higher in financial literacy than students of similar socio-economic status who do not hold a bank account [Table IV.5.8 and Table IV.5.13].

In Spain, students' financial literacy is associated with understanding the value of saving money. Students in Spain who perform at Level 4 or 5 were more likely than low-performing students to report that they would save to buy an item for which they did not have sufficient money rather than to report that they would buy the item anyway, after accounting for student characteristics and performance in mathematics and reading [Table IV.6.3].

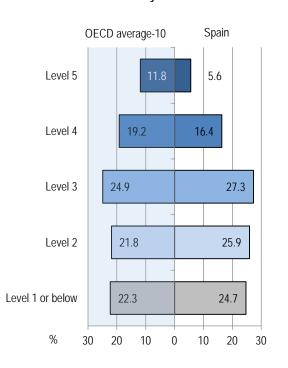
Financial literacy is also associated with understanding the importance of investing in human capital. Students in Spain who perform at Level 5 were more likely than low-performing students to report that they expect to complete university education, after accounting for student characteristics and performance in mathematics and reading [Table IV.6.9].

PISA defines financial literacy as "...knowledge and understanding of financial concepts and risks, and the skills, motivation and confidence to apply such knowledge and understanding in order to make effective decisions across a range of financial contexts, to improve the financial well-being of individuals and society, and to enable participation in economic life".

For a full explanation, see the <u>PISA 2015 Assessment and Analytical Framework</u>.

Performance in financial literacy

Students at each level of proficiency in financial literacy



	Mean	Range	Percentage of students	
	score	of ranks	Below Level 2	Level 5
OECD avg-10	489		22.3	11.8
B-S-J-G (China)	566	1 - 1	9.4	33.4
Belgium (Flemish)	541	2 - 3	12.0	24.0
Canadian provinces	533	2 - 3	12.7	21.8
Russia	512	4 - 5	10.9	10.5
Netherlands	509	4 - 6	19.2	17.5
Australia	504	5 - 6	19.7	15.4
United States	487	7 - 9	21.6	10.2
Poland	485	7 - 9	20.1	8.0
Italy	483	7 - 9	19.8	6.5
Spain	469	10 - 10	24.7	5.6
Lithuania	449	11 - 12	31.5	3.7
Slovak Republic	445	11 - 12	34.7	6.3
Chile	432	13 - 13	38.1	3.1
Peru	403	14 - 14	48.2	1.2
Brazil	393	15 - 15	53.3	2.6
Brazil	393	15 - 15	53.3	

Mean performance in financial literacy

stace Dartner countries and economics are marked in blue

Notes: Partner countries and economies are marked in blue.

"Canadian provinces" refers to the seven provinces in Canada that participated in the PISA 2015 financial literacy assessment: British Columbia, Manitoba, New Brunswick, Newfoundland and Labrador, Nova Scotia, Ontario and Prince Edward Island. B-S-J-G (China) refers to the four PISA-participating China provinces and municipalities: Beijing, Shanghai, Jiangsu and Guangdong. *Countries and economies are ranked in descending order of mean score.*

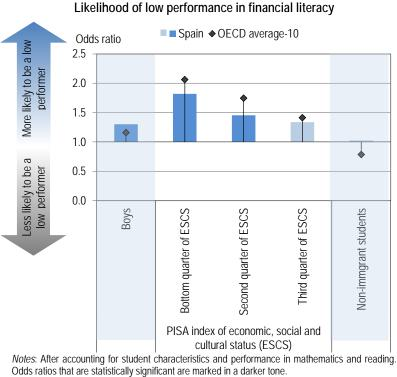
Source: OECD, PISA 2015 Database, Table IV.3.2.

- Students in Spain score below the average of the 10 OECD countries and economies that were assessed in financial literacy in 2015 [Figure IV.3.2]. With a mean score of 469 points, Spain ranks 10th among all 15 participating countries and economies [Figure IV.3.3].
- Spain declined somewhat in mean performance between 2012 and 2015 (with a mean score of 484 in 2012) [Table IV.3.1]. During the same period, the share of students in Spain who perform below Level 2 increased by 8 percentage points [Table IV.3.6]. However, changes in financial literacy performance over time should be interpreted with caution due to changes in test administration.
- Spain collected subnational-level data in financial literacy for the Basque Country, whose mean score is not statistically different from the national average [Table IV.4.4].

Student performance in financial literacy in comparison with performance in reading and mathematics

- In Spain, financial literacy is correlated with mathematics and reading performance. Around 58% of the financial literacy score reflects skills that can be measured in the mathematics and/or reading assessments (the OECD average is 62%), while 42% of the score reflects factors that are uniquely captured by the financial literacy assessment, and may reflect distinct associations of individual and school-level determinants with financial literacy skills.
- Students in Spain perform worse in financial literacy than students around the world who perform similarly in mathematics and reading [Table IV.3.11]. This suggests that students could be helped in using the skills widely taught in school to attain higher levels of financial literacy.

How performance varies across student characteristics



Source: OECD, PISA 2015 Database, Table IV.4.25a.

- In Spain, girls perform better than boys in financial literacy, on average [Table IV.4.5], and there are more boys than girls among low performers [Table IV.4.7].
- Some 9% of the variation in student performance in financial literacy in Spain is associated with socio-economic status (10% on average across OECD countries and economies) [Table IV.4.12].
- Socio-economically advantaged students (those in the highest 25% of socio-economic status) score 79 points higher in financial literacy than disadvantaged students (those in the lowest 25% of socio-economic status) (OECD average difference: 89 score points) [Table IV.4.11].
- Disadvantaged students are 82% more likely than advantaged students to perform below Level 2 in financial literacy, after accounting for student characteristics and performance in mathematics and reading [Table IV.4.25a]. Advantaged students in Spain perform at about the same level (508 score points) as students in the third quartile of socio-economic status on average across OECD countries and economies (501 score points) [Table IV.4.11].
- Some 11% of students who participated in the 2015 financial literacy assessment in Spain are foreign-born or have foreign-born parents (OECD average: 13%) [Table IV.4.17]. Students in Spain without an immigrant background score 33 points higher in financial literacy than students who are foreign-born or have foreign-born parents. This difference is 19 score points when considering students of similar socio-economic status (OECD average: 26 score points) [Table IV.4.18].

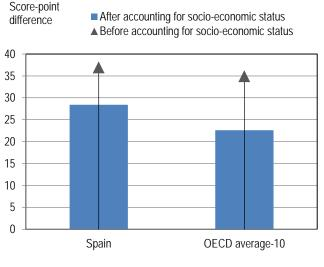
Formal financial education

- In Spain, financial education topics were incorporated into the primary education curriculum in 2014 as part of social sciences, and in the first year of upper secondary education (fourth year of the *Educación Secundaria Obligatoria*) as part of economics. Economics is offered only to students choosing a general/academic path and is optional for those students. All education administrations have included the subject of economics in their offerings, and almost all have integrated all the content described in the national legislation.
- Since 2010/11, in parallel with the revision of the curriculum, the Bank of Spain and the Securities and Exchange Commission have been implementing a financial education programme in schools within the scope of the national strategy for financial education. Schools participate on a voluntary basis and teachers can use resources available on line (gepeese.es). This programme was evaluated in 2015 in the Madrid region, and the results show that the programme increased financial knowledge among participating 15-year-old students by between one-fourth and one-third of a standard deviation (Hospido, L., E. Villanueva and G. Zamarro [2015], "Finance For All: The Impact of financial literacy training in compulsory secondary education in Spain", Banco de España, Documentos de Trabajo, N.º 1502, 2015).

Students' experience with money and their financial literacy

- In Spain, 52% of 15-year-old students have a bank account (OECD average: 56%) [Table IV.5.8].
- The prevalence of holding a basic financial product is in line with the access to financial products and services in the population more generally (85% of 15-24 year-olds and 99% of 25-64 year-olds have an account at a formal financial institution) [Table IV.3.12].
- Students in Spain who hold a bank account score 37 points higher in financial literacy than students who do not, and 28 points higher after accounting for socio-economic status [Table IV.5.13].
- In Spain, socio-economically advantaged students are more than twice as likely as disadvantaged students to hold a bank account [Table IV.5.11].

Score-point difference between students who hold a bank account and students who do not



Note: All differences in this figure are statistically significant. Source: OECD, PISA 2015 Database, Figure IV.5.5.

- Some 79% of students in Spain receive gifts of money from friends or relatives, 38% receive pocket money (with or without having to do chores at home), 25% earn money from occasional informal jobs, such as babysitting or gardening, and 23% earn money from working outside school hours (e.g. a holiday job or part-time work) [Table IV.5.15].
- Socio-economically advantaged students in Spain are 40% less likely than disadvantaged students to earn money from working outside school hours (e.g. a holiday job, part-time work) [Table IV.5.16c].
- Across all participating countries and economies, only students performing at Level 4 or above can answer a question like **PAY SLIP** Question 1 (available at http://www.oecd.org/pisa/test), which asks them to identify the net salary on a pay slip.
- Some 78% of students in Spain discuss money matters with their parents at least once a month [Table IV.5.1]. In Spain, the frequency of discussing money matters with parents is not associated with students' financial literacy [Table IV.5.5].

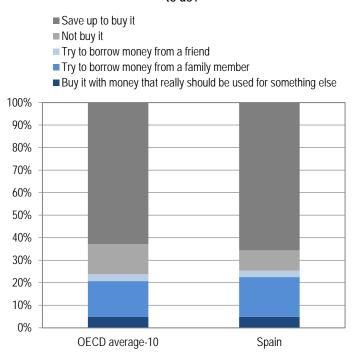
Legal framework for young people's access to financial products

- In Spain, minors may open and operate a current or savings account only with the consent of parents or a legal representative.
- In Spain, minors over 14 may be supplementary cardholders of debit and prepaid cards, but the main cardholder must be a parent/legal representative. Minors may also be restricted in the operations that they can conduct with these cards.

 $4 \odot OECD$

Students' financial literacy, behaviour and expectations

If you don't have enough money to buy something you really want (e.g. an item of clothing, sports equipment) what are you most likely to do?



In Spain, 66% of students reported that they would save if they want to buy something for which they do not have enough money (OECD average: 63%) [Table IV.6.1].

- Some 50% of students in Spain reported that they save each week or month, 23% save only when they have money to spare, and 19% save only when they want to buy something. Few students (4%) reported that they do not save any money [Table IV.6.4].
- Students in Spain who perform at Level 2 or 3 were more than three times as likely as students who perform at or below Level 1 to report that they would save to buy an item for which they did not have enough money rather than to report that they would buy the item anyway, after accounting for student characteristics and performance in mathematics and reading [Table IV.6.3].

- Source: OECD, PISA 2015 Database, Figure IV.6.1.
- Students in Spain who perform at Level 5 were more than three times as likely as students performing at or below Level 1 to report that they expect to complete university education, after accounting for student characteristics and performance in mathematics and reading [Table IV.6.9].

What results from the PISA 2015 financial literacy assessment imply for policy

From buying mobile phone credit to deciding how to spend pocket money, young people commonly take financial decisions. Fifteen-year-olds are starting to encounter situations where they need to set their spending priorities, be aware of ongoing costs, and be alert to potential scam. They will soon have to take decisions with long-term financial consequences.

The PISA 2015 financial literacy assessment highlights some general policy suggestions for all the countries and economies participating in PISA, including:

- Address the needs of low-performing students.
- Tackle socio-economic inequalities early on.
- Provide equal opportunities for learning to boys and girls.
- Help students make the most of available learning opportunities at school.
- Target parents at the same time as young people.
- Provide young people with safe opportunities to learn by experience outside of school.
- Evaluate the impact of initiatives in and outside of school.

What is PISA?

The Programme for International Student Assessment (PISA) is a triennial survey that assesses the readiness of 15-year-old students for life beyond compulsory education by collecting and analysing test and questionnaire data about students' knowledge, skills and the context in which they live and learn. It thus provides a comprehensive set of cross-country comparative data that policy makers and other stakeholders can use to make evidence-based decisions.

Key features of the PISA 2015 assessment of financial literacy

The PISA 2015 assessment of financial literacy was the second of its kind. Fifteen countries and economies participated in the 2015 assessment, including 10 OECD countries and economies: Australia, the Flemish Community of Belgium, seven provinces in Canada (British Columbia, Manitoba, New Brunswick, Newfoundland and Labrador, Nova Scotia, Ontario and Prince Edward Island), Chile, Italy, the Netherlands, Poland, the Slovak Republic, Spain and the United States; and five partner countries and economies: Brazil, four provinces/municipalities in China (Beijing, Shanghai, Jiangsu, Guangdong), Lithuania, Peru and the Russian Federation. Eight countries/economies participated in both the 2012 and 2015 assessments: Australia, the Flemish Community of Belgium, Italy, Poland, the Russian Federation, the Slovak Republic, Spain and the United States.

The assessment

- Financial literacy was assessed through a computer-based test. Students assessed in financial literacy also completed the assessments of mathematics, reading and science.
- Test questions were a mixture of multiple-choice questions and those requiring students to construct their own responses. The items were organised in groups based on a passage setting out a real-life situation. Sample items can be explored on line at http://www.oecd.org/pisa/test.
- Students who sat the assessment of financial literacy also answered questions about their experience with money, as well as the PISA student questionnaire about themselves, their homes, and their school and learning experiences. School principals completed a questionnaire that covered the school system and the learning environment.

The students

- Among the students who participated in the core PISA 2015 assessment of science, reading and mathematics, a subsample of students was randomly selected to sit the financial literacy test. In general, about 11 students were chosen at random in each participating school to sit the financial literacy assessment; the financial literacy assessment was conducted in a separate session after the core assessment. This is different from the sample design adopted in 2012, when, in sampled schools, two separate student samples sat the financial literacy test and the core PISA assessment.
- Around 48 000 students were assessed in financial literacy in 2015, representing about 12 million 15-year-olds in the schools of the 15 participating countries and economies.
- In Spain, 6 736 students completed the PISA 2015 assessment; of these, 1 750 students were assessed in financial literacy.

This work is published under the responsibility of the Secretary-General of the OECD. The opinions expressed and arguments employed herein do not necessarily reflect the official views of OECD member countries.

This document and any map included herein are without prejudice to the status of or sovereignty over any territory, to the delimitation of international frontiers and boundaries and to the name of any territory, city or area.

Contacts:

Andreas Schleicher Director Directorate for Education and Skills

Andreas.SCHLEICHER@oecd.org Telephone: +33 6 07 38 54 64 Flore-Anne Messy Head of the Financial Affairs Division Directorate for Financial and Enterprise Affairs

Flore-Anne.MESSY@oecd.org Telephone: +33 1 45 24 96 56



For more information on PISA and to access the full set of PISA 2015 results, visit: <u>www.oecd.org/pisa</u> For more information on the OECD work on financial education, visit: <u>www.financial-education.org</u>