

## Series on Testing and Assessment No. 297

# Customisation Opportunities of IUCLID for the Management of Chemical Data – 3rd edition



Please cite this publication as:
OECD (2023), Customisation Opportunities of IUCLID for the Management of Chemical Data – 3rd edition, OECD Series on Testing and Assessment, No. 297, OECD Publishing, Paris, <a href="https://oe.cd/iuclid">https://oe.cd/iuclid</a> .

© Photo credits: Cover: Egorov Artem/Shutterstock.com

#### © OECD 2023

Applications for permission to reproduce or translate all or part of this material should be made to: Head of Publications Service, RIGHTS@oecd.org, OECD, 2 rue André-Pascal, 75775 Paris Cedex 16, France

### About the OECD

The Organisation for Economic Co-operation and Development (OECD) is an intergovernmental organisation in which representatives of 38 industrialised countries in North and South America, Europe and the Asia and Pacific region, as well as the European Commission, meet to coordinate and harmonise policies, discuss issues of mutual concern, and work together to respond to international problems. Most of the OECD's work is carried out by more than 200 specialised committees and working groups composed of member country delegates. Observers from several countries with special status at the OECD, and from interested international organisations, attend many of the OECD's workshops and other meetings. Committees and working groups are served by the OECD Secretariat, located in Paris, France, which is organised into directorates and divisions.

The Environment, Health and Safety Division publishes free-of-charge documents in twelve different series: Testing and Assessment; Good Laboratory Practice and Compliance Monitoring; Pesticides; Biocides; Risk Management; Harmonisation of Regulatory Oversight in Biotechnology; Safety of Novel Foods and Feeds; Chemical Accidents; Pollutant Release and Transfer Registers; Emission Scenario Documents; Safety of Manufactured Nanomaterials; and Adverse Outcome Pathways. More information about the Environment, Health and Safety Programme and EHS publications is available on the OECD's World Wide Web site (www.oecd.org/chemicalsafety/).

This publication was developed in the IOMC context. The contents do not necessarily reflect the views or stated policies of individual IOMC Participating Organizations.

The Inter-Organisation Programme for the Sound Management of Chemicals (IOMC) was established in 1995 following recommendations made by the 1992 UN Conference on Environment and Development to strengthen co-operation and increase international co-ordination in the field of chemical safety. The Participating Organisations are FAO, ILO, UNDP, UNEP, UNIDO, UNITAR, WHO, World Bank and OECD. The purpose of the IOMC is to promote co-ordination of the policies and activities pursued by the Participating Organisations, jointly or separately, to achieve the sound management of chemicals in relation to human health and the environment.



### **Foreword**

The Organisation for Economic Co-operation and Development (OECD) member countries, the European Commission, partner countries and other stakeholders including international organisations, industry, and non-governmental organisations work together in the OECD chemicals safety programme<sup>1</sup> to develop and co-ordinate activities on chemical safety and biosafety on an international basis. The Chemicals and Biotechnology Committee manages this work<sup>2</sup>. In order to achieve efficiencies in chemical management, part of this work is dedicated to the development and/or promotion of information technology systems, including the software application, IUCLID (International Uniform Chemical Information Database), of the European Chemicals Agency (ECHA).

In 1999, the OECD Task Force on Existing Chemicals, a subsidiary body of the then OECD Joint Meeting of the Chemicals Committee and Working Party on Chemicals, Pesticides and Biotechnology (Joint Meeting), recommended the use of the IUCLID software for the collection and distribution of data under the OECD High Production Volume (HPV) Chemicals Programme. The Joint Meeting established the IUCLID User Group Expert Panel (the Expert Panel) under the auspices of the OECD to oversee and provide a catalyst for further development of IUCLID and to identify world-wide IUCLID user needs, particularly those identified by users in regulatory settings. The European Commission, which owned IUCLID, committed to consult the Expert Panel on all further developments of IUCLID in order to assure full compatibility between the European Union programme on existing chemicals and that of the OECD.

The ownership of IUCLID was transferred to ECHA in 2008. ECHA, as the implementing body for a number of EU regulations and Directives, has the task to develop and maintain IUCLID and the underlying format in collaboration with the OECD.

After 2008, the IUCLID software was developed further to comply with the EU regulations, the OECD HPV Chemicals Programme, and with developments in international harmonisation, especially the OECD Harmonised Templates.

The version of the IUCLID software released in 2016 allows for greater customisation of IUCLID.

The IUCLID User Group Expert Panel developed this document in collaboration with ECHA to outline the possibilities for customising IUCLID for use in different jurisdictions and for extension and integration with other tools. This is the third edition of the document.

This document is published under the responsibility of the Chemicals and Biotechnology Committee of the OECD.

#### **Notes**

<sup>&</sup>lt;sup>1</sup> The OECD Environment, Health and Safety Programme [www.oecd.org/chemicalsafety/]

<sup>&</sup>lt;sup>2</sup> The mandate and name of the OECD Joint Meeting of the Chemicals Committee and Working Party on Chemicals, Pesticides and Biotechnology (Joint Meeting) was revised to become the OECD Chemicals and Biotechnology Committee (CBC). The change entered into force on 1 January 2021.

## **Modification history**

Edition	Date	Modification
1	February 2019	First edition of this document.
2	June 2021	1. Introduction
3	June 2023	2. IUCLID (what comes with IUCLID by default)  New information on the use of PostgreSQL  3. Management of the IUCLID format  Updated Figure 3.2. Process for defining a new Definition Provider, Working Context, and associated documents in the IUCLID format  4. Configuring IUCLID  Updated information on validation and reporting  Clarify the changes that can be made outside of format changes  New information on translation in reports  Updated information on the customisation of the web interface (new legal notice)  Updated information on filtering  5. System to system integration and the migration of data to IUCLID  New section on the Data Uploader  6. User stories about customisation  Updated Matrix view of the use of IUCLID in OECD countries  Updated User stories from Australia and New Zealand  7. Coordination of activities between the Expert Panel and ECHA to vet changes to the IUCLID formats  New section on the IUCLID Customisation Forum  Updated targeted yearly schedule for IUCLID (IUCLID CORE, DOMAIN and OECD) format changes  New information on possible document format changes between major versions  Updated schedule and text on coordination of activities for changes to the formats for specific legislations  All sections: Updated screenshots to more recent IUCLID version

## **Table of contents**

Foreword	4
Notes	4
Modification history	5
Abbreviations and acronyms	
Executive summary	11
1 Introduction	12
1.1. Objective of this document	12
1.2. Overview of IUCLID	12
1.3. Strength of Global harmonisation	13
Overview of the OECD Harmonised Templates for Reporting Chemical Test  Summaries (OHTs)	14
Notes	15
2 IUCLID (what comes with IUCLID by default)	16
2.1. Features of IUCLID	16
2.2. Organisation of the information in IUCLID	16
2.3. The IUCLID Working Context, Table of Contents and Dossiers	19
2.4. IUCLID and regulatory data submission	23
Note	24
3 Management of the IUCLID format	25
3.1. Introduction	25
3.2. Building blocks of the IUCLID format	27
3.2. Building blocks of the IUCLID format	

4	Configuring IUCLID	33
	4.1. IUCLID format (using ITEM)	36
	4.2. Validation	36
	4.3. Reporting	38
	4.4. Filtering	40
	4.5. Help System	42
	4.6. Multilingualism (data entry in multiple languages)	44
	4.7. Translation of the user interface and reports (internationalisation)	45
	4.8. Web interface	47
	Note	48
5	System to system integration and the migration of data to IUCLID	49
	5.1. The migration of non-IUCLID data to the IUCLID format	49
	5.2. Integrating with IUCLID and the IUCLID Public API	49
	5.3. Integrating with IUCLID using the IUCLID Extension Framework (IUCEF)	51
	5.4. Differences between the Public API and the extension API	52
	5.5. Examples of tools integrating with IUCLID.	52
6	User stories about customisation	56
	6.1. Overview of the use of IUCLID in OECD member countries	56
	6.2. ECHA	58
	6.3. Australia	61
	6.4. Canada	68
	6.5. New Zealand	69
7	OECD activities and procedures related to IUCLID	72
	7.1. The IUCLID Customisation Forum	72
	7.2. Overview of the collaboration of the OECD IUCLID Users Group Expert Panel and	70
	ECHA	
	7.3. Procedure of the OECD IUCLID Users Group Expert Panel	/3

7.4. Procedure for developing/revising the OECD Harmonised Templates	.73
7.5. Coordination of activities between the Expert Panel and ECHA to vet changes to the IUCLID formats	.74
7.6. Coordination of activities for changes to the formats for specific legislations	.76
Notes	.77
Glossary	.78
Tables	
Table 4.1. Scope of IUCLID configuration	34
Table 6.1. Matrix view of the use of IUCLID in OECD countries	56
Figures	
Figure 1.1. IUCLID in the scope of international cooperation regarding the management of chemicals	13
Figure 1.2. Interlinkage of tools developed to support chemical management in OECD countries	15
Figure 2.1. Main IUCLID entities and relationships (substance)	17
Figure 2.2. Example of the main IUCLID entities and relationships (for a main mixture/product and two components)	18
Figure 2.3. Organisation of the information in an IUCLID dossier	19
Figure 2.4. Substance-based view of a working context	20
Figure 2.5. Mixture-based view of a working context	20
Figure 2.6. Pre-defined TOC: The "Complete table of contents" view	21
Figure 2.7. Pre-defined TOC: View of all OHTs	22
Figure 2.8. Steps of the IUCLID dossier creation	22
Figure 2.9. REACH Inquiry notification dossier	23
Figure 2.10. IUCLID data submission, the review approach	24
Figure 2.11. IUCLID data submission, the collaborative approach	24
Figure 3.1. Representation of the hierarchy between Definition Providers	27
Figure 3.2. Process for defining a new Definition Provider, Working Context, and associated documents in the IUCLID format	30
Figure 3.3. Process for changing a regulatory-specific document	31
Figure 3.4. Major and minor changes to the IUCLID format and follow-up actions	32

Figure 4.1. Different scenarios for the customisation of the Validation Assistant	38
Figure 4.2. Process for writing and generating a customised report	40
Figure 4.3. Filter rule logic	41
Figure 4.4. Procedure to customise filtering	41
Figure 4.5. Example Help text for an IUCLID field	42
Figure 4.6. Display of Help Topic Window in the IUCLID web interface	42
Figure 4.7. Procedure to customise Help information as part of the IUCLID format specification	43
Figure 4.8. IUCLID functionalities manual	43
Figure 4.9. Display of Help information in IUCLID addressing the use of IUCLID for a specific purpose	44
Figure 4.10. Example of multilingual fields	45
Figure 4.11. Procedure to translate the IUCLID translatable elements	46
Figure 4.12. Example (proof-of-concept) translation of the IUCLID interface	47
Figure 4.13. Customisation of the top bar of the IUCLID web interface	48
Figure 4.14. Example of a Legal Notice	48
Figure 5.1. Public API	51
Figure 5.2. Extension API	52
Figure 6.1. Dossier header view in the web user interface	59
Figure 6.2. Validation Assistant report and sticky message	60
Figure 6.3. AICIS IT System components	62
Figure 6.4. Overview of AICIS portal forms	63
Figure 6.5. Reporting and publishing solution of New Zealand	71
Figure 7.1. OECD Harmonised Templates process	74
Figure 7.2. Targeted yearly schedule for IUCLID (IUCLID CORE, DOMAIN and OECD) format changes	75

## **Abbreviations and acronyms**

API Application Programming Interface

CLP Classification, Labelling and Packaging

EC European Commission

ECHA European Chemicals Agency

FTL FreeMarker Template Language

GHS Globally Harmonized System of Classification and Labelling of Chemicals

IMG IUCLID Management Group
ITEM IUCLID Template Manager

IUCEF IUCLID Extension Framework

IUCLID International Uniform Chemical Information Database

OECD Organisation for Economic Co-operation and Development

OHTs OECD Harmonised Templates for Reporting Chemical Test Summaries

(Q)SARs Quantitative Structure-Activity Relationships

REACH European Regulation on Registration, Evaluation, Authorisation and Restriction

of Chemicals

TGs (OECD) Test Guidelines

TOC Table of Contents

UI User interface

XML eXtensible Mark-up Language

## **Executive summary**

The IUCLID (International Uniform ChemicaL Information Database) can be customised to manage chemical data in different contexts and is a platform employing globally harmonised data elements pertinent to chemicals.

IUCLID, available for free download from the website of the European Chemicals Agency (ECHA), is a computer software used by regulatory bodies and industry to record, store, maintain and exchange data on chemicals. A variety of countries currently use IUCLID in various regulatory contexts.

ECHA develops and maintains the IUCLID software and the underlying format in collaboration with the OECD. This collaboration allows international experts to identify worldwide IUCLID user needs, particularly those identified by users in regulatory settings. IUCLID is part of an "ecosystem" of IT tools developed and promoted by the OECD and its member countries around common harmonised electronic formats, the OECD Harmonised Templates for Reporting Chemical Test Summaries (OHTs), to support regulatory activity on chemicals and data sharing.

The version of IUCLID software released in 2016 allows for greater configuration and for extension and integration with other tools. For example, the standard data elements can be extended to capture specific information for specific legislative data needs before they are added to the OHTs.

This document describes four main elements related to the customisation of IUCLID including how the IUCLID format can be configured and customised, the main IUCLID features and add-ons, integration with other systems and development of alternative user interfaces.

The document also outlines how customisation of these different elements requires different expertise and resources. It incorporates user stories regarding customisation of and data migration to IUCLID from ECHA, Australia, Canada, and New Zealand.

## 1 Introduction

#### 1.1. Objective of this document

The objective of this document is to outline what IUCLID (International Uniform ChemicaL Information Database) offers to regulatory bodies and industry as a key application to record, store, maintain and exchange data on chemicals.

IUCLID is currently used in a variety of countries and regulatory contexts. A central aspect of IUCLID is therefore the extent to which it is customisable and facilitates the management of chemical data across these different contexts. In outlining what IUCLID offers as an international chemicals management tool, this document focuses on describing the customisable features of IUCLID illustrated with real-life use cases. From this document, the reader should gain an understanding of how IUCLID can be adapted to different regulatory scenarios, what is involved in the customisation of IUCLID, what expertise is required, and where to find more detailed information.

There are four main elements to the customisation of IUCLID described in this document:

- the IUCLID format
- IUCLID's features and add-ons
- the integration of other systems with IUCLID
- the development of alternative user interfaces on top of IUCLID.

It is important to make a special note concerning the first of these elements: the IUCLID format, the specification and organisation of data elements in IUCLID. The IUCLID format has a crucial role in supporting the global harmonisation of data standards and data exchange and is the foundation for all the customisable elements of IUCLID listed above. The specification and organisation of some data elements in IUCLID come from the work of other entities to harmonise and/or define and manage data elements for specific types of information or purposes. The chief engine of the IUCLID format are data formats established by the Organisation for Economic Co-operation and Development (OECD). The purpose of these formats, the OECD Harmonised Templates for Reporting Chemical Test Summaries (OHTs), is to harmonise the reporting of chemical test summaries. Taking this into consideration, the document also describes the management and procedures surrounding the development of the OHTs as well as other parts of the IUCLID format.

#### 1.2. Overview of IUCLID

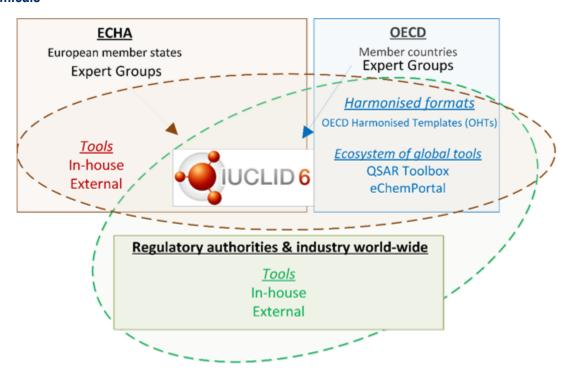
IUCLID is a software application designed to record, store, maintain and exchange data on the intrinsic and hazard properties of chemical substances or mixtures, as well as the uses of these substances and the associated exposure levels. It is a key software application for both regulatory bodies and the chemical

industry where it is used in the implementation of various regulatory programmes. Its principal function is to capture and make available data on chemicals, in a structured and harmonised way.

IUCLID supports international cooperation regarding the management of chemicals. Its format captures information complying with the reporting requirements of the OECD Test Guidelines, as well as other national/international methods used for chemical studies. The OECD Test Guidelines<sup>1</sup> play a role in the system of mutual acceptance of chemical safety data among OECD countries<sup>2</sup> which supports international harmonisation, reduction of duplicative testing of chemicals and the minimisation of barriers to trade.

The move to IUCLID version 6 (IUCLID 6) in 2016 introduced IUCLID as a platform allowing extensions and integrations with other tools in a way that is beneficial to experts using the format for their processes and analyses. The development of the application benefits from international input at the OECD.

Figure 1.1. IUCLID in the scope of international cooperation regarding the management of chemicals



#### 1.3. Strength of Global harmonisation

One of the great strengths of IUCLID is that it provides a platform and a process for global harmonisation of data elements pertinent to chemicals, thus providing a means to promote and support global data standards and data sharing. The standard IUCLID data elements can be extended for capturing information from new approach methodologies or non-standard data generation methods. This provides some flexibility for customisation of IUCLID for users who, for example, need to capture specific information before it has been added to the OHTs or have specific legislative data needs. A balance is required to ensure that the harmonisation strength of IUCLID is not diluted through too much individual customisation. The OECD IUCLID Users Group Expert Panel acts as a forum for discussion on proposed IUCLID customisations with a goal of promoting/sharing new templates and providing a means to move a customisation into the standard IUCLID data definition, where appropriate.

CUSTOMISATION OPPORTUNITIES OF IUCLID FOR THE MANAGEMENT OF CHEMICAL DATA – 3RD EDITION © OECD 2023

## 1.4. Overview of the OECD Harmonised Templates for Reporting Chemical Test Summaries (OHTs)

The OECD Harmonised Templates for Reporting Chemical Test Summaries (OHTs)<sup>3</sup> are standard data formats for reporting information on chemical properties or their effects on human health and the environment and to describe their use and related exposure to workers, consumers and the environment. They are usually designed to report test summaries related to a particular endpoint (e.g. chemical properties such as boiling point or water solubility, environmental characteristics such as biodegradation in soil or toxicity to fish, health features such as skin irritation or genetic toxicity) for studies conducted according to OECD Test Guidelines and other national and international methods. To date, over 120 OHTs cover physico-chemical properties, degradation and accumulation of chemical substances in soil, the water or air, toxicity to wildlife or human health, pesticide residue chemistry, analytical methods, efficacy, emissions from treated articles, intermediate effects, and information on chemical use and exposure.

The OHTs' specifications are used by chemical test specialists and information technology developers to identify the relevant elements and necessary data to include in the reporting of a chemical study summary in harmonised nomenclature. It also specifies the structure and format in which the information should be provided and exchanged.

The OHTs are available in a readable format (Word file) and include:

- structured elements (i.e. fields, picklist items, free text prompts, predefined tables and executive summaries)
- picklists for specific test guidelines which contain the most often cited guidelines
- help texts and guidance notes which explain what kind of data entry is expected in a given field.

Each template is associated with its corresponding XML Schema file (eXtensible Mark-up Language), an export format in a common computer language which facilitates the electronic exchange of data across different systems for data entry, storage and management. For example, IUCLID export files can be considered as a reference implementation of the OHT export format.

The data elements included in the OHTs are generally grouped as follows:

- Administrative data
- Data source
- Materials and methods
- Results and discussions
- Overall remarks, attachments
- · Applicant's summary and conclusion.

... and include generic elements for all OHTs:

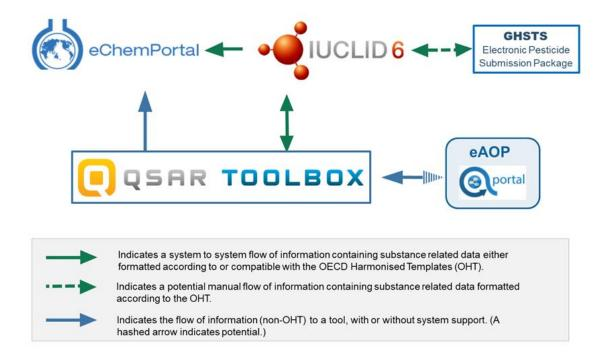
- Literature reference
- Test material information
- Reference substance
- Chemical inventory.

The OHTs should not be seen as constituting OECD data requirements. Different data elements may be relevant in different contexts, for example for the legislative requirements of different regulatory authorities. The OHTs are also not prescriptive as to how the fields are technically implemented. However, common

practices in chemical test reporting (use or compatibility with the harmonised and agreed upon data exchange format) allow for exchange of data.

OECD and its member countries have developed and promoted specific IT tools around these common harmonised electronic formats to build an "ecosystem of tools" to support regulatory activity on chemicals. This ecosystem of tools includes IUCLID, the OECD QSAR Toolbox, and eChemPortal (the Global Portal to Information on Chemical Substances)<sup>4</sup>. These tools can potentially be used by other systems employing the OHTs, expanding the ecosystem beyond the OECD context.

Figure 1.2. Interlinkage of tools developed to support chemical management in OECD countries



#### **Notes**

<sup>&</sup>lt;sup>1</sup> The OECD Test Guidelines [www.oecd.org/env/ehs/testing/oecdguidelinesforthetestingofchemicals.htm]

<sup>&</sup>lt;sup>2</sup> Mutual Acceptance of Data (MAD)
[http://www.oecd.org/env/ehs/mutualacceptanceofdatamad.htm]

<sup>&</sup>lt;sup>3</sup> The OECD Harmonised Templates for Reporting Chemical Test Summaries (OHTs) [www.oecd.org/ehs/templates]

<sup>&</sup>lt;sup>4</sup> Ecosystem of OECD supported or promoted tools [https://oe.cd/it-tools]

# 2 IUCLID (what comes with IUCLID by default)

#### 2.1. Features of IUCLID

IUCLID is made available, for free, from the IUCLID website (http://iuclid.eu/https://iuclid6.echa.europa.eu/).

IUCLID users can benefit from the following:

- off-the-shelf software: IUCLID 6 database, server (API) and web interface, available in Desktop and Server versions. IUCLID comes with an embedded Derby database but can also be used with an Oracle or PostgreSQL database. Examples of available features are: substance management, dossier creation and comparison, validation, printing, user and role management, report generation, basic searches.
- IUCLID 6 exchange format, which includes the OECD Harmonised Templates: https://iuclid6.echa.europa.eu/format
- Helpdesk support for the use of the IUCLID interface, independently of the context in which the
  tool is used, while questions on the use of IUCLID in a specific context are addressed by the
  relevant organisations: https://echa.europa.eu/contact
- maintenance service (bug fixes, improvements relevant for the whole user community, format update<sup>1</sup>)

Users can also benefit from new features, extensions, and add-ons developed by third parties:

- Text analytics (see section 5.5.2)
- Data Extractor (see section 5.5.2)
- Data Uploader (see section 5.5.2)
- Reporting modules (see section 4.3)
- Provider Agent submits data stored in IUCLID to the eChemPortal (see section 5.5.1).

#### 2.2. Organisation of the information in IUCLID

Information is structured in IUCLID according to the following concepts.

Data entry in IUCLID is done in entities and documents.

Entities are data elements that can be re-used and are usually managed in inventories, for example Substance entity, Legal Entity, Literature Reference entity. The information in IUCLID is also organised in documents that gather all relevant data fields for a specific type of information, for example classification and labelling or boiling point study summary.

Some entities can link to other entities and contain documents; this is the case of the main IUCLID entities, the *Substance*, *Mixture / Products*, and *Template* entities. In addition, a *Category* entity describes and references categories of substances or mixtures, and an *Article* entity contains information about manufactured articles.

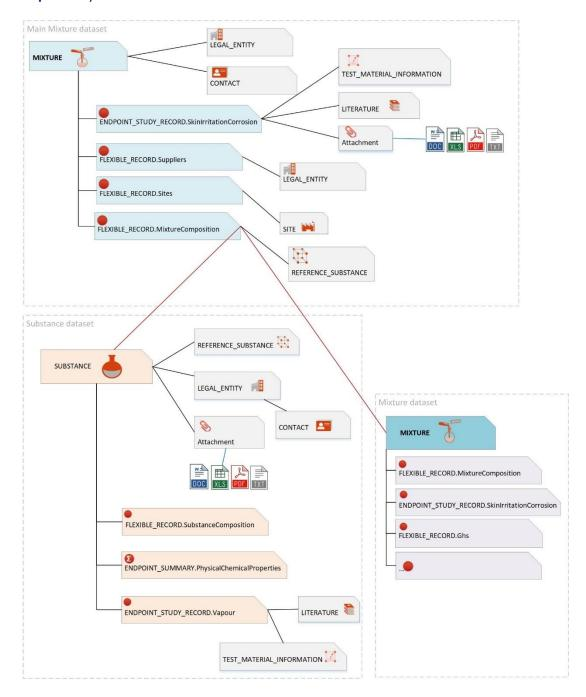
In the figure below, a substance is created and data relevant to this substance are entered in a series of linked documents and entities. The main chemical identifiers are stored in *Reference Substances* while the information on organisations or chemical companies are recorded in a *Legal Entity*.

LEGAL\_ENTITY Substance dataset \_= CONTACT SUBSTANCE REFERENCE\_SUBSTANCE FLEXIBLE RECORD.SubstanceComposition ENDPOINT\_SUMMARY.PhysicalChemicalProperties LITERATURE ENDPOINT\_STUDY\_RECORD.Vapour TEST\_MATERIAL\_INFORMATION Ø ENDPOINT\_STUDY\_RECORD.ShortTermToxicityToFish Attachment ENDPOINT STUDY RECORD. Hydrolysis FLEXIBLE\_RECORD.Ghs

Figure 2.1. Main IUCLID entities and relationships (substance)

The following figure represents the data organisation for a Mixture/Product.

Figure 2.2. Example of the main IUCLID entities and relationships (for a main mixture/product and two components)



When all the necessary data relevant for a specific (regulatory) context are available, they can be packaged in a read-only *Dossier*.

A *Dossier* is a write-protected copy of the data stored in a *Substance*, a *Category*, a *Mixture/Product* or an *Article*. The *Dossier* concept is detailed in the next section of this document (see section 2.3.4).

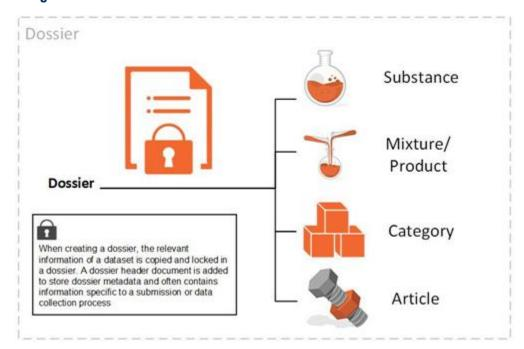


Figure 2.3. Organisation of the information in an IUCLID dossier

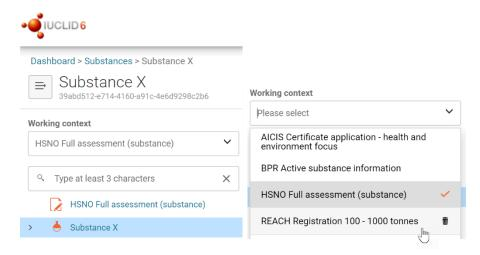
#### 2.3. The IUCLID Working Context, Table of Contents and Dossiers

For each Substance, Mixture/Product, Category and Article entity, there are a number of pre-defined Working Contexts' (see 3) which provide IUCLID users with a visual context for the preparation and management of their data. The Working Contexts:

- associate a unique Table of Contents (TOC) to the Working Context. The Table of Contents lists
  the information requirements for that Working Context by organising a view of IUCLID data
  according to a specific regulatory programme or data collection process.
- provide a unique sub-Table of Contents per component of a main entity, in order to provide a complete view of the information requirements and to visualise all the data provided in Substance or Mixture datasets used as children of a main Substance or Mixture
- provide a unique dossier header for that Working Context (if a *Dossier* can be generated) which contains a relevant set of fields to be completed prior to the submission of data
- can also provide simplified views of documents and entities (so-called custom documents and entities) limited to regulatory-specific set of fields to complete.

#### 2.3.1. Example of viewing a Substance-based Working Context and TOC

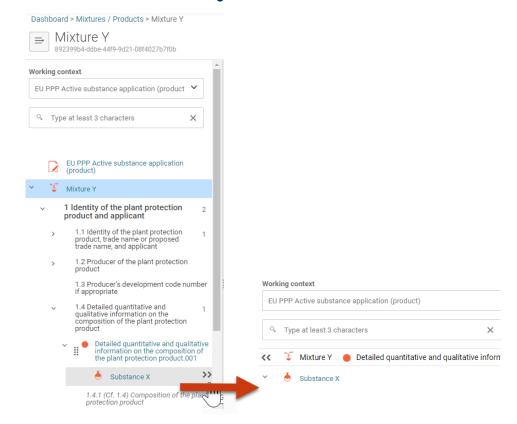
Figure 2.4. Substance-based view of a working context



Source: Screenshots of IUCLID 6 6.27.2 build: 10/11/2022

#### 2.3.2. Example of viewing a Mixture-based Working Context and TOC

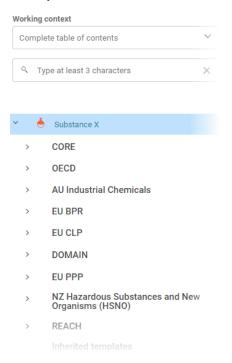
Figure 2.5. Mixture-based view of a working context



#### 2.3.3. Complete table of contents

The user can choose to view a generic list of all the available structured information that is supported with the IUCLID format, the "Complete table of contents", in order to manage the information in a way that is independent of a given regulatory context or data collection process and only focused on the type of information maintained in the system.


Figure 2.6. Pre-defined TOC: The "Complete table of contents" view



Source: Screenshots of IUCLID 6 6.27.2 build: 10/11/2022

In the view below, all OHTs, managed at the OECD level, will appear under the node "OECD" of the "Complete table of contents".

Figure 2.7. Pre-defined TOC: View of all OHTs



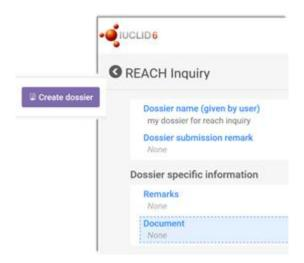
Source: Screenshots of IUCLID 6 6.27.2 build: 10/11/2022

#### 2.3.4. Dossiers

As mentioned, the Working Context not only provides IUCLID users with a way to display the relevant TOC but also, if relevant, to create IUCLID Dossiers containing this information.

The user may enter additional administrative data related to the dossier in the "dossier header" associated with the selected TOC. The following screenshot displays the steps of the IUCLID dossier creation in which the user has selected a Working Context and enters the additional information in the corresponding dossier header.

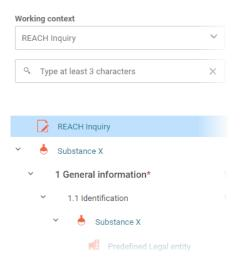
Figure 2.8. Steps of the IUCLID dossier creation



Source: Screenshots of IUCLID 6 4.14.1. build: 24/04/2020

Once created, the dossier displays the relevant IUCLID data in a context-specific way. As an example, a REACH Inquiry dossier is represented below.

Figure 2.9. REACH Inquiry notification dossier



Source: Screenshots of IUCLID 6 6.27.2 build: 10/11/2022

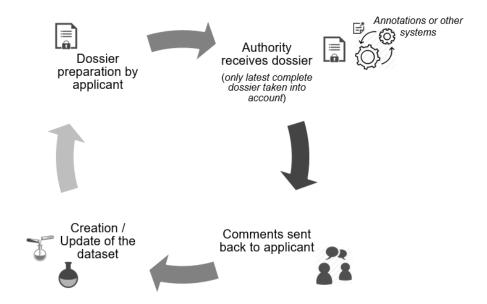
#### 2.4. IUCLID and regulatory data submission

IUCLID is a tool that supports chemical data management and exchange of this information in regulatory contexts. One of the main use cases is the transfer of information from the data provider to the organisation requiring the data to be provided. Typically, a *Dossier* is used to submit data to a regulatory authority to satisfy a legal obligation arising from a legislation, for example the European Union regulation for the Registration, Evaluation, Authorisation and Restriction of Chemicals (REACH).

Two different approaches can be defined in order to describe the IUCLID data flow between the data providers and the receiving organisations:

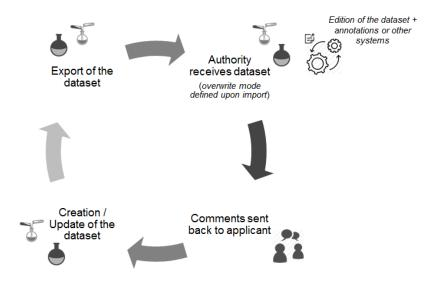
1. The review approach: In this first approach, the data provider submits the data to the regulatory organisation which oversees the review and evaluation of the submitted information. If some elements need to be corrected or new data must be submitted, the regulatory organisation asks the data provider to send an update of the initial submission. In this case, management of the submission content is the responsibility of the data provider. On the authority side, the data collected are processed and reviewed using IUCLID features, such as data aggregation, in combination with other tools and data sources.

Figure 2.10. IUCLID data submission, the review approach



2. The collaborative approach: In the second approach, the regulatory organisation manages the data and combines different sources of information into its repository of chemicals information. The data provider can submit data that then are reviewed and added by the regulatory experts into a main chemical dataset that they maintain.

Figure 2.11. IUCLID data submission, the collaborative approach



#### **Note**

<sup>&</sup>lt;sup>1</sup> For more information on IUCLID and OECD formats, refer to Management of the IUCLID format, in this document.

## **3** Management of the IUCLID format

#### 3.1. Introduction

A fundamental aspect of the IUCLID application is the format of the chemical data. The format is managed by a dedicated tool: The IUCLID Template Manager (ITEM). The structure of the IUCLID format is based on the level of harmonisation that has been reached internationally at the level of the OECD, as well as between regulatory programmes. The management of the IUCLID format reflects this structure, which means that each level of harmonisation is defined by a chief provider of its format, and as such is known as a *Definition provider*. The definition provider is responsible for managing the IUCLID format as well as the business processes for changing the format for which it provides the definition. One of the key elements assigned to a definition provider is the IUCLID *document* where chemical data are entered, such as endpoint study records, the substance composition, etc.

#### 3.1.1. Definition Providers

The main Definition Providers are the OECD, (IUCLID) Domain and (IUCLID) CORE, in which agreement has been reached across regulatory jurisdictions or programmes as to what data are required under these definitions. There are also additional definition providers of the IUCLID format, which reflect an individual regulatory programme such as the EU REACH regulation. All elements of the IUCLID format are grouped under and assigned to one of these Definition Providers types:

- OECD: This Definition Provider includes all the OECD Harmonised templates (OHTs) which cover the following areas:
  - Study summaries (based on the requirements of the OECD test guidelines or other recognised testing protocols)
  - Substance information (e.g. reference substance containing the main substance identifiers)
  - Uses and exposure information
  - Annotations (to store the outcome of an assessment of the available data).
- DOMAIN: In IUCLID there is a distinction between documents and entities which are independent elements that can be managed in inventories. In IUCLID, the following entities are provided in the DOMAIN Definition Provider: Substance, Mixture/Product, Article, Legal Entity, Site, Template, Reference Substance, Literature Reference, Chemical Inventory, Annotations, Contact, Category.
- CORE: The elements of the IUCLID format stored under this Definition Provider have been
  developed as part of the IUCLID project and have been agreed at the level of the OECD IUCLID
  Users Group Expert Panel but are not (though they could potentially be) officially harmonised at
  the OECD level, i.e., part of the OHTs. In general, IUCLID documents that are identified as being
  useful for more than one regulatory-specific Definition Provider (see below) but not (yet) part of the
  OHTs, are stored in the CORE Definition Provider.

Regulatory-specific Definition Providers: The elements of the IUCLID format stored under this
Definition Provider type are not harmonised at the level of the IUCLID project or the OHTs. These
elements are designed to capture data specific to a certain regulation and are unique to that
regulation, such as the EU's REACH Inquiry process.

The first three IUCLID Definition Providers above have a specific status as they represent the highest levels of harmonisation that can be reached by the data format. The data elements stored under these Definition Providers are agreed at the OECD level either by the OECD Expert Group on the OECD Harmonised Templates (OHT Expert Group) or by the OECD IUCLID Users Group Expert Panel. They are available to be used by all IUCLID users and their content should, in principle, not be duplicated in other Definition Providers. For example, if there is a need as part of a regulatory process to collect data on the flash point, the relevant OECD or CORE documents should be used instead of duplicating the format in a regulatory-specific Definition Provider.

The regulatory-specific elements of the Regulatory-specific Definition Providers are not precluded from harmonisation and can be proposed to the OECD IUCLID Users Group Expert Panel or the OHT Expert Group for inclusion into the CORE or OECD definition providers respectively. At the time of publication of this document, the following regulatory-specific definitions are available:

- EU\_REACH, including all regulatory specific information needed as part of the EU REACH regulation
- EU\_CLP, containing specific information for the EU CLP regulation
- EU\_BPR, containing specific information for the EU Biocidal Products Regulation
- AU\_IND\_CHEM containing specific information for Australia's Industrial Chemicals Introduction Scheme
- NZ\_HSNO containing specific information for the New Zealand Hazardous Substances and New Organisms programme
- EU\_PPP containing specific information for the EU Plant Protection Products Regulation
- EU\_SCIP containing specific information for the needs of the database that contains the information submitted on substances of concern in articles

EU
•REACH
•CLP (incl. Poison Centres)
•BPR
•SCIP
•PPP

IUCLID
harmonised
format (incl.
OECD
Harmonised
Templates)

AU Industrial
Chemicals

NZ HSNO

Figure 3.1. Representation of the hierarchy between Definition Providers

#### 3.2. Building blocks of the IUCLID format

The IUCLID format is primarily based around document definitions, such as all the Endpoint Study Record documents and Endpoint Summary documents in IUCLID. In defining the IUCLID format, the ITEM tool provides the following building blocks to structure and define documents for a particular legislation:

Phrases are picklist options, e.g., "experimental study".

**Phrasegroups** contain Phrases and are displayed as picklists in IUCLID. Phrasegroups can re-use existing Phrases.

**Text templates** are pre-defined texts which appear in IUCLID text fields to guide users on what information to enter and act like a guidance template.

**Entities** are the re-usable/linkable elements of IUCLID, such as reference substances, legal entities, test materials etc. These entities, once entered in IUCLID, are stored in an inventory and can be re-used and linked to documents.

**Blocks** are ITEM specific and do not have an IUCLID equivalent. They are designed to help re-use sets of fields in two or more documents. For example, the Administrative record block in ITEM is a set of standardised OHT fields re-used in many OHTs.

**Documents** contain a collection of IUCLID fields where data can be entered and stored inside the IUCLID database. Each field has a number of components. The primary component is the datatype, which governs what type of IUCLID fields it is. Based on the datatype, documents can re-use Entities, Text templates and Phrasegroups (and their Phrases). Documents can also directly re-use Blocks.

**Table of Contents (TOC):** provides access to specific documents in an entity (Substance, Mixture, Article) for operations such as creating and editing documents. The TOC allows the format provider and owner to:

- display and organise IUCLID documents corresponding to a set of information requirements and is used as part of a Working Context. The TOC is organised as a hierarchy so that sections and their documents can be nested together, for example, Section 7 (document: Ecotoxicological Summary) / Section 7.1 (document: Biodegradation Summary) / Section 7.1.1 (document: Biodegradation products)
- define the section names as well as the name of the documents which are nested under the relevant sections
- indicate whether a document is mandatory or optional
- Indicate and define whether a customised view of a standard IUCLID document should be displayed to the user.

**Working Contexts** define a specific regulatory context or a specific data collection process. The Working Context has the following main functions:

- indicates which main entity is applicable in the Working Context, such as Substances, Mixtures, Articles or Categories
- defines which Table of Contents' (TOC) and sub-TOCs (for example of a Mixture component) are to be used
- indicates whether a dossier can be created, and which dossier header is applicable, in the Working Context
- indicates if a customised view of a standard entity, should be displayed to the user (see section 2.3).

**Definition Providers** are the highest part of the IUCLID hierarchy in terms of format management and act as a "parent" or "provider" to all the above building blocks. Every building block, whether Phrase, Block or Entity etc., will have a Definition Provider. Definition Providers have the additional function of grouping documents in a hierarchy.

Application Tag is the container of the Definition Providers to be added to a specific IUCLID release. They establish the contract between the format managed at the OECD level and an IUCLID distribution. For example, IUCLID 6.5 included versions of the following definition providers: AU\_IND\_CHEM, CORE, DOMAIN, EU\_BPR, EU\_CLP, EU\_PPP, EU\_REACH, OECD, and NZ\_HSNO.

#### 3.3. Update and extension of the IUCLID format

#### 3.3.1. Changes to the IUCLID format

A change to the IUCLID format can either be major or minor.

A major change is when, due to this change, there would be a loss of compatibility between versions of IUCLID. Major changes to the IUCLID format often affect the transfer of data between versions and require migration rules to ensure compatibility between versions. Migration rules can be defined in ITEM to prevent data loss. A major change to IUCLID typically happens once a year (see section 7.5). Non-backwards

CUSTOMISATION OPPORTUNITIES OF IUCLID FOR THE MANAGEMENT OF CHEMICAL DATA - 3RD EDITION @ OECD

compatible changes which require migration of data should be avoided when possible due to the impact on systems integrated with IUCLID and the burden created for the management of those systems.

A minor change, on the contrary, does not need a new major version of IUCLID. A minor change, such as a field label change or a change to the help text, does not require migration rules.

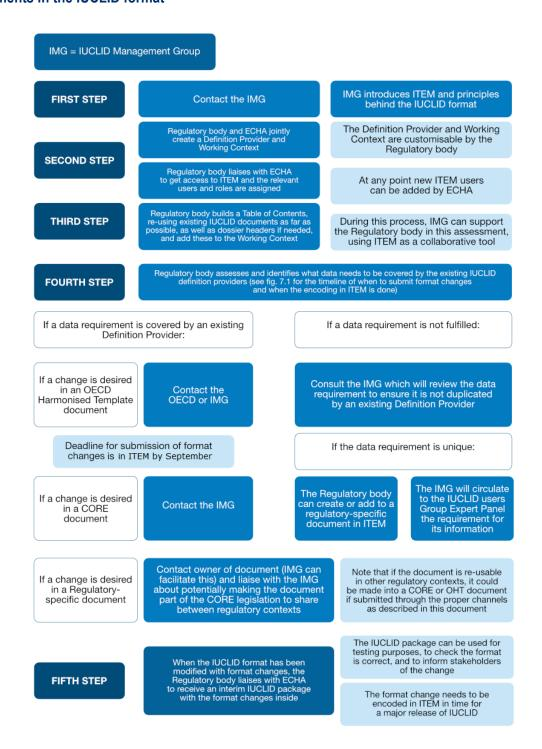
There are specific processes for changing the format according to the Definition Provider type. This is elaborated below.

#### 3.3.2. Customising IUCLID for a new regulatory-specific format

When a regulatory body or organisation wishes to receive, exchange or create data in the IUCLID format, such as the case with Australia (see section 6.3), then an extension to the current IUCLID format may be required. Below is a general outline of the steps a regulatory body should take towards extending the IUCLID format. The hierarchy of Definition Providers types described above must always be kept in mind when updating the IUCLID format.

The IUCLID Management Group (IMG) referred to in the illustration below is comprised of the ECHA IUCLID team and coordinates with the IUCLID Users Group Expert Panel and the OECD Secretariat.

Figure 3.2. Process for defining a new Definition Provider, Working Context, and associated documents in the IUCLID format



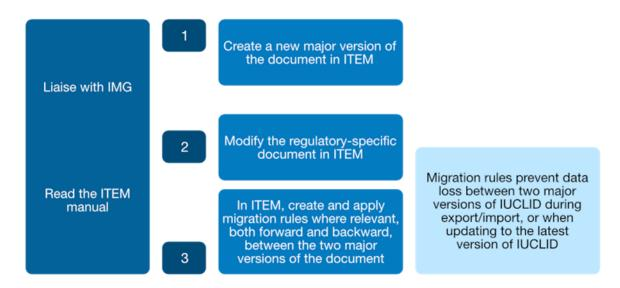
If a Regulatory body already has a Regulatory-specific Definition Provider defined in the IUCLID format but wishes to add a new regulatory-specific document to its Regulatory-specific definitions or propose

changes to existing OECD, CORE or other Regulatory-specific documents, then it should follow the fourth and fifth steps in the diagram above.

#### 3.3.3. Update of IUCLID documents (regulatory-specific data formats)

If the Regulatory body wishes to update a Regulatory-specific document under a definition which it has provided, the changes should also be checked according to the fourth and fifth steps in the diagram above to assess whether the update of the document does not include data already collected by other documents. The regulatory body can inform and discuss with the IMG to check if its new data requirements have already been captured by another definition provider.

Figure 3.3. Process for changing a regulatory-specific document



#### 3.3.4. New IUCLID documents (OECD and IUCLID formats)

New IUCLID documents can also be proposed to be developed in the OECD and CORE Definition Providers. In that case, the relevant coordinating bodies should be consulted in order to reach an agreement, respectively the OHT Expert Group and the OECD IUCLID Users Group Expert Panel.

#### 3.3.5. Update of IUCLID documents (OECD and IUCLID formats)

Existing Document formats, for example for "Boiling point", cannot be customised; an update to an existing Document format is officially proposed and agreed though the existing processes and governance (OHT Expert Group and the OECD IUCLID Users Group Expert Panel).

#### 3.3.6. The impact of changing the IUCLID format

When changing the IUCLID format through one of the routes above, there is potentially:

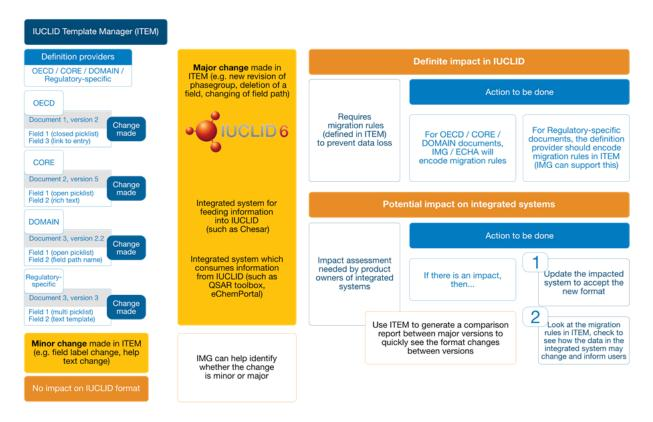
- Impact on the next major version of IUCLID
- Impact on systems integrated with IUCLID
- Impact on business processes in which IUCLID is involved

CUSTOMISATION OPPORTUNITIES OF IUCLID FOR THE MANAGEMENT OF CHEMICAL DATA – 3RD EDITION © OECD 2023

A need to create migration rules to prevent data loss between major versions.

The illustration below captures the broad process of how to manage a major change to the IUCLID format.

Figure 3.4. Major and minor changes to the IUCLID format and follow-up actions



# 4 Configuring IUCLID

As presented earlier in this document, the main purpose of IUCLID is to facilitate the management and processing of chemicals information. To achieve this, several components of IUCLID are configurable and, therefore, can be adapted to different regulatory contexts.

The **IUCLID format** allows for the structuring of the information available on chemicals in a standardised way. As mentioned before, the OECD Harmonised Templates (OHTs) are all available in IUCLID to record substance properties (physico-chemical, fate and behaviour, toxicological and eco-toxicological properties) and use and exposure information. As well, the IUCLID format covers additional information areas such as the Globally Harmonized System of Classification and Labelling of Chemicals (GHS) or the endpoint summaries which capture information about a grouping of endpoint study records. This format can be further extended with the addition of regulatory or process-specific documents in Definition Providers.

**Working contexts** can be created in order to indicate to data providers and assessors a regulatory context or data collection process which is specific to them. This entails a definition of regulatory or data collection process specific TOC views of substance and mixture datasets, an indication that a dossier can be created and the provision of dossier headers, as well as governance on whether a customised view of a document should be displayed.

The **validation** feature of IUCLID can verify the completeness of the data stored in the application. Available validation rules can be re-used and new ones can be developed.

Once the data are collected, **reports** can be generated by raw dataset or dossier. This is done by the reporting engine which can accept customised report templates.

If the data has to be published or disseminated, there might be a need to **filter** out some confidential or non-public information. The filtering engine supports this and can be configured depending on user needs.

Finally, IUCLID provides different levels of help systems and supports translation and multilingualism.

The table below summarises what aspects of IUCLID are part of the **standard maintenance** of the application, secondly what can be **easily configured by users** and is supported by the application and processes during development and thirdly, what aspects largely reside **outside the scope of routine configuration** (although still possible but requiring special agreement with the IMG).

Table 4.1. Scope of IUCLID configuration

Scope of IUCLID Configuration	Additional information on the configuration	Standard maintenance by the IUCLID team	Configurable by users with IUCLID team support	Configuration options which require specific agreement
OECD/CORE/DOMAIN Formats				
Update to OECD / CORE / DOMAIN Definition Providers and related format		•		
Implementation of the latest format in IUCLID for all Definition Providers		•		
Migration rules for the OECD / CORE / DOMAIN formats		<b>@</b>		
Update to the format for existing report templates		•		
Update to the format for existing validation scenarios and rules		•		
Field help text		•		
Regulatory-specific Formats				
Own Definition provider (a regulation or data collection process owner)	Create a definition provider which contains the regulatory-specific Working Context format and table of contents.		•	
	Compare versions of the Definition Provider using ITEM to track format changes		•	
	Show and export (XML) migration rules underneath the Definition Provider using ITEM		•	
	Export Help content using ITEM		•	
	Export structure of the content underneath the Definition Provider (XML)		•	
	Validate that the Definition Provider's content is consistent and without conflict in versions history		•	
Own Working Context				
	Define the related entities which the Working Context will apply to		•	
	Select the relevant dossier header which will be used when creating dossiers from the Working Context		•	
	Select the sub-TOC(s) and related conditions to view a specific sub-TOC		•	
	Select a custom document to be viewed for the entities view as part of the Working Context		•	
Own Table of Contents				
	Order of sections and documents		•	
	Name sections		•	

Scope of IUCLID Configuration	Additional information on the configuration	Standard maintenance by the IUCLID team	Configurable by users with IUCLID team support	Configuration options which require specific agreement
	Name documents		•	
	Define a section or document as mandatory or optional to complete		•	
Data fields and documents				
	Create new section documents if not already provided by the OECD/CORE definition providers		•	
	Create custom documents which provide a simplified view of existing IUCLID documents (and define the migration of data from the custom document view to the source IUCLID)		•	
	Create new phrasegroups and phrases (picklist items) for fields in regulatory-specific documents		•	
	Create new text templates to guide users on the input for a specific text field		•	
Migration rules				
	Create migration rules to migrate IUCLID data from one major version to another using the set of existing migration rule logic		•	
Dynamic content rules				
	Create dynamic content rules to enable/disable hide/unhide fields using the set of existing dynamic rule logic		•	
Custom migration rules for regulatory-specific definition providers				€
Help				
Technical questions about IUCLID answered		•		
IUCLID Functionalities manual		•		
Customise the top bar of the web interface to add links to specific manuals or web pages			•	
Regulatory/submission questions answered by the Definition provider of the Working Context (in collaboration with the ECHA Helpdesk)			•	
Filtering				
Filtering applied to specific IUCLID operations, export, dossier creation		•		
Configure TXT file for filtering for individual dossiers (e.g. when exporting or creating a dossier) or filtering in bulk a set of dossiers			•	
Validation				
Re-use existing validation rules and scenarios directly			•	

Scope of IUCLID Configuration	Additional information on the configuration	Standard maintenance by the IUCLID team	Configurable by users with IUCLID team support	Configuration options which require specific agreement
Define own Validation scenario and configuration file (setting rule level/warning/message), and use existing validation rules to validate against certain Working Contexts			•	
Reporting				
Re-use report template modules and other report FTLs			•	
IUCLID API				
IUCLID REST API is maintained throughout IUCLID versions		•		
Multilingualism				
Enable specific fields to be entered in two or more different languages				•
Translation of interface				
Enable field labels and phrases (picklist items) to be translated in another language than the default				•
Top bar of IUCLID				
Configure the logo in the top-left hand corner of the web interface			•	

#### 4.1. IUCLID format (using ITEM)

#### 4.1.1. Guidance on creating IUCLID documents

When creating an IUCLID document, it is recommended to first export a related ITEM document template in Word format, and together with the relevant business persons, use this to define the content of the format and to agree on the type of information collected. Once the agreed content has been entered into ITEM, the specifications can be implemented in IUCLID with minimum effort as ECHA and its contractors have automated most of the conversion process from ITEM's specifications to their implementation in IUCLID.

Technically, documents relevant to the same context are packaged in an IUCLID Definition Provider that can be added to any IUCLID installation in order to extend its format and Working Contexts according to the regulatory-specific or data collection needs. The IUCLID developers use the specifications created in ITEM to automatically generate the JAVA code needed to bring the specifications to IUCLID.

#### 4.2. Validation

The Validation Assistant contains a number of validation scenarios. Each scenario contains a set of triggers which, if activated, run on an IUCLID dataset or dossier.

The existing validation rules and scenarios can be reused by organisations which would like to customise IUCLID by providing their own validation configuration to be included in a Definition Provider.

There are several ways in which this can happen:

- An organisation directly reuses the existing scenarios and associated rulesets that are applied to check the completeness of specific dossiers. In that case, the organisation will simply reuse the information requirements and associated verification rules defined by another IUCLID user customisation.
- 2. An organisation which has already defined its own Definition Provider and table of contents can:
  - Request implementation of validation scenario(s) applicable to the organisation's Working Contexts';
  - Select from the existing inventory of validation rules that apply to its own information requirements, or;
  - Request the encoding of a new set of validation rules in ITEM that apply to its own information requirements.
    - This selection, in combination with the necessary triggers will form the validation scenario configuration that is used to check the completeness of the datasets prepared by the users entering the information to comply with a specific regulatory context. The newly developed configuration will have to be loaded, in an IUCLID release, inside the relevant Definition Provider.
- 3. A third scenario also exists in which an organisation will not only select rules from the existing catalogue but require validation rules that cannot be encoded in ITEM and requires the involvement of a developer, who will write the rules code to be added to the specific Definition Provider. IUCLID developers can support the development of a small set of additional simple rules if needed.

With these options come additional configuration possibilities to support users in organisations implementing their own set of validation rules who wish to further modify elements of their Validation rulesets. They can customise themselves, at the level of the Validation scenario configuration, the following elements using a configuration Microsoft® Excel® (XLSX) and Text (TXT) files:

- a. Rules can be activated or deactivated by users (using the provided XLSX file).
- b. Rule levels (failure, warning, reminder) can be changed by users per rule (using the provided XLSX file).
- c. The rule identity name can be modified by users. For example, TCC\_0102\_02 can be changed to OECD\_TCC\_0102\_02 to designate the organisation which is running the validation. This helps users identify rules according to their own submission and validation processes (using the provided XLSX file).
- d. A customised rule message can be provided for the rules triggered in the Validation scenario. This helps users shape the message according to the rule's regulatory purpose and context (using the provided TXT file).

These different scenarios are illustrated by the following flowchart.

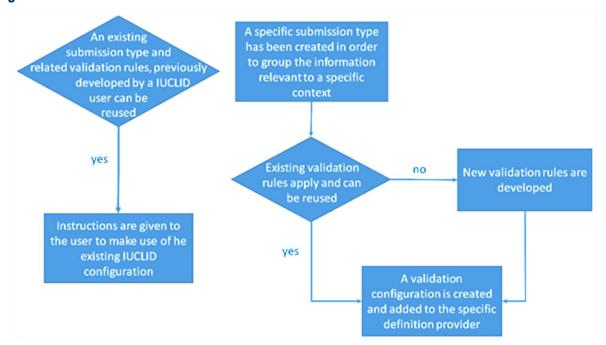


Figure 4.1. Different scenarios for the customisation of the Validation Assistant

More information on the data validation can be found on the IUCLID website: <a href="https://iuclid6.echa.europa.eu/data-validation">https://iuclid6.echa.europa.eu/data-validation</a>.

#### 4.3. Reporting

IUCLID comes with a feature called the "Report Generator". This feature allows an IUCLID user to extract data from an IUCLID Substance, Mixture, Category or Article dataset or dossier, and generate a readable, user-friendly, customised report of IUCLID information in different output formats, for example, RTF, PDF, CSV and HTML. The Report Generator can also be used to facilitate the exchange of IUCLID data with other data management systems. This is done by using the Report Generator to generate an XML or CSV file of IUCLID data to populate another system with this information.

The IUCLID information which a report contains and the format of the report are fully customisable by any IUCLID user. To customise the information a report contains, the user writes what is called a FreeMarker Template Language (FTL) file and uploads it into IUCLID's Report Manager. The report can then be generated at any time from IUCLID in a file format of the user's choice. Some IT skills are required for writing an FTL file, but a novice can learn the basics relatively quickly.

#### 4.3.1. Extracting data (common modules)

To support the re-use of FreeMarker code for IUCLID and to help report-builders of hazard assessment reports, a set of common FTL modules are provided on the IUCLID website: https://iuclid6.echa.europa.eu/reports. The modules can be used to extract the major robust summary studies and endpoint summaries from IUCLID, as well as classification and labelling information, physical-chemical summaries, and chemical structure identity and composition information. Contact the IMG for more information on the exchange and update of available FreeMarker code for IUCLID.

#### 4.3.2. Generating multiple reports

To support the creators, editors and testers of FTL files, there is a possibility to generate a report from many entities in bulk using a customised script, see the IUCLID website for details: https://iuclid6.echa.europa.eu/reports.

#### 4.3.3. Steps to create and generate a report

The steps to create and generate a report can be summarised in the following four steps illustrated by the figure below.

- Step 1: The user writes the report specifications, i.e. the IUCLID information that should be extracted and how it should be presented to the end user.
- Step 2: The user writes a corresponding report template (FTL file). This step requires some IT skills
  which can easily be learned. Alternatively, the user can re-use the common modules to avoid
  writing full templates, for example, to extract the classification and labelling information. (The
  IUCLID team can facilitate users with this work by showing examples and answering questions).
- Step 3: The user uploads the report template in an IUCLID installation, with the appropriate output types selected (for example, PDF, RTF) and associated to a relevant main entity (for example, a Substance entity).
- Step 4: The user generates the report from a Substance, Mixture, Category or Article dataset or dossier.

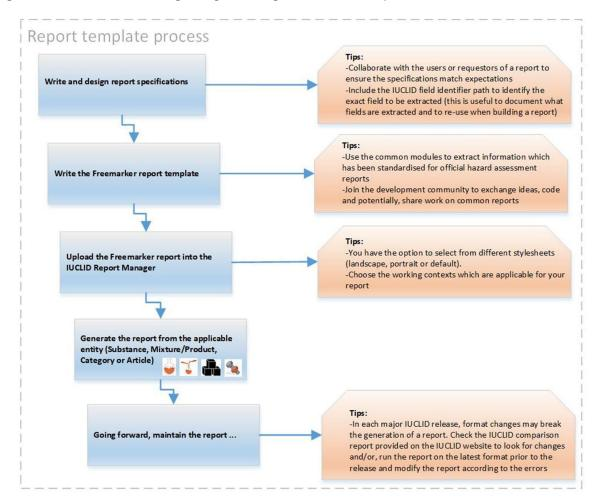


Figure 4.2. Process for writing and generating a customised report

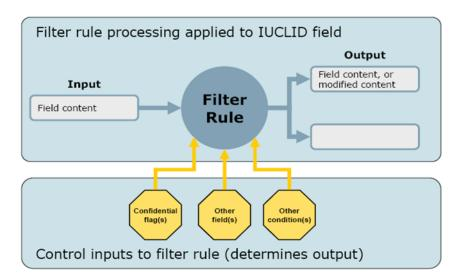
The IUCLID website (https://iuclid6.echa.europa.eu/reports) provides the following documentation and examples to help a user get started with customising a report template for extracting IUCLID data:

- an introductory guide to creating customised reports
- step-by-step instructions on how to use the Report Generator
- examples of customised report templates which are compatible with a range of file formats.

#### 4.4. Filtering

Filtering rules are used by several IUCLID features (export, create dossier, printing, reporting) to filter non-public information from dossier datasets according to three generic rules, (1) always publish, (2) publish unless claimed as confidential, (3) never publish the fields, for example the content of the field "Confidential details on test material". There are also eight more specific additional rules, for example, filter out the IUPAC name if the IUPAC name was claimed as confidential.

Figure 4.3. Filter rule logic

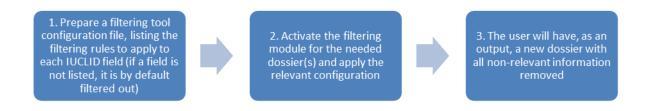


These existing filtering rules are provided by the IUCLID filtering module and can be re-used in a customised way for example, to remove from a dossier all data which is not relevant for a specific purpose, such as to exchange data with a third party or to make the data publicly available.

A configuration file (TXT file) can be customised and then either applied manually by the user or added to IUCLID within a Definition Provider. IUCLID generates a report of the outcome of the filtering and can create a new filtered dossier.

To summarise, a user who would like to filter out specific information from a dossier would proceed as shown in the following figure.

Figure 4.4. Procedure to customise filtering



More information can be found on the IUCLID website: https://iuclid6.echa.europa.eu/data-filtering.

In addition to the above, a bulk dossier filtering tool is also available. The tool sends a request to an IUCLID instance where the dossiers to filter are located, applies a custom filtering configuration file (TXT file) to these dossiers and exports the filtered dossiers to a folder location specified by the user. The filtering file can be customised by any IUCLID user to match the filtering configuration required. Typically, the bulk filtering tool is used to move a subset of data from a large IUCLID instance to a file for publication or

dissemination. To use the bulk filtering tool, go to the IUCLID website: https://iuclid6.echa.europa.eu/data-filtering.

#### 4.5. Help System

The IUCLID Help System is organised in three different layers.

The first layer consists of help information, provided together with the format itself, which explains the meaning of specific IUCLID fields and the kind of data to be stored there. This information is part of the IUCLID format specification and managed in the IUCLID Template Manager (ITEM). The following image is an example of the help associated with a field located in the OHT for Hydrolysis.

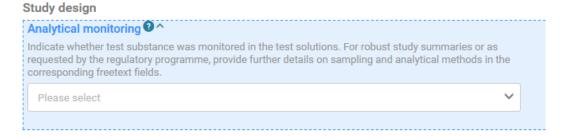
Figure 4.5. Example Help text for an IUCLID field

Field name	Help text
Details on hydrolysis and	Indicate the hydrolysis of the test material and appearance of transformation products, expressed as percentage of the parent
appearance of transformation product(s)	substance or applied radioactivity. Use freetext template and delete/add items as appropriate.
	Particularly with comprehensive data include a table in the rich text field 'Any other information on results incl. tables', Upload predefined table(s) if any or adapt table(s) from study report. Use table numbers in the sequence in which you refer to them in the text (e.g. ' see Table 1').
	If useful attach a figure in field 'Attached background material'.

Source: Screenshot of ITEM 2.6.26.

This first layer of help information is provided in the format specification and is available to all users accessing the relevant IUCLID documents. The following screenshots show how this help text is displayed to the users of the IUCLID application and in the IUCLID web interface.

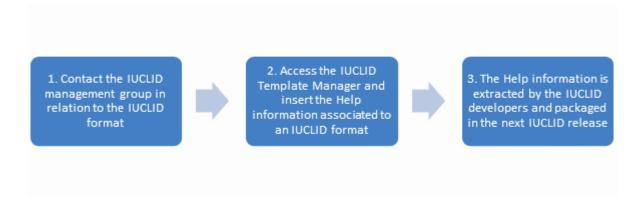
Figure 4.6. Display of Help Topic Window in the IUCLID web interface



Source: Screenshots of IUCLID 6 5.1.2. build: 28/10/2020

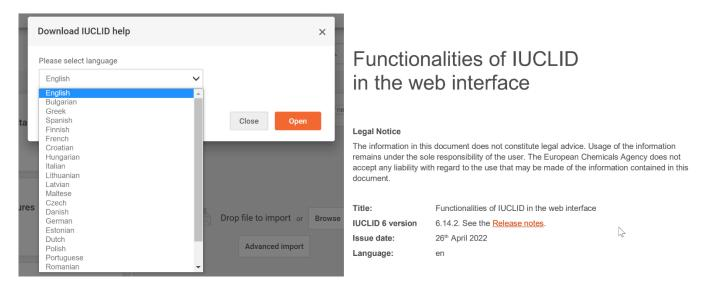
The update process for this information is linked to that of the documentation of the IUCLID format as described in the figure below.

Figure 4.7. Procedure to customise Help information as part of the IUCLID format specification



The second layer of help information is provided in the IUCLID functionalities manual which describes the main features available in IUCLID. It is distributed on the IUCLID website<sup>1</sup> but is also accessible directly from the IUCLID application itself. In the web interface, the user can access the manual in different languages by clicking on the question-mark in the top left-hand corner of the page. ECHA maintains the manual taking into account the adaptations made to the IUCLID application and agreed at the level of the OECD IUCLID Users Group Expert Panel.

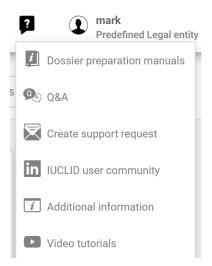
Figure 4.8. IUCLID functionalities manual



Source: Screenshot of IUCLID 6 6.27.2 build: 10/11/2022

The third layer of help information is provided in the configurable top bar of the IUCLID web interface, which can provide links to relevant Help documents stored on Internet websites. The information is usually in the form of manuals addressing one specific need, and the content is managed by the organisation responsible for the specific use of IUCLID. For example, the manual on how to prepare an Inquiry notification under REACH is created by the European Chemicals Agency and made available on the ECHA website and is made reference to in the IUCLID web interface under "Dossier preparation manuals".

Figure 4.9. Display of Help information in IUCLID addressing the use of IUCLID for a specific purpose



Source: Screenshot of IUCLID 6 6.27.2 build: 10/11/2022

In order to integrate this help layer to a planned release of the IUCLID application, the organisation responsible for the information should provide the content to the IUCLID Management Group in an agreed format.

#### 4.6. Multilingualism (data entry in multiple languages)

Any language can be entered into most IUCLID text fields (marked as 'Multilingual' in an ITEM field), such as Japanese or Turkish, and this will be saved and displayed correctly in the dataset and dossier views, in the Print and Reporting generation outputs, as well as the Validation Assistant.

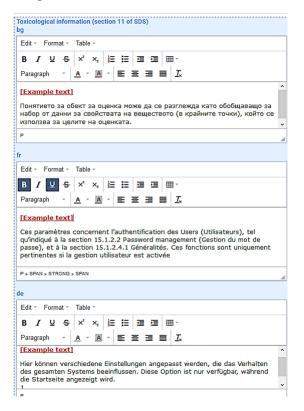
If the user is expected to enter one language only, such as Japanese, then the multilingual fields do not need to be activated. If a user is expected to enter information in two or more languages in the same text field, for example, in English, Bulgarian, Spanish and French, IUCLID provides this possibility, if activated.

By default, text fields marked 'Multilingual' in ITEM are enabled to permit entries in multiple languages. The user interface will only show a field in multiple languages when it is defined and configured as such in ITEM, and uses the:

- 1. Specific working context, e.g. "Poison Centre Notifications [PCN]"
- 2. Respective dossier header to specify the languages to select.

Here is an example of how multilingual fields for Bulgarian, French and German have been activated for the PCN working context in the Toxicological summary document.

Figure 4.10. Example of multilingual fields



Source: Screenshot of IUCLID 6 5.1.2. build: 28/10/2020

As shown above, every language entered for the toxicological summary field will be displayed with its respective language code, for example BG for Bulgarian, FR for French and so on.

To configure ITEM and activate multilingual fields, contact the IMG.

#### 4.7. Translation of the user interface and reports (internationalisation)

Some elements of IUCLID can be translated at the technical level. The values of all IUCLID elements that can be potentially translated in different languages are maintained in resource bundles.

The following elements of IUCLID have been tested and can be translated:

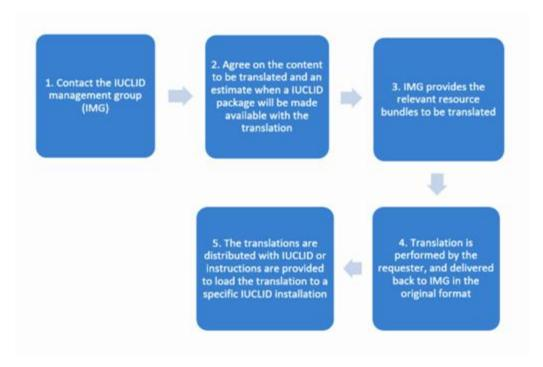
- field labels
- phrases (included in IUCLID picklists)
- hardcoded text (e.g. chapter titles) in reports generated from IUCLID.

The following elements of IUCLID could potentially be translated, but have not yet been tested:

- IUCLID document names and section names displayed in the Table of Contents
- free text templates (to support data entry in free-text fields)
- · help text.

The process shown in the following figure can be used in order to translate all or parts of the IUCLID translatable elements.

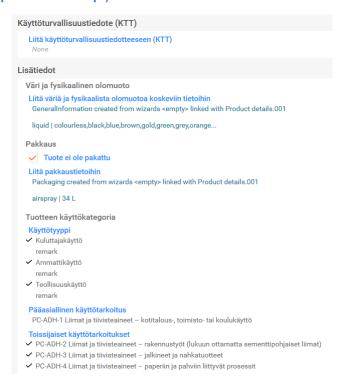
Figure 4.11. Procedure to translate the IUCLID translatable elements



If the translation of some elements is missing, the English version, provided in the resource files, will remain and be used by the application by default.

Below is a proof of concept for translating the IUCLID interface using a Finnish translation of the Product Information document: FLEXIBLE\_RECORD.ProductInfo.

Figure 4.12. Example (proof-of-concept) translation of the IUCLID interface



Source: Screenshots of IUCLID 6 5.1.2. build: 28/10/2020

In the case of an update of the source of previously translated elements in a Definition Provider, the resource files will be regenerated and made available by the IUCLID developers. The elements that have been updated in the Definition Provider will be in their English version and made available by the IMG for a translation, if needed.

The IUCLID User Manual is currently available in all EU languages through the IUCLID interface, and the Help Topic Windows are provided only in English.

#### 4.8. Web interface

Since the introduction of the web interface in IUCLID version 6.3, some customisable elements are also available at this level.

The top bar of the user interface can be customised. By configuring an IUCLID installation, the system administrator can control the following elements: the installation name, the installation logo and a list of links relevant to the specific installation.

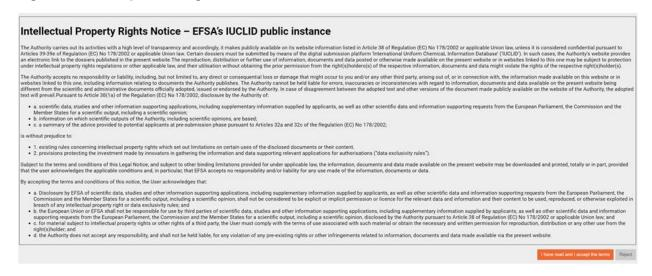
Figure 4.13. Customisation of the top bar of the IUCLID web interface



The access of IUCLID users can also be configured so that users can login automatically, using a specific user account, by accessing a customised URL. This can be useful when providing a public access to an IUCLID installation.

The third customisation element is the possibility to configure and display, for a given IUCLID instance, a Legal Notice for a user to accept before entering that IUCLID instance, such as the example below.

#### Figure 4.14. Example of a Legal Notice



Source: Screenshot of the European Food Safety Agency's IUCLID public instance, <a href="https://pub-efsa.echa.europa.eu/iuclid6-web/">https://pub-efsa.echa.europa.eu/iuclid6-web/</a> (accessed 30 November 2022)

#### **Note**

<sup>1</sup> The website of the European Chemicals Agency on documentation regarding IUCLID 6 [https://iuclid6.echa.europa.eu/documentation]

# **5** System to system integration and the migration of data to IUCLID

#### 5.1. The migration of non-IUCLID data to the IUCLID format

Newcomers to IUCLID often have data stored in a non-IUCLID format which they wish to migrate to the latest IUCLID format. This can be legacy data from an old system, or data which are actively being collected and modified.

In the section below, two established methods are documented for migrating large amounts of data to IUCLID, with a focus on the IUCLID public REST API.

An alternative approach to migrating non-IUCLID data to an IUCLID instance is to use the IUCLID Uploader tool, which at the time of writing is in a prototype stage and will be further enhanced over the coming years. The Uploader tool makes use of the KNIME Analytics Platform® to transform chemical data into exportable i6z (IUCLID) files. KNIME offers the following technical advantages:

- helps to visually identify the IUCLID elements (documents, fields) that should be populated
- simplifies the format to which the existing non-IUCLID data should be transformed
- offers the features of KNIME to build the migration logic from an external source to the IUCLID format
- requires less technical IT knowledge to build the migration workflow.

Users wishing to migrate data in bulk to the IUCLID format are advised to contact the IMG to discuss which method is best suited to the type of data being migrated, the objective of the migration in terms of the entities to be created in IUCLID, and if the migration is a one-time migration, or an ongoing migration.

More information on the Uploader tool can be found on the IUCLID website https://iuclid6.echa.europa.eu/data-uploader.

#### 5.2. Integrating with IUCLID and the IUCLID Public API

IUCLID can be used in connection with other IT systems/tools. This can be achieved by two different means: building custom scripts, or taking advantage of the IUCLID public REST API. Some of the technical advantages and disadvantages of the two methods are highlighted below, followed by more information on the IUCLID public API.

- Building a custom script/application that generates i6z files for import into IUCLID:
  - Technical advantages:
    - Independent i6z files can be generated that represent full datasets/dossiers.

CUSTOMISATION OPPORTUNITIES OF IUCLID FOR THE MANAGEMENT OF CHEMICAL DATA – 3RD EDITION © OECD 2023

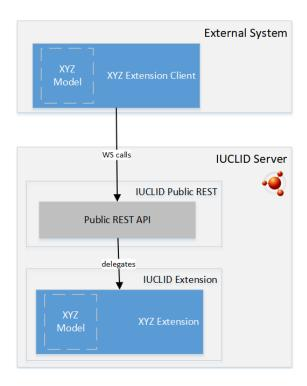
- Migration can be re-executed for problematic i6z files only.
- o Technical disadvantages:
  - i6z file generation is considered sometimes more complex (e.g. due to additional administrative technical data like the manifest.xml).
  - If certain inventory documents (like Reference Substance) are reused, they must be included in different i6z files. The user has to make sure that they are always the same data, so that they do not overwrite each-other during importing the i6z file.
  - The approach is slightly harder to do manual verification as the user needs to import the generated i6z file to an IUCLID instance to see the result.
- Building a custom script/application that writes to an IUCLID instance via the IUCLID public REST
  - Technical advantages:
    - It is easier to reuse inventory documents (e.g. Reference Substances).
    - It is easier to test, as data are generated directly in an IUCLID instance, where they can be checked manually.
  - Technical disadvantages:
    - Individual IUCLID documents are created/filled in during one transaction. It could be harder to ensure the business consistency of a full dataset/dossier.
    - If there are failing migrations, some clean-up (deleting invalid data) might be needed before re-running the migration.

The IUCLID public REST Web Services API (IUCLID 6 Public REST API), the recommended approach, allows integration to external systems.

Integration of IUCLID with other systems allows automation of data processing, data entry or data exchange, as well as use of data stored in IUCLID to perform specific operations in another system. For example, the Chesar tool (see section 5.5.2) uses some key chemical properties to calculate the fate of the substance in the environment and then sends the calculation back to IUCILD to be stored in the relevant use and exposure IUCLID documents.

The IUCLID Public API exposes as web services the most common functionalities on the user interface: searching, document handling, importing and exporting, sharing entities, executing the Validation Assistant. It also exposes utility operations to retrieve information about the available Definition Providers, the available Tables of Content, the IUCLID document definitions, and phrase groups and phrases.

Figure 5.1. Public API



The prerequisite for use of the Public API is familiarity with the IUCLID data model, for example, how the information is organised in IUCLID, and with the REST API syntax.

This API is maintained, and backward compatibility ensured.

Documentation of the IUCLID 6 REST Public API can be found at https://iuclid6.echa.europa.eu/publicapi.

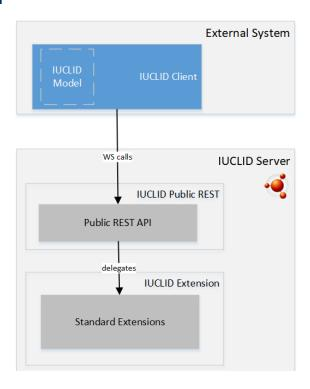
#### 5.3. Integrating with IUCLID using the IUCLID Extension Framework (IUCEF)

The IUCLID Extension Framework (IUCEF) is a component of IUCLID which further facilitates the integration of external systems with IUCLID. It enables the deployment of "IUCEF" extension modules that extend or customise the default URL resources and operations provided by the IUCLID API.

IUCEF provides the possibility to register custom extension modules that enable the:

- registration of custom queries
- conversion of IUCLID dossiers, entities and documents to custom (own) data structure, back and forth
- registration of custom HTML or DocBook report templates for printing
- implementation of custom pre-import checks
- · registration of import/export configurations
- conversion of job execution reports to custom format.

Figure 5.2. Extension API



The prerequisite for use of the IUCEF, in addition to the prerequisite for the Public API, is familiarity with the IUCLID extension Java API (IUCEF) in order to build a custom extension module to be deployed with an IUCLID installation.

#### 5.4. Differences between the Public API and the extension API

The IUCLID Public API supports document-oriented operations, which means that a single web service call can retrieve data from a single document, and a single call can write data to a single document.

In comparison, with the extension API, the scope of operations can be customised, which means that a single web service call can retrieve data from multiple documents and write data to multiple documents belonging to the same dataset.

The drawback with the extension API is that it requires slightly longer development as the developer has to prepare a custom extension module in IUCLID and a client module in the integrated system. However, it has the advantage of having the flexibility to use a custom syntax during the data exchange.

The development is faster using the IUCLID Public API. Only an adapter needs to be deployed on the integrated system. However, the syntax is restricted to use the IUCLID data model.

#### 5.5. Examples of tools integrating with IUCLID

The tools presented in the following sections offer a certain level of IUCLID system to system integration.

#### 5.5.1. Tools in the OECD ecosystem

Since the publication of the first OHTs, OECD has focused the development and promotion of IT tools around these formats to address in a systematic way the whole range of needs regarding the regulation of chemicals. eChemPortal and the QSAR Toolbox are part of this OECD ecosystem of tools.

eChemPortal - The Global Portal to Information on Chemical Substances (via the IUCLID Provider Agent)

eChemPortal, the Global Portal to Information on Chemical Substances, is a web application that facilitates access to information on chemicals to support health and environment decisions concerning chemicals.

Users can search by substance identity, classification, or property and effects criteria on data from multiple data sources. Search results give direct web links to information submitted to government chemical programmes at national, regional, and international levels. The information is focused on hazard and risk assessments, chemical property datasets, classification results, and exposure and use of existing and new industrial chemicals, pesticides, and biocides.

To allow searches by property and effects criteria, data are submitted by data sources in OHT compatible formats. Data sources storing summaries of the results of chemical tests in the OHTs formats, such as IUCLID, can more easily submit data and be linked to from the eChemPortal. An IUCLID provider agent web application is available to this end. The IUCLID Provider Agent has been designed in order to extract relevant data from IUCLID and create and post XML files with the data in the eChemPortal format.

Information on eChemPortal can be found at http://www.echemportal.org.

For more information on the IUCLID Provider Agent for the eChemPortal, contact the IUCLID Management Group.

Hazard assessment - QSAR Toolbox

The QSAR Toolbox is a software application which contains a wide collection of scientific information, data and models, as well as scientific procedures that together allow users to predict the properties of a chemical based on the experimental evidence available for similar chemicals. It facilitates the practical application of grouping of chemicals and read-across approaches for data gap filling and serves as a platform that incorporates various modules and databases from other sources, including IUCLID.

Data can be imported from IUCLID to a newly created database in the QSAR Toolbox via a direct transfer using Web Services. The import of study results from any type of chemical into the QSAR Toolbox increases the possibilities for read-across, category building and (Q)SAR model building. As well, predicted endpoint data can be exported from the QSAR Toolbox and assigned to a substance in IUCLID by directly connecting to an IUCLID server (via Web Services).

Information on the QSAR Toolbox can be found at http://www.oecd.org/env/hazard/qsar.

#### 5.5.2. Tools in other ecosystems

Text analytics

Text analytics is a search engine built for IUCLID and provides a high level of performance using elastic search. It is installed separately from, but connected to, an instance of IUCLID.

Text analytics allows a user to rapidly search all IUCLID fields including the text content of attachments. Therefore, searches can be performed on both structured data, such as picklists and dates, as well as on unstructured data, such as free text fields and attachments.

Text analytics uses the latest IUCLID document definitions, and therefore will be compatible with the latest version of IUCLID.

A Text analytics installer is available for download from the IUCLID website, which also provides installation instructions, a user manual, and key hardware requirements:

https://iuclid6.echa.europa.eu/text-analytics.

#### Data extractor

The IUCLID Data Extractor is an advanced tool that permits the mass extraction of IUCLID dossiers and documents across an IUCLID database (using their UUIDs). A user can create and save extraction jobs for re-use later, as well as exchange these extraction jobs with other users.

The Data Extractor is installed separately from, but connected to, an instance of IUCLID and has its own web user interface modelled on the IUCLID data structure. The Data Extractor has its own database, and it is possible to extract data from an IUCLID instance running on the same machine or, on a separate machine.

The Data Extractor installer is available for download from the IUCLID website (for MS Windows), as well as installation instructions, a user manual, and key hardware requirements: <a href="https://iuclid6.echa.europa.eu/data-extractor">https://iuclid6.echa.europa.eu/data-extractor</a>.

#### Data uploader

The IUCLID Data Uploader offers an advanced solution to facilitate the process of uploading data from external sources to an IUCLID database. In order to achieve this, a Data Uploader has been built as a KNIME workflow that provides the following 'nodes':

- Connection to an IUCLID database (server or desktop)
- Selection of relevant IUCLID documents and fields
- Mapping with an external data source
- · Validation of the data against the IUCLID format
- Generation of IUCLID files (.i6z)
- A direct upload to IUCLID

The latest Data Uploader KNIME workflow, manual and examples, can be found here: https://iuclid6.echa.europa.eu/data-uploader.

Chemical safety assessment and review - ECHA - Chesar

Chesar (CHEmical Safety Assessment and Reporting tool) is an application that helps companies carry out their chemical safety assessments and prepare their chemical safety reports and exposure scenarios for communication in the supply chain.

Chesar enables registrants to carry out their safety assessments in a structured, harmonised, transparent and efficient way. This includes the importing of substance-related data directly from IUCLID, describing the uses of the substance, carrying out exposure assessment including identifying conditions of safe use, related exposure estimates and demonstrating control of risks. Based on this, Chesar automatically

generates the chemical safety report and exposure scenarios for communication as a text document. Chesar also facilitates the re-use (or update) of assessment elements generated in a single Chesar instance or imported from external sources.

Further information on Chesar is available on the following website: https://chesar.echa.europa.eu/.

Chemical safety assessment and review - ECHA - Odyssey

Odyssey is an application intended for internal ECHA use. Odyssey is built with the purpose of performing dossier assessment, as an expert system supporting dossier evaluation and inquiry, by providing efficient instructions, consistency and reporting tools for the assessment tasks carried out by the scientific officers. As a rule-based decision support application, Odyssey enables the standardisation and traceability of the scientific decision making within the dossier evaluation and inquiry processes.

Submission system - ECHA - REACH-IT

REACH-IT is the central IT system delivered as a web portal that supports Industry, European Union Member State competent authorities and ECHA to securely submit process and manage data and dossiers. Member States competent authorities, ECHA and Industry actors have access to specific functions of REACH-IT to fulfil their requirements under the REACH and CLP regulations. REACH-IT also provides a secure communication channel between these three parties to help them coordinate the processing and evaluation of data and dossiers.

Further information on REACH-IT is available on the following website: <a href="https://echa.europa.eu/support/dossier-submission-tools/reach-it">https://echa.europa.eu/support/dossier-submission-tools/reach-it</a>.

## 6 User stories about customisation

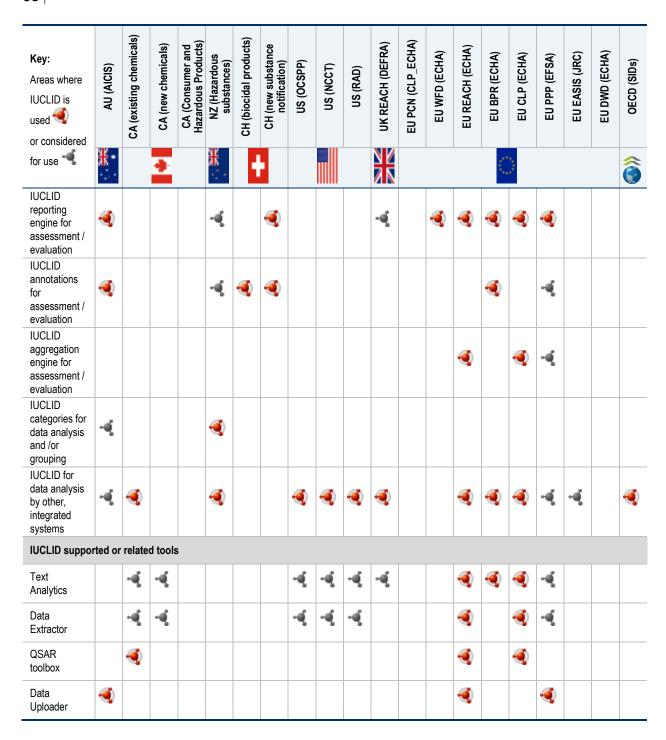
#### 6.1. Overview of the use of IUCLID in OECD member countries

IUCLID is used in multiple regulatory contexts. The table below represents an overview of how IUCLID is used at the date of this publication by different regulatory jurisdictions, regulatory programmes, international and supranational bodies, with an emphasis on IUCLID's format, engines, modules, and API. The table is in the form of a matrix. The left-hand side column represents the different stages of the regulatory process in which IUCLID is used (which can repeat at different points in the process). The top row indicates, at a high level, the regulatory jurisdiction and/or context in which IUCLID is used. The latest overview is available on the IUCLID site at <a href="https://iuclid6.echa.europa.eu/project-iuclid-6">https://iuclid6.echa.europa.eu/project-iuclid-6</a>.

Table 6.1. Matrix view of the use of IUCLID in OECD countries

Key: Areas where IUCLID is used or considered	AU (AICIS)	CA (existing chemicals)	CA (new chemicals)	CA (Consumer and Hazardous Products)		CH (biocidal products)	CH (new substance notification)	US (OCSPP)	US (NCCT)	US (RAD)	UK REACH (DEFRA)	EU PCN (CLP_ECHA)	EU WFD (ECHA)	EU REACH (ECHA)	EU BPR (ECHA)	EU CLP (ECHA)	EU PPP (EFSA)	EU EASIS (JRC)	EU DWD (ECHA)	OECD (SIDs)
for use 📲	₩*		*		÷: -		1								€,	3				
Data collection	and o	dossie	r prepa	aration																
Enter data in a structured format	•	•	•	•	•	•	•			•	•	(	•	•	•	•	•	•	- <b>4</b>	•
Perform pre- submission quality or completeness checks	•				4	•	•				•	•	•	•	•	•	•		-વ્	
Report generator for dossier preparation	<b>-</b> •€						•					•	•	•	•		•		- <b>4</b> į	
Previewing publicly disseminated data	-નું													•			•		-વં	

Key: Areas where IUCLID is used or considered	AU (AICIS)	CA (existing chemicals)	CA (new chemicals)	CA (Consumer and Hazardous Products)	NZ (Hazardous substances)	CH (biocidal products)	CH (new substance notification)	US (OCSPP)	US (NCCT)	US (RAD)	UK REACH (DEFRA)	EU PCN (CLP_ECHA)	EU WFD (ECHA)	EU REACH (ECHA)	EU BPR (ECHA)	EU CLP (ECHA)	EU PPP (EFSA)	EU EASIS (JRC)	EU DWD (ECHA)	OECD (SIDs)
for use 🍕	₩.		÷		NK NK	-									(	3				
Submission p	rocess																			
Receive dossiers / datasets from external users	•				-eį	•	•			<b>4</b>	<b>4</b> )	•	•	•	•	•	•		-4į	•
Integration with submission systems	•			- <b>4</b> į						•	•	•	•	•	•	•	•		- <b>4</b> į	
Validation	•				- <b>q</b>		•				•	•	•	•	- <b>q</b>	•	•		- <b>q</b>	
Dissemination	1																			
Filtering dossier contents														•			•		-4	
Making IUCLID data available to the public	•	•			•						- <b>લ્</b>		•	•			•		- <b>4</b>	
Making IUCLID data available to other authorities or organisations		-4į									-લું			•			•			
Aggregation of dossiers											- <b>વ્</b>			(4)			- <b>4</b>			
Provider agent for the eChemPortal	- <b>લ્</b>													•			- <b>લ્</b>	- <b>4</b>		•
Tasks perform	ned on	IUCLII	) data																	
IUCLID for searching dossier / dataset contents	•	•			•	<b>(</b>	•	<b>(</b>	•	<b>(</b>	•		•	•	•	•	•	ન્યું	ન્યું	•
IUCLID for entering additional assessment information	•	•			<b>④</b>			<b>(4)</b>	•	<b>④</b> )										



#### 6.2. ECHA

#### 6.2.1. Alternative user interfaces

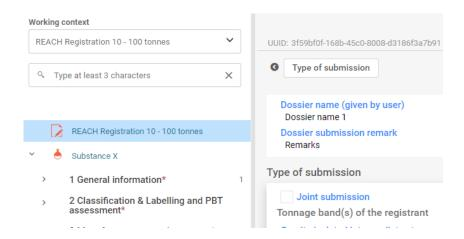
ECHA has developed the web interface. This web interface is the only user interface ECHA maintains and develops. ECHA continuously improves or updates the web interface based on stakeholder feedback as well as regulatory needs. In the first phase of this development, ECHA customised several elements of the

web interface. These are good examples of how alternative user interfaces can be built on top of an IUCLID database and server to help users enter data and fulfil information requirements under different regulatory contexts.

#### Dossier header editing and storage

When running the Validation Assistant or creating a dossier, the user is asked for certain information to identify the regulatory context for which the user is entering data, for example on the Table of contents or the tonnage band. With the web user interface, this process is streamlined by collecting and storing this information in a "Dossier header" at the top of the substance dataset so users do not have to repeatedly enter the same information when re-running the Validation Assistant or creating a dossier.

Figure 6.1. Dossier header view in the web user interface

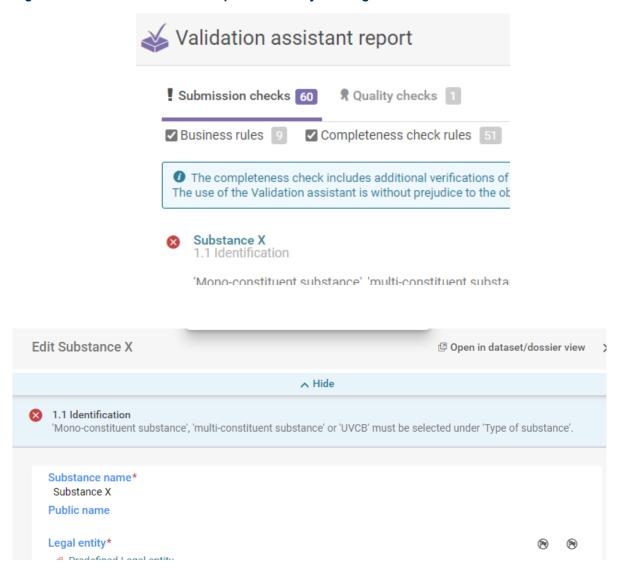


Source: Screenshots of IUCLID 6 6.27.2 build: 10/11/2022

#### Validation Assistant - sticky message

In the web user interface, the Validation Assistant message was made more usable and prominent by showing the validation message when the user goes to the document which needs to be corrected. This was a purely web user interface customisation by using the web browser to store the validation message when going into a document from the validation report.

Figure 6.2. Validation Assistant report and sticky message



Source: Screenshots of IUCLID 6 6.27.2 build: 10/11/2022

#### 6.2.2. Report Generator templates

ECHA has developed a number of report templates designed to extract IUCLID data and to generate a report to be used in various work processes. Three examples of report templates based on requests from authorities and industry are described below.

Example 1: Confidentiality Report (BPR Article 66) (in PDF/RTF/CSV formats)

The Confidentiality Report (BPR Article 66) extracts the confidentiality claims made by companies submitting IUCLID dossiers under the European Union's Biocidal Products Regulation. The report facilitates a regulatory obligation for ECHA and the European Union Member States to process and evaluate the confidentiality claims and follow up the evaluation, if needed, with individual registrants.

#### Example 2: Summary of Product Characteristics (in XML format)

The Summary of Product Characteristics report extracts mixture/product information from IUCLID and generates an XML file. This XML file is compatible with a separate system and is uploaded into this system to help an industry user prepare a Summary of Product Characteristics which is then attached to the IUCLID registration dossier.

#### Example 3: Classification and Labelling report (in RTF/PDF formats)

The Classification and Labelling report extracts information about the classification and labelling of a substance and generates a report which a lead registrant under REACH can circulate to co-registrants to inform them of the classification and labelling of the substance and to initiate feedback on this classification from co-registrants.

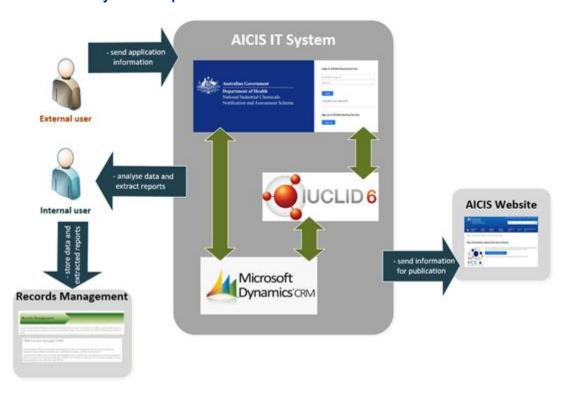
#### 6.3. Australia

The Australian Industrial Chemicals Introduction Scheme (AICIS), within the Australian Government Department of Health, regulates the importation and manufacture (introduction) of industrial chemicals, including cosmetic ingredients, in Australia. AICIS replaced the National Industrial Chemicals Notification and Assessment Scheme (NICNAS) on 1 July 2020.

The AICIS IT System, released in July 2020, provides the ability for importers or manufacturers (applicants) of industrial chemicals to create and submit an application for an assessment certificate (for industrial chemicals not already listed on Australia's Inventory). The AICIS Business Services portal is the external user interface that connects to internal databases including AICIS' IUCLID instance (refer to Figure 6.3).

Custom online forms exposed on the portal enable applicants and other participants (agents or chemical data providers) of a certificate application to provide administrative information (including fee payments) and chemical information. Business-related information received from applicants or other participants is stored in Microsoft® Dynamics Customer Relationship Management (CRM), whilst chemical-related information is stored in AICIS' IUCLID instance. CRM is also used to manage AICIS workflows.

Figure 6.3. AICIS IT System components



#### 6.3.1. Alternative user interface

Integrating AICIS Business Services with IUCLID

Applicants and other participants of a certificate application (portal users) can provide chemical-related information via an upload feature (a portal user can directly upload a dossier that was validated using the Australian ruleset) or by completing the custom online forms (portal forms).

The portal forms utilise the numerous features of IUCLID Public REST API (refer to section 5.2 for further details). Information received from the IUCLID Public REST API is used to render portal forms and to expose the common functionalities and utility operations of IUCLID on AICIS Business Services (refer to Figure 6.4).

Upload dossier

Figure 6.4. Overview of AICIS portal forms

Source: Screenshots of 'Chemical dossier' tab from AICIS Business Services for assessment certificate application; build 30 June 2022

Through the portal forms users can create and update reusable references (inventory documents such as reference substances, literature references and sites) and substance datasets. Information entered by users is written/passed to related records (e.g. inventory documents and endpoint summary records) in AICIS' IUCLID instance during the creation and update of the portal form.

Once chemical information has been received by AICIS for a certificate application the data contained in the dossier(s) will be copied to create a complete dataset in AICIS' IUCLID instance for AICIS assessors to conduct the risk assessment.

Additional features have been included in a number of portal forms to assist users with providing chemical-related information to AICIS. These features include the automatic generation of dossiers when a user submits their chemical-related information to AICIS and exposing a subset of IUCLID fields on certain types of portal forms (such as endpoint study records). The additional filters applied during the rendering of portal forms expose fields to capture the basic information required for a certificate application. As the risk assessment of industrial chemicals in Australia is managed by AICIS and not by industry, the remainder of the information will be entered by AICIS assessors during the risk assessment.

AICIS data managers conduct an impact assessment before a new version of IUCLID is installed in AICIS' IUCLID instance. AICIS data managers focus on reviewing changes made to the IUCLID format and identifying the changes that impact the functioning of the portal forms along with business and contact information mapping.

A summary of the impacts affecting the integration of IUCLID is provided to developers so that the required changes to systems connected to IUCLID can be made. This includes: applying changes to the data model used by AICIS Business Services; and updating the fields excluded from portal forms.

The general process followed includes:

- Review the new IUCLID format documents provided by ECHA. AICIS data managers start this
  review as soon as the first new IUCLID format is available to download.
- Identify changes to IUCLID format that will require update or modification of AICIS Business Services or Microsoft® Dynamics 365®.
- Identified required changes are discussed with developers who undertake their own review.
- According to the type of format change, developers modify logic or mapping used by AICIS Business Services or modify the JSON file used to filter IUCLID metadata.
- Developers and AICIS data managers undertake targeted and general testing.
- After solutions have passed testing, they are prepared for deployment in the next major IT release.

Targeted testing is then conducted on the modifications made to the AICIS IT system integrated as a result of the IUCLID format change. One example of targeted testing is confirming that the expected IUCLID fields are exposed on the portal forms based on the exclusion list. Another example is confirming that the fields used by the Validation Assistant are on the forms.

For the initial stages of the impact assessment, AICIS data managers rely on the format and comparison documents provided by ECHA leading up to the major release. The IUCLID format document for the current version of IUCLID installed in the AICIS instance of IUCLID contains field tags that indicate:

- fields exposed or excluded from portal forms;
- fields used by the Validation Assistant; and
- data types included in the current data model.

By mapping the field tags from the current version installed to the new format, changes to the format that require either an update or modification at the filtering or code level can be identified. An example of a code level change is adding a new data type to the data model used by AICIS Business Services. An example of a change required at the filtering level is to expose or exclude new fields that have been added in IUCLID.

The tools used to review and identify changes to the IUCLID format include:

- Power Query Editor (Microsoft® Excel® version) which make the mapping process efficient by merging datasets.
- Notepad++, used to review the JSON file used to filter IUCLID metadata.
- A custom program, used to convert the IUCLID format information contained in Excel into JSON format.

General testing involves end to end testing and ensuring that the alternative UI is working as expected and that chemical, hazard and exposure data are written correctly, and as well as, that all validation rules are working as expected. Any failures detected during testing are notified to developers for correction. The testing phase continues until no issues are identified and the system works as expected. Once solutions implemented by the developers have passed testing in the non-production environments, the solutions are deployed to AICIS production instance of IUCLID.

#### Integrating CRM with IUCLID

AICIS employs two databases, CRM and IUCLID, to manage business-related and chemical-related information, respectively. A number of applications related to the introduction of an industrial chemical into Australia require information to be linked between the two databases.

Universal Unique IDentifier (UUID) generated in AICIS' IUCLID instance are used to link the two databases. The UUIDs are stored in CRM at the business, chemical and application level. For certificate applications, the related substance dataset URL is stored in CRM, enabling AICIS assessors to launch the substance dataset in IUCLID from CRM.

#### 6.3.2. Validation

AICIS worked with the IUCLID Management Group (IMG) to select rules from the existing library of validation rules that catered for the information requirements of AICIS. The majority of rules configured for certificate applications are from the existing library with minor modifications to the message content and how the rules were configured (failure vs warning). In addition, four new custom rules were developed with the assistance of IMG.

#### Additional features incorporated into the portal

The new customisation available in the web user interface for showing the Validation Assistant message on documents (that require correction) was incorporated into the portal forms. A user can navigate to documents requiring correction from the validation report and once the document has loaded, they will be able to view the validation message at the top of the document.

#### 6.3.3. Design considerations

Australia has information requirements for industrial chemicals that are currently not covered by documents in IUCLID. To enable this information to be stored in IUCLID, AICIS worked with the IMG to customise a number of documents in ITEM.

#### Dossier header editing and storage

To accommodate the different certificate application types and occasions where multiple participants (applicants, agents and chemical data providers) are contributing information, a customised dossier header was created. This dossier header enables each applicant or participant of an application to provide information about the chemical that they are in possession of, whilst protecting confidential business information. The dossier header also enables validation rules to be configured to reflect the information requirements based on the certificate application type selected. Additionally, the dossier header for the Australian-specific TOC AICIS assessment and evaluation was customised to identify key administrative aspects of the assessment/evaluation (e.g. purpose, type, focus).

#### Polymer characterisation

In the identification of reactive functional groups (RFGs) to aid in the characterisation of polymers, the RFGs are separated into individual tables based on the level of concern. Included in the design consideration is the content of picklist values for particular fields and regulatory treatment of low concern RFGs (e.g. those do not require functional group equivalent weight [FGEW] calculation).

#### PBT document

The CORE PBT and summary document has been slightly modified in the Australian-specific TOC. The concept of vP (very Persistent) and vB (very Bioaccumulative) does not exist in Australian legislation and as such was removed from the flexible record.

#### Assessment and Evaluation Statements

A new document has been designed in an existing Australian-specific TOC to record risk assessment information, recommendations to Australian prescribed bodies, and high-level summaries of assessments/evaluations. Majority of the fields included in this new section would otherwise come from existing IUCLID fields that would be re-purposed or from an external system (e.g. customised CRM fields or documents stored in local/shared drive). This document will enable risk assessments to be written directly to IUCLID. Consideration in the design of this section was based on the ability for information to be disseminated easily using IUCLID, especially in the Australian context. Additionally, the inclusion of this new section greatly assists in the publication of AICIS Assessment/Evaluation Statements following completion.

Commercial Evaluation Authorisation (CEA) and Pre-introduction Report (PIR)

The CEA TOC is similar to the certificate application working context with an additional section on the additional information required for this application type. This TOC has no portal component and will be used mostly for internal purposes.

PIR submissions from Australian industrial chemical importers and manufacturers are currently stored in CRM. The PIR TOC has been designed building on an earlier prototype and has been implemented and made available internally with no interface in AICIS Business Services at this stage. Dynamic content rules are applied to this TOC. Existing submissions from CRM will be migrated to IUCLID using the PIR TOC to further enhance AICIS' chemical intelligence capability.

#### 6.3.4. Data entry

AlCIS' certificate application working context has alternative user interfaces consistent with the information requirements relevant to each type. When applicants submit their chemical-related information through the portal forms, dossiers are generated per participant (applicant or chemical data provider) in AlCIS' IUCLID instance. These dossiers are then converted to datasets which AlCIS assessors can then screen and update during the risk assessment of the chemical. AlCIS plans to maintain one dataset for an assessment/evaluation. Where additional information is gathered from literature reviews or further information obtained from applicants, it will be added manually by internal users as separate documents to the dataset.

For assessments and evaluations conducted by AICIS outside of the certificate application process new datasets will be created and the Australian-specific assessment and evaluation TOC is used for internal assessments/evaluations. Naming conventions are adopted to distinguish for example, datasets created for other processes or datasets created for the same Reference Substance. A similar process to updating datasets related to certificate applications will be followed for these other applications and evaluations. Internal users will manually add information gathered from literature reviews or obtained from specific stakeholders that provided information as part of a voluntary or mandatory call for information. The AICIS' IUCLID instance can preview publicly-disseminated dossiers, and information from these dossiers can be utilised in subsequent assessments/evaluations. There is opportunity to merge datasets once the outcomes have been determined.

Upon finalisation and publication of the assessments/evaluations, the datasets will then be converted into dossiers and saved in the Australian Government Department of Health's records management system.

#### 6.3.5. Annotations in data management and risk assessments/evaluations

Annotations is an IUCLID feature that has provided AICIS a way to digitise information previously captured in Word and PDF formats. AICIS utilises Annotations to connect metadata directly to information to which they are related. The metadata include internal discussions between assessors and peer-reviewers, assessors' evaluation of the outcomes based on the available information, and details on applicant requests for further information.

AICIS uses several features of annotations in data management and risk assessments. An example is the annotation type which is used to categorise information used in different processes. The type 'communication with the applicant' enables the grouping of questions to be sent to applicants and to track what information has been provided. Categorisation and grouping of metadata via annotation type also assists in further analysis and generating business insight.

#### 6.3.6. Reporting

AICIS will customise several reports using the Report Generator feature. Examples of generated reports include assessments/evaluations for internal peer review, screening reports of hazards by way of GHS classifications, AICIS Assessment and Evaluation Statements, and reports to facilitate data exchange/dissemination to other risk assessment agencies or regulators. Reports will be generated from Substance and Category datasets.

Specific to the AICIS Assessment and Evaluation Statements, the output (PDF or RTF) is designed ready for publication in the AICIS website. The output file in XML and/or CSV formats will be investigated further.

AICIS prepared the report specifications of the output file and associated IUCLID field identifiers and sought advice from ECHA in writing the report template (FTL format). "Common modules" were re-used in the FTL formats for ease of designing the report templates and to be consistent with the IUCLID-default chemical safety report (CSR) format. The generated FTLs are then loaded in IUCLID for report generation.

In addition to creating custom reports using Report Generator, AICIS will also use Microsoft® Power BI® to develop reports and output in various formats.

#### 6.3.7. Data migration

Inventory/Reference substance

The Inventory is the AICIS regulatory tool that determines the regulatory treatment of industrial chemicals based on whether these are unlisted or listed in the Inventory. AICIS currently uses an internal chemical register which contains the record of all chemicals and links them to business applications including certificates, authorisations and inventory processes. The chemical register is maintained in CRM. AICIS will manage reference substances in IUCLID to maintain alignment with the chemical register.

IUCLID's data structure (modular approach) and functionality provides an effective means of sharing data internationally, and, as such, AICIS imported its register into its instance of IUCLID. To facilitate this process, third party software Altova® MissionKit® (Altova® MapForce®) was utilised to map chemical data from the SQL Server database into the required XML files, following the specified XML format described by the IUCLID XML schema definition files (xsd files). These were then packaged into an i6z archive file. As a result, approximately 40,000 chemicals on the register were imported as Inventory records into an earlier version of AICIS' IUCLID instance.

#### Legacy assessments

AlCIS has legacy systems, built on Access and SQL Server databases, which contain assessment information for more than 20,000 chemicals. The information can be exported as flat files (XLS format). Most of the fields are in free text format and do not align with the structured data format of IUCLID. Mapping of the source datatypes to the identified IUCLID fields is planned to transform the information for eventual migration. ECHA presented options for the migration activity including the development of the IUCLID Uploader tool.

#### 6.3.8. Other functionality

Category entity

AICIS is using the Category entity to manage the assessment and evaluation of groups of chemicals from consolidated assessment certificate applications or evaluations initiated by AICIS. Working context for category and dossier headers to facilitate this work in IUCLID have been implemented.

Template entity

The Template entity is used for several purposes which include: inserting data in multiple sections to be copied/inherited to Substance or Category datasets and creating a standard set of preferred text to be used in internal risk assessments and evaluations.

Data extractor and Text Analytics

The IUCLID add-ons, Data Extractor and Text Analytics, are planned to be used in the future.

#### 6.4. Canada

#### 6.4.1. Migration of legacy data

In 2013, Canada installed its first IUCLID instance. As part of the initial work, a project was initiated to migrate data from legacy databases into the new instance of IUCLID.

In total, over 86,000 records needed to be migrated from the legacy systems. Flat files (XLS format) were exported from the two legacy systems (an Oracle database and an Access database). A separate Microsoft® Excel® with SMILES data was also available. With the help of a consultant, a script was created to insert the data from the flat files into IUCLID. The biggest challenge was mapping data elements from the legacy systems to the IUCLID fields, as well as describing logic to create Reference Substances/Substances versus just updating existing IUCLID Reference Substances/Substances.

The mapping of data elements involved identifying data in the legacy systems and determining how it should map to IUCLID fields and also included the challenge that sometimes there was not always a "one to one" relationship. Further, as Canada migrated the data, it wanted to transform some of the data to create more standard entries in IUCLID. For example, previous system IDs were migrated into the "Other IT System Identifiers" field, and, the "Regulatory program" field "Other" option was used to add legislative specific chemical identifiers.

Regarding the challenge of "create vs update", this logic was followed: the order of insert/update was to first address the Reference Substance data, so that when Substance data were added, links to existing Reference Substances could be created. As such, the first step for the Reference Substances, so that

CUSTOMISATION OPPORTUNITIES OF IUCLID FOR THE MANAGEMENT OF CHEMICAL DATA - 3RD EDITION @ OECD

duplicate records for the same chemical were not created, was to have the script first query IUCLID to determine if a Reference Substance already existed for data that were being migrated (by comparing CAS numbers). If a Reference Substance already existed in IUCLID, then some fields of the Reference Substance were simply updated using key migration data (e.g. adding a name, adding a SMILES). However, if the Reference Substance did not exist, then the Reference Substance was created and the data were migrated into the new Reference Substance. Once the Reference Substances were created or updated, Canada could then begin the migration of key Substance data by creating new Substance records and then linking them to the related Reference Substances.

#### 6.5. New Zealand

In New Zealand, hazardous substances are primarily regulated under the Hazardous Substances and New Organisms (HSNO) Act administered by the New Zealand Environmental Protection Authority (EPA). Other legislation and agencies also have roles across the regulatory landscape of hazardous substances, including the Health and Safety at Work Act administered by WorkSafe New Zealand.

The HSNO Act requires that all hazardous substances (including both individual chemicals and mixtures) imported or manufactured, must be done so in accordance with an approval issued under the Act. The majority of hazardous substances are regulated under approvals called group standards. Group standards are approvals for a group of hazardous substances of a similar nature, type or use and set out conditions to manage them safely. The remainder of substances, mostly agrichemical and pesticide products have individual approvals covering specific risk assessment and risk management measures.

The NZ EPA implemented IUCLID 6.5 as its hazardous substance database in 2021 concurrently updating its hazardous substance classification system to the GHS version 7. The decision was made to move to IUCLID for global alignment and anticipated opportunities for the easy import of data on hazardous substances and data sharing.

#### 6.5.1. Data migration

The data from the EPA's existing hazardous substance database was migrated to IUCLID using Microsoft® Azure® data/integration pipelines to extract, transform and load the existing database records into staging tables and then into the final i6d/i6z file structures for loading into IUCLID using the import functionality. Around 33 000 substances and 15 000 mixture datasets were migrated.

The existing fields in the previous database were mapped to IUCLID destinations. Where there were gaps NZ-specific documents were designed. Some issues such as the need to record the HSNO approval number (unique identifier) in the new Regulatory History document, whilst also requiring it to be searchable within IUCLID required creative solutions. In this case a link to the Regulatory History document field was created from the Regulatory Identifiers, which is a searchable field.

#### 6.5.2. Data entry

The NZ EPA works from datasets rather than dossiers and maintains a single dataset for each hazardous substance. Data for new substances and mixtures is currently entered manually but the EPA is working towards receiving dossiers from applicants for the more complex data-rich applications. This will greatly improve efficiency and reduce the likelihood of transcription errors by introducing a degree of automation. To avoid duplication of records the mixture dataset will be created manually in IUCLID (including its composition document) and then the appropriate documents (Endpoint Study Records and Endpoint Summaries) will be imported from the dossier into that dataset for assessment.

CUSTOMISATION OPPORTUNITIES OF IUCLID FOR THE MANAGEMENT OF CHEMICAL DATA – 3RD EDITION © OECD 2023

The standard IUCLID web user interface is used. As the database is only used internally, a custom UI was not required.

A comprehensive training programme was given to staff using IUCLID as part of the implementation. This involved presentations and exercises for each step of the data entry process, including searching for records and using reports.

#### 6.5.3. Design of new documents

The NZ EPA database project team worked with ECHA to customise IUCLID for NZ-specific use. Several new documents were designed to record NZ regulatory information, risk assessment information and the HSNO classification and controls. New HSNO working contexts and HSNO Table of Contents were also designed to view the documents we use. Some were named more appropriately for NZ use.

More recently the team has also been involved in the projects to update OECD Harmonised Template #50-2 on Toxicity to terrestrial arthropods and to harmonise the Endpoint Study Summaries.

Ensuring that IUCLID is kept as a global system so that it is applicable to a variety of regulatory contexts while also making it function for specific regulatory contexts is challenging. This requires compromise in that NZ EPA uses documents designed for different contexts which do not perfectly fit NZ requirements.

#### 6.5.4. Other functionality

The NZ EPA uses the category functionality to manage its group standards and the substances and mixtures that are linked to them and to collate related datasets e.g. those involved in large applications or pesticide groupings. It is not being used for read-across assessments.

The NZ EPA also intends to use the validation assistant to ensure dossiers are submitted with all the required information and implement internal data quality checks to support this. This has not yet been implemented however.

#### 6.5.5. Reporting

The NZ EPA has created a custom IUCLID report to view key regulatory information for a substance or mixture, the Classification and Controls Summary report. We are also working towards producing our science memo (staff assessment report) using the Report Generator. This would use the common modules for reporting data from IUCLID.

The main reports used by NZ EPA require reporting of data across multiple substances/mixtures. These reports are designed in Microsoft® Power BI® as the IUCLID Report Generator does not handle data across multiple datasets.

The data from endpoint summaries, GHS classification, and some NZ specific documents are exported into a reporting database hosted on the Microsoft® Azure® platform. The reporting database converts the IUCLID object-oriented structure into a logical model and is updated with deltas from IUCLID via a custom API based on the IUCLID API Extension Framework.

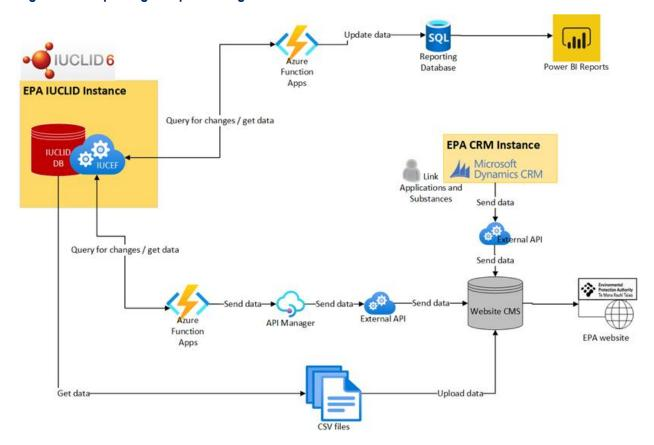
A database access layer of database views is accessed by Power BI to produce the end user reports. All reports can be exported into Microsoft® Excel® for further manipulation if required.

The key Power BI reports are:

- search for all substances and mixtures with a particular classification,
- search for all mixtures with a particular component.

- mixture spreadsheet contains the composition and key data for components of a mixture allowing calculation of the mixture hazard classification (a process known as "mixture rules").
- name search allows searching across all name fields in IUCLID to find a particular term or name
- list of substances on the NZ Inventory of Chemicals (NZIOC)
- list of substances on our Chemical Classification and Information Database (CCID).

Figure 6.5. Reporting and publishing solution of New Zealand



#### 6.5.6. Web publishing

The NZ EPA has three online searches to which it publishes data from IUCLID:

- Approved Substances with Controls data on approved chemicals and mixtures and their controls.
- Chemical Classification and Information Database the classifications of chemicals and supporting data.
- NZ Inventory of Chemicals.

The CCID web search can also be found on the eChemPortal.

The publishing system polls IUCLID regularly for changes using a custom IUCLID6 extension query. It utilises the Microsoft® Azure® platform of functions, queues and timers.

## OECD activities and procedures related to IUCLID

#### 7.1. The IUCLID Customisation Forum

A public collaborative website, the IUCLID Customisation Forum, is available and managed as a project of the OECD Environment Directorate in coordination with the European Chemicals Agency. The aim is to provide a platform for IUCLID users to share and exchange informally around customised elements for IUCLID in order to create efficiencies and promote harmonisation. IUCLID users can share ideas, samples of their work, as well as post questions and answers. The Forum can be used by those building Report Templates or any other element of IUCLID which can be configured by a user for their specific processes. The website is found here https://one-communities.oecd.org/community/iuclidcustomisation.

### 7.2. Overview of the collaboration of the OECD IUCLID Users Group Expert Panel and ECHA

Several regulations in Europe state that the development of IUCLID is a way to support the regulatory processes in terms of collection and management of data on chemicals, and the European Union law stipulates the need to work in collaboration with the Organisation for Economic Co-operation and Development (OECD) to reach greater harmonisation of the data format<sup>1</sup>. The European Chemicals Agency (ECHA), as the implementing body for a number of EU regulations and Directives and in partnership with European Food Safety Authority (EFSA) to support the use of IUCLID for the Plant Protection Products regulation, has the task to develop and maintain IUCLID and the underlying format in collaboration with the OECD.

This collaboration takes place in the OECD IUCLID User Group Expert Panel. The Expert Panel identifies worldwide business requirements for enhancement of IUCLID independent of the context, giving priority to needs identified by users in regulatory settings. The Expert Panel discusses the relevance of any new OECD Harmonised Template Reporting Chemical Test Summaries (OHTs) for the IUCLID user community and recommends whether to implement it as part of the IUCLID format. It is also consulted for the prioritisation of changes to IUCLID, the impact of those changes, and at times testing of implemented changes prior to release, as well as collecting and setting priorities for user needs on related tools which support the use of IUCLID.

ECHA takes the recommendations of the Expert Panel into consideration and manages the actual implementation of changes to address the identified user needs. ECHA guarantees the maintenance of the application and plug-ins allowing the addition of specific features to the application enabling customisation (extension points) and manages a Helpdesk that can be contacted in case of issues in the

standard use of the application. The IUCLID Management Group (IMG) at ECHA is responsible for this work.

#### 7.3. Procedure of the OECD IUCLID Users Group Expert Panel

The OECD IUCLID Users Group Expert Panel is composed of members nominated by governments and stakeholders of the OECD Chemicals and Biotechnology Committee and its subsidiary bodies. It is cochaired by a representative of ECHA, on behalf of the European Commission, and a staff member of the OECD Secretariat. The work of the Expert Panel is carried out via web conferences and an annual meeting. Workshops or web conferences can be organised on specific projects involving the relevant parties. At a minimum, a report on these parallel activities takes place each year during the plenary session of the Expert Panel.

#### 7.4. Procedure for developing/revising the OECD Harmonised Templates

Proposals to create new OHTs, or revise existing OHTs, come from different avenues:

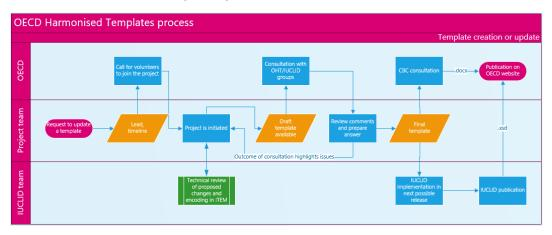
- As most templates are built to cover the reporting needs of tests made according to the OECD Test Guidelines (TGs), the OHTs need to be adapted to updates of the existing TGs and new TGs that are issued every year.
- Proposals can come from other subsidiary bodies or expert groups to the OECD Chemicals and Biotechnology Committee to cover specific reporting needs not yet included in the OHTs or suggest necessary revisions.
- Proposals for improvements may be received from stakeholders who use systems based on the OHTs.
- Stakeholders may also see a need or opportunity to further harmonise data formats so that they
  are made applicable across different regulatory contexts. This harmonisation may be for existing
  OHTs or for templates that are not yet official OHTs.

The OECD Expert Group on the OECD Harmonised Templates (OHT Expert Group) supports the creation and revision of the OHTs. Experts are nominated by national authorities, industry and observer organisations interested in chemical test reporting issues and the interface between Test Guidelines and related databases. The drafts of new or revised templates undergo a thorough review process before their publication:

- Pre-draft (new or revised) documents are usually developed in Word format by ad hoc experts (usually from national authorities) of the test guidelines and endpoint covered by the Template. The OECD Secretariat co-ordinates this development.
- Draft documents are circulated for comments and suggestions under written procedure to the OHT
  Expert Group, as well as other OECD bodies such as the IUCLID Users Group Expert Panel, the
  Expert Group on the Electronic Exchange of Pesticides Data where relevant, and the authorities
  developing the OECD Test Guidelines.
- Comments received are considered by the ad hoc experts and the OECD Secretariat for finalising the draft templates. Depending on the nature and the extent of the changes brought to the initial drafts, further round(s) of comments by the OHT Expert Group might be necessary.

- 4. Draft templates are then entered in the IUCLID Template Manager (ITEM) in order to produce the (final) draft technical package for the OHTs (Word format, XML Schema file, etc.) and allow to test their implementation and analyse their impact in IUCLID.
- 5. The (final) draft templates are submitted to the OECD Chemicals and Biotechnology Committee for comments and endorsement under written procedure.
- 6. The revised and new OHTs are published on the OECD Website.

Figure 7.1. OECD Harmonised Templates process



## 7.5. Coordination of activities between the Expert Panel and ECHA to vet changes to the IUCLID formats

The updates of the OHTs and the associated changes to the underlying IUCLID format are synchronized, when possible, in a review and agreement cycle. The aim is to release one major version of IUCILD with updated formats, including updated and/or new OHTs, per year. In addition to the OHTs, there may be other updates to IUCLID, such as adapting it to specific formats, like the Globally Harmonized System of Classification and Labelling of Chemicals<sup>2</sup>.

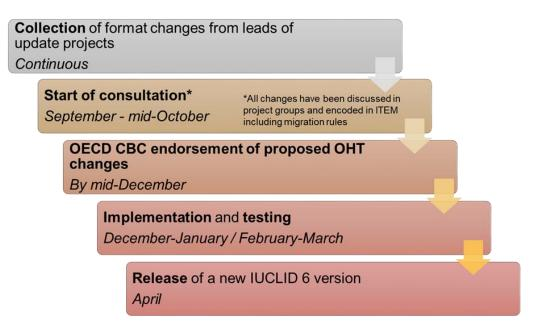
The OECD Expert Panel takes part in this review cycle for major releases of IUCLID.

- 1. Information is continuously collected in a requirements inventory (backlog) from different sources including the Expert Panel, the OHT Expert Group, and the IUCLID Helpdesk.
- 2. Proposed changes are encoded in ITEM together with the associated migration rules and dynamic content rules.
- 3. Draft changes are shared with the Expert Panel and other IUCLID users (the OHT Expert Group and other relevant groups on the changes affecting the OHTs) for consultation and impact analysis on integration points between the latest version of IUCLID and IUCLID modules (report templates, Derived No-Effect Levels [DNEL]) tool) and for other applications integrated with IUCLID, documenting the following dependencies:
  - integration scenarios (why?)
  - dependencies to the IUCLID format (list of paths)
  - dependencies on IUCLID modules (IUCLID public Application Programming Interface (API), filtering, reporting, validation assistant)
  - dependencies on service interfaces (Java API and web services API).

If the project lead of proposed changes cannot achieve agreement on an identified issue within four weeks, implementation of the change will be postponed to the next IUCLID release cycle.

- 4. The format changes are then implemented in the system for testing before release of the next version of IUCLID. Migration functionality between the previous format and the updated format (backward and forward migrations) are implemented at the same time as the format changes in order to facilitate testing.
- 5. When relevant, the (final) revised OHTs are submitted to the OECD Chemicals and Biotechnology Committee (CBC) for comment and endorsement under written procedure, as necessary for substantial changes (not for small editorial improvements).
- 6. The release of the major version of IUCLID with format changes is targeted for the beginning of the second quarter of each year.

Figure 7.2. Targeted yearly schedule for IUCLID (IUCLID CORE, DOMAIN and OECD) format changes



Not all harmonised documents have the same usage level. A change to a harmonised document, requested after the proposed deadline, could be implemented if all impacted organisations approve the change and there is still a possibility to perform the circulation and endorsement processes.

Some changes to the IUCLID format can be done between major versions, and are limited to:

- Custom document definitions, which are a user interface presentation of the underlying IUCLID format. Note that the underlying IUCLID format does not change when using or changing Custom document definitions, which means that the adaptations possible to be made to the Custom definitions are within the scope permitted by the IUCLID format;
- ii. Organisation of the Table of Contents, such as moving or renaming sections and adding existing documents that are already part of the existing IUCLID format (but that were not part of the modified Table of Contents):
- iii. For documents that are part of a specific definition provider (i.e. not harmonised at OECD level)
  a) the labels of the sections;

- b) the fields names and the phrases labels in picklist;
- c) the help text which is displayed as part of the field-level support in the interface,
- d) the dynamic content rules;
- e) the linked document or entity representations determined by the 'document summary' parameter.

The IMG must still be notified of such changes in order to check the absence of impact of the changes on the harmonised format and plan the update as part of an IUCLID Service release.

#### 7.6. Coordination of activities for changes to the formats for specific legislations

Developments of formats for specific legislations or data collection processes can be released when needed as part of an IUCLID update, since this will impact solely the users of the specific legislation and not all IUCLID users.

For authorities who have customised IUCLID for specific legislations, the timing of the first implementation is most important and needs to be planned carefully as it is usually driven by a legislative deadline.

Each year, owners of Definition Providers should define a deadline for changes to be implemented for their specific Definition Providers. The deadline should be **no later than the end of November** to be included in the standard ECHA IUCLID cycle for the major release of the year.

However, it is always recommended to inform the IMG as early as possible in order to identify timely changes that could be implemented at a more harmonised layer of the IUCLID format. To this end, an Microsoft® Excel® file, Inventory of IUCLID Documents, is available. This Inventory contains an overview of available IUCLID Documents with a short description on the use, purpose, objective of the IUCLID document and/or link to full documentation. This overview serves as a basis for a review of evolutions and extensions and harmonisation opportunities in order to facilitate the process to promote harmonisation of formats of OECD Harmonised Templates (OHT) and other IUCLID documents while keeping the individual customisations within a reasonable limit. It is updated quarterly by Owners of Definition Providers and made available to the Expert Panel. This Inventory highlights planned updates and harmonisation efforts.

In order to prepare for a major IUCLID release, Definition Provider owners who have integrated IUCLID within their organisations, and possibly with other integrated applications as well, should:

- Regularly provide updates to the Inventory of IUCLID Documents.
- Regularly check the draft formats of others Definition Provider owners.
- Understand the impact of an IUCLID format change on their system.
- Identify the tasks needed for an update, explore possibilities to streamline them, plan for the adaptation tasks to be performed every year.
- Inform the IMG about the fields used by their applications, particularly if only a subset of the fields
  are used, so that the IMG can upload this list in ITEM to be added to the comparison reports and
  facilitate the impact assessment.

#### **Notes**

 $<sup>^{\</sup>mathrm{1}}$  For example, article 111 of EU regulation (EC) 1907/2006 - REACH

<sup>&</sup>lt;sup>2</sup> The website of the United Nations Economic Commission for Europe regarding the Globally Harmonized System of Classification and Labelling of Chemicals (GHS) [http://www.unece.org/trans/danger/publi/ghs/ghs\_welcome\_e.html]

## **Glossary**

Block A Block is specific to the IUCLID Template Manager (ITEM). It

is designed to help re-use sets of fields in two or more

documents.

Custom Document Definition A special IUCLID document that has the only purpose to define

an alternative UI form for another document definition.

Dataset All the data are entered and stored in IUCLID in logical datasets

containing documents and entities. Datasets contain editable

data.

Definition Provider The IUCLID format is separated in different groups of defined

data formats depending on the source of the definition of the format. A group is expressed as a *Definition Provider*. The name of a Definition Provider often reflects the name of the source, an organisation (e.g. OECD), a legislation (e.g. EU\_REACH), or an element which provides the definition of the format as well as the business processes for changing the format for which it is

responsible..

Definition Provider Type A Definition Provider Type indicates the level of harmonisation

that a *Definition Provider* has reached. The management of the IUCLID format reflects this structure. At the time of publication of this document, there are three different levels of harmonisation represented by Definition Provider Types. The principal three Definition Provider types are the OECD, IUCLID CORE (CORE), and IUCLID DOMAIN (DOMAIN) in which agreement has been reached across regulatory jurisdictions and/or programmes as to what data are required under these definitions. The Regulatory-specific Definition Provider Type covers Definition Providers which reflect individual regulatory

programmes such as the EU's REACH regulation.

Document (IUCLID document) Documents are a collection and container of IUCLID fields for a

specific type of information where data can be entered and stored inside the IUCLID database. Each field has a number of components. The primary component is the datatype, which governs what type of IUCLID fields it is. Based on the datatype, documents can re-use Entities, Text templates and Phrasegroups (and their Phrases). Documents can also directly

re-use Blocks.

CUSTOMISATION OPPORTUNITIES OF IUCLID FOR THE MANAGEMENT OF CHEMICAL DATA – 3RD EDITION © OECD

Dossier A Dossier is a read-only snapshot of a dataset and includes a

dossier header containing information on the intended

submission.

Dossier header An IUCLID document that represents the root document of a

dossier.

Endpoint study record An Endpoint study record is a document (template) in IUCLID in

which data are entered to describe a study, for example Melting

point / freezing point.

Endpoint summary An endpoint summary provides a document (template) in

IUCLID in which information is entered about a grouping of

endpoint study records.

Entity (IUCLID entity) Entities are the re-usable/linkable elements of IUCLID, such as

reference substances, legal entities, test materials etc. These entities, once entered in IUCLID, are stored in an inventory and

can be re-used and linked to documents.

language XML, and XML Schema definition files (.xsd) for all IUCLID 6 entities and documents. In addition, the format is made

available in a more readable version (.doc).

Phrasegroups Phrasegroups are displayed as picklists in IUCLID and contain

Phrases.

Phrases are items which make up a picklist.

Working Context is defined in the IUCLID Template Manager

(ITEM) to identify and define a regulatory context or data process. The Working Context contains key elements of the IUCLID interface, including the Table of Contents (TOC) and sub-TOC, to be used by the data provider in order to easily identify the relevant information requirements, the associated

dossier header and custom entities.

Table of Contents (TOC) A Table of Contents (TOC) is an IUCLID section tree which

organises the information requirements of a particular working context, and provides entry points to the documents IUCLID

users can create, edit, view, and export.

Text templates Text templates are pre-defined texts which appear in IUCLID

text fields to guide users on what information to enter and act

like a guidance template.

<end of document>

IUCLID (International Uniform Chemical Information Database) is a software application designed to record, store, maintain and exchange data on chemicals. It is a key software application for both regulatory bodies and the chemical industry where it is used in the implementation of various regulatory programmes. IUCLID can be customised and configured to manage chemical data in different contexts and is a platform employing globally harmonised data elements pertinent to chemicals. It is continuously updated to provide greater customisation, extension and integration with other tools.

This third edition provides the latest updates on IUCLID features and processes, including the use of PostgreSQL, an updated matrix view of the use of IUCLID in OECD countries, the new release schedule, and information on new tools to support the use of IUCLID (Data Uploader) and the IUCLID Customisation Forum.

### oe.cd/iuclid

