# Society at a Glance 2014 Highlights: AUSTRIA OECD Social Indicators





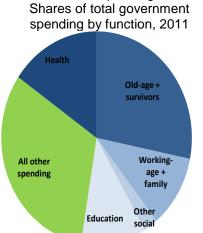
Austria is one of the top OECD spenders on pensions after Italy and France. Public social spending on pensions (old age and survivors) accounts for 13.5% of GDP whereas the OECD average stands at around 7.8% of GDP. Spending on families and unemployment, sickness and disability benefits is, however, relatively low in Austria.

There is a substantial labour potential among women in Austria. While employment rate for men is 77%, the rate for women is 68%. Since part-time work is widespread among women, the gap in full-time equivalent employment rates is approximately the double.

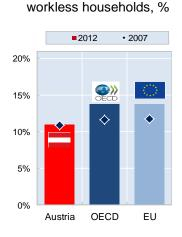
## The share of workless households is relatively low

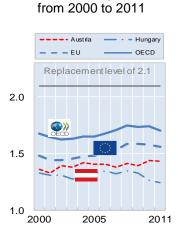
- Austria has been relatively less affected by the economic crisis in comparison to other OECD countries. The employment rate even slightly increased for both the native-born and foreign-born population by about 1 percentage point whereas the OECD area has seen a decrease in employment in many countries.
- The unemployment rate was in the 2<sup>nd</sup> quarter 2013 among the lowest at 4.7% whereas the OECD average stood at around 9.1%.Youth and the older population have even registered a slight decrease in unemployment from 2007 to 2013.
- 11% of adults live in workless households in Austria, a rate lower than the OECD average of 14%.
- Austria, with an annual education expenditure per student at USD 12 500, belongs to the top 5 OECD countries after the United States, Switzerland, Norway and Denmark. The OECD average stands at around USD 9 300.

Shares of adults living in



Social spending:





Total fertility rate

# The period in retirement is relatively long

- For every person over the age of 65, Austria has 3.4 people of working age. This falls considerably below the OECD average of 4.2.
- Austrian women can expect to live 26.1 years in retirement. This is 3.5 years longer than
  the OECD average of 22.5. Also Austrian men can expect a longer period in retirement
  than the OECD average: 20.4 and 18.1 years respectively.
- The fertility rate of 1.43 children per woman is below the OECD average of 1.70, and even further away from the demographic replacement rate of 2.10.

# The feeling of safety is relatively high

- In Austria, 85% reported that they feel safe walking alone at night. Only in Norway and Slovenia is this share higher. Confidence in the local police is above the OECD average.
- When asked to rate their general satisfaction with life on a scale from 0 to 10, Austrians recorded a 7.4, above the OECD average of 6.6.

## Scoreboard: selected social indicators

(Click on indicators for full data and information)

	Pre-crisis			Latest year		
	Austria	EU	OECD	Austria	EU	OECD
Annual disposable household income in national currency, latest year prices Average Bottom 10% in USD, latest year PPPs and prices	25 000 9 800	 	 	26 300 9 600	 	 
Average Bottom 10%	29 100 11 400	22 900 7 900	23 100 7 300	30 600 11 300	22 900 7 700	23 100 7 100
Total Fertility rate	1.41	1.63	1.75	1.43	1.59	1.70
Unemployment rate (%)	4.6	6.6	5.9	4.7	11.1	9.1
Youth neither in employment, education nor training, NEET rate (%)	7.0	10.7	11.5	6.2	12.7	12.6
Income inequality: Gini coefficient Gap between richest and poorest 10%	0.265 5.5	0.288 6.9	0.313 9.2	0.267 5.9	0.291 7.4	0.313 9.5
Relative poverty (%)	7.2	9.2	11.2	8.1	9.4	11.3
Share of people reporting not enough money to buy food (%)	3.3	9.5	11.2	4.8	11.5	13.2
Public social spending (% GDP)	26.5	22.5	19.6	28.1	25.1	21.9
Suicide rates, per 100 000 population	14.5	12.5	12.5	14.0	12.2	12.4
Health expenditure per capita (latest year USD PPPs)	4 300	3 100	3 100	4 500	3 200	3 300
Confidence in national government (%)	55	50	49	41	41	43
Confidence in financial institutions (%)	73	65	63	49	43	46

Unweighted average of the 21 EU and 34 OECD countries.

from OECD Employment database
from OECD Income Distribution Database
from OECD Social Expenditure Database (SOCX)
from OECD Health Data

#### See also:

- How does your country compare: data visualization
- Executive summary: in your <a href="Ianguage">Ianguage</a>

